

Publication 596

Cat. No. 15173A

Earned Income Credit (EIC)

For use in preparing 2005 Returns

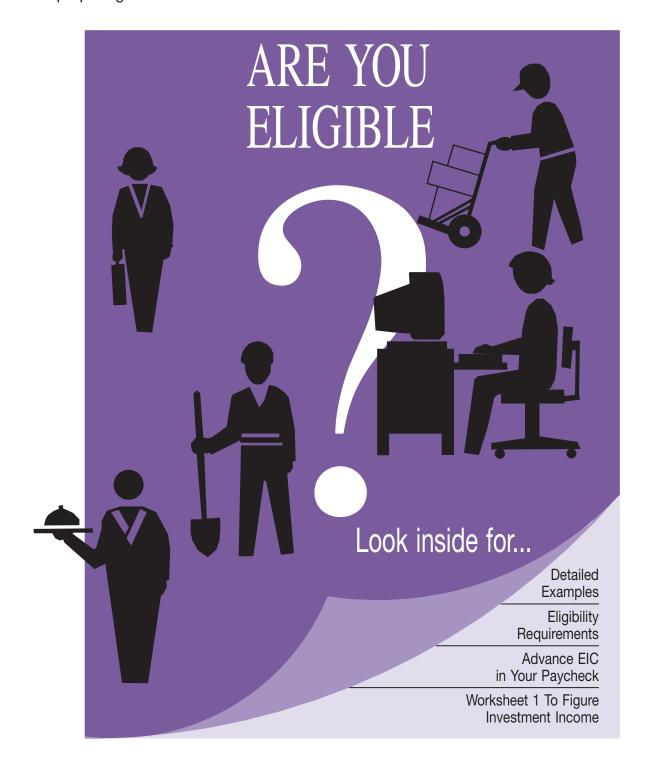


TABLE OF CONTENTS

Introduction-Begin Here	1
Table 1. Earned Income Credit in a Nutshell	
Do I need this publication?	
What's new	
Reminders	
Chapter 1. Rules for Everyone	6
 Your adjusted gross income cannot be more than the limit 	
You must have a valid social security number	
Your filing status cannot be "Married filing separately"	
 You must be a U.S. citizen or resident alien all year You cannot file Form 2555 or Form 2555-EZ 	
Your investment income must be \$2,700 or less	
• You must have earned income	
Chapter 2. Rules If You Have a Qualifying Child	13
Your child must meet the relationship, age, and residency tests	
Your qualifying child cannot be used by more than one person to claim the EIC	
You cannot be a qualifying child of another person	
Chapter 3. Rules If You Do Not Have a Qualifying Child	21
You must be at least age 25 but under age 65	
You cannot be the dependent of another person	
You cannot be a qualifying child of another person	
 You must have lived in the United States more than half of the year 	
Chapter 4. Figuring and Claiming the EIC	23
Earned income and limit	
IRS will figure the EIC for you	
How to figure the EIC yourself	
Chapter 5. Disallowance of the EIC	28
Special procedures to follow if the IRS has previously denied your EIC	
Chapter 6. Advance Payment of EIC in 2006	30
How to get EIC in your paycheck now	
Chapter 7. Detailed Examples	33
Four examples with sample filled-in schedule and worksheets	
Appendix	44
2005 Earned Income Credit Table	
How To Get Tax Help	
Index FIC Fligibility Checklist	

Introduction-Begin Here

What is the EIC?

The earned income credit (EIC) is a tax credit for certain people who work and have earned income under \$37,263. A tax credit usually means more money in your pocket. It reduces the amount of tax you owe. The EIC may also give you a refund.

Can I Claim the EIC?

To claim the EIC, you must meet certain rules. These rules are summarized in Table 1.

Table 1. Earned Income Credit in a Nutshell

First, you murules in this	ust meet all the column.					must meet the rule in this
Chapter 1. Rules for Everyone		Chapter 2. Rules If You Have a Qualifying Child	Chapter 3. Rules If You Do Not Have a Qualifying Child	Chapter 4. Figuring and Claiming the EIC		
adjusted gross income (AGI) must be less than: •\$35,263 (\$37,263 for married filing jointly) if you have more than one qualifying child, •\$31,030 (\$33,030 for married filing jointly) if you have one qualifying child, or •\$11,750 (\$13,750 for married filing jointly) if you do not have a qualifying child. (See page 6.)	2. You must have a valid social security number. (See page 6.) 3. Your filing status cannot be "Married filing separately." (See page 7.) 4. You must be a U.S. citizen or resident alien all year. (See page 7.) 5. You cannot file Form 2555 or Form 2555-EZ (relating to foreign earned income). (See page 8.) 6. Your investment income must be \$2,700 or less. (See page 8.) 7. You must have earned income. (See page 10.)	8. Your child must meet the relationship, age, and residency tests. (See page 13.) 9. Your qualifying child cannot be used by more than one person to claim the EIC. (See page 16.) 10. You cannot be a qualifying child of another person. (See page 20.)	11. You must be at least age 25 but under age 65. (See page 21.) 12. You cannot be the dependent of another person. (See page 21.) 13. You cannot be a qualifying child of another person. (See page 22.) 14. You must have lived in the United States more than half of the year. (See page 22.)	earned income must be less than: •\$35,263 (\$37,263 for married filing jointly) if you have more than one qualifying child, •\$31,030 (\$33,030 for married filing jointly) if you have one qualifying child, or •\$11,750 (\$13,750 for married filing jointly) if you do not have a qualifying child. (See page 23.)		

Do I Need This Publication?

Certain people who file Form 1040 must use Worksheet 1 in this publication, instead of *Step 2* in their Form 1040 instructions, when they are checking whether they can take the EIC. You are one of those people if any of the following statements are true for 2005.

- You are filing Schedule E (Form 1040).
- You are reporting income or a loss from the rental of personal property not used in a trade or business.
- You are reporting income on Form 1040, line 21, from Form 8814 (relating to election to report child's interest and dividends).
- You are reporting an amount on Form 1040, line 13, that includes an amount from Form 4797.

If none of the statements above apply to you, your tax form instructions have all the information you need to find out if you can claim the EIC and to figure the amount of your EIC. You do not need this publication. But you can read it to find out whether you can take the EIC and to learn more about the EIC.

How Do I Figure the Amount of EIC?

If you can claim the EIC, you can either have the IRS figure the amount of your credit, or you can figure it yourself. To figure it yourself, you can complete a worksheet in the instructions for the form you file. To find out how to have the IRS figure it for you, see chapter 4.

How Can I Quickly Locate Specific Information?

You can use the index to look up specific information. In most cases, index entries will point you to headings, tables, or a worksheet.

Is There Help Online?

Yes. You can use the EITC Assistant at www.irs.gov/eitc to find out if you are eligible for the credit. The EITC Assistant is available in English and Spanish.

How Can I Get EIC in My Paycheck in 2006?

You may prefer to get some of next year's EIC throughout the year, rather than wait and get EIC after you file your tax return. Chapter 6 explains advance payment of EIC and tells how, if you have a qualifying child, you may be able to get some of the EIC in your paycheck in 2006.

What's New

Earned income amount is more. The maximum amount of income you can earn and still get the credit has increased. You may be able to take the credit if:

- You have more than one qualifying child and you earned less than \$35,263 (\$37,263 if married filing jointly),
- You have one qualifying child and you earned less than \$31,030 (\$33,030 if married filing jointly), or
- You do not have a qualifying child and you earned less than \$11,750 (\$13,750 if married filing jointly).

Your adjusted gross income also must be less than the amount in the above list that applies to you. For details, see *Rules 1* and *15*.

Investment income amount is more. The maximum amount of investment income you can have and still get the credit has increased to \$2,700. See *Rule 6*.

Hurricane Katrina victims. If you lived in the Hurricane Katrina core disaster area on August 25, 2005, and your earned income for 2005 is less than your earned income for 2004, you can choose to figure your 2005 EIC using your 2004 earned income. This also applies if you lived in the Hurricane Katrina disaster area, but outside the core disaster area, and you were displaced from your main home because of the hurricane. For more information, see Publication 4492.

Qualifying child. There are some changes to the definition of qualifying child. A qualifying child can include your eligible foster child, your brother, or your sister, whether or not you care for them as you would your own child. See *Rule 8*.

If you and someone else have the same qualifying child, only one of you can use that child to claim the following tax benefits: the child's exemption, the child tax credit, head of household filing status, the credit for child and dependent care expenses, and the EIC. The other person cannot take any of these five tax benefits unless he or she has a different qualifying child. For details, see *Rule 9*.

Form 8836. If you received Form 8836, Qualifying Children Residency Statement, you have been selected to participate in the EIC certification pilot program. File the form with the IRS, following the form instructions, to show that your child met the residency test described in *Rule 8*. If you did not receive the form, you do not need to get it or file it. You have to file Form 8836 only if it was mailed to you.

Reminders

Increased EIC on certain joint returns. A married person filing a joint return may get more EIC than someone with the same income but a different filing status. As a result, the EIC table has different columns for married persons filing jointly than for everyone else. When you look up your EIC in the EIC Table, be sure to use the correct column for your filing status and the number of children you have.

Earned income credit has no effect on certain welfare benefits. Any refund you receive because of the EIC and any advance EIC payments you receive will not be considered income when determining whether you are eligible for the following benefit programs, or how much you can receive from these programs. However, if the amounts you receive are not spent within a certain period of time, they may count as an asset (or resource) and affect your eligibility.

- Medicaid and supplemental security income (SSI).
- · Food stamps.
- · Low-income housing.

Temporary assistance for needy families (TANF) benefits may be affected. Please check with your state.

Disallowed EIC. If you claim the EIC and it is later disallowed, you may have to complete an additional form if you want to claim the credit in a later year. See chapter 5 for more information.

EIC questioned by IRS. The IRS may ask you to provide documents to prove you are entitled to claim the EIC. We will tell you what documents to send us. These may include: birth certificates, school records, medical records, etc. We will also send you a letter with the name, address, and telephone number of the IRS employee assigned to your case. The process of establishing your eligibility will delay your refund.

Reporting advance payments of EIC received in 2005. If you received advance payments of EIC in 2005, you must file Form 1040 or Form 1040A to report the payments. Your Form W-2, box 9, (as shown in Figure 1) will show the amount you received. Report the amount on line 61 (Form 1040) or line 37 (Form 1040A).

Advance EIC payment a Control number Visit the IRS website OMB No. 1545-0008 at www.irs.gov/efile b Employer identification number (EIN) c Employer's name, address, and ZIP code d Employee's social security number 10 Dependent care benefits e Employee's first name and initial 12b 12d f Employee's address and ZIP code 17 State income tax 16 State wages, tips, etc. Wage and Tax Department of the Treasury-Internal Revenue Service Form W-2 Wage and Statement 2005 Copy B—To Be Filed With Employee's FEDERAL Tax Return.
This information is being furnished to the Internal Revenue Service.

Figure 1. Reporting Advance EIC

Spanish version of Publication 596. You can order Publicación 596SP, Crédito por Ingreso del Trabajo, from the IRS. It is a Spanish translation of Publication 596. See *How To Get Tax Help* in the *Appendix* to find out how to order this and other IRS forms and publications.

Photographs of missing children. The Internal Revenue Service is a proud partner with the National Center for Missing and Exploited Children. Photographs of missing children selected by the Center may appear in this publication on pages that would otherwise be blank. You can help bring these children home by looking at the photographs and calling 1-800-THE-LOST (1-800-843-5678) if you recognize a child.

Comments and suggestions. We welcome your comments about this publication and your suggestions for future editions.

You can write to us at the following address: Internal Revenue Service Individual Forms and Publications Branch SE:W:CAR:MP:T:I 1111 Constitution Ave. NW, IR-6406 Washington, DC 20224

We respond to many letters by telephone. Therefore, it would be helpful if you would include your daytime phone number, including the area code, in your correspondence.

You can email us at *taxforms@irs.gov. (The asterisk must be included in the address.) Please put "Publications Comment" on the subject line. Although we cannot respond individually to each email, we do appreciate your feedback and will consider your comments as we revise our tax products.

Tax questions. If you have a tax question, visit *www.irs.gov* or call 1-800-829-1040. We cannot answer tax questions at either of the addresses listed above.

Ordering forms and publications. Visit *www.irs.gov/formspubs* to download forms and publications, call 1-800-829-3676, or write to the National Distribution Center at the address shown under *How To Get Tax Help* in the back of this publication.

Chapter 1. Rules for Everyone



This chapter discusses Rules 1 through 7. You must meet all seven rules to qualify for the earned income credit. If you do not meet all seven rules, you cannot get the credit and you do not need to read the rest of the publication.

If you meet all seven rules in this chapter, then read either chapter 2 or chapter 3 (whichever applies) for more rules you must meet.

Rule 1. AGI limits

Example:

AGI exceeds limit

Rule 1 Your Adjusted Gross Income (AGI) Must Be Less Than:

- \$35,263 (\$37,263 for married filing jointly) if you have more than one qualifying child,
- \$31,030 (\$33,030 for married filing jointly) if you have one qualifying child, or
- \$11,750 (\$13,750 for married filing jointly) if you do not have a qualifying child.

Adjusted gross income (AGI). AGI is the amount on line 4 of Form 1040EZ, line 22 of Form 1040A, or line 38 of Form 1040.

If your AGI is equal to or more than the applicable limit listed above, you cannot claim the EIC. You do not need to read the rest of this publication.

Example. Your AGI is \$32,500, you are single, and you have one qualifying child. You cannot claim the EIC because your AGI is not less than \$31,030. However, if your filing status was married filing jointly, you might be able to claim the EIC because your AGI is less than \$33,030.

Community property. If you are married, but qualify to file as head of household under special rules for married taxpayers living apart (see *Rule 3*), and live in a state that has community property laws, your AGI includes that portion of both your and your spouse's wages that you are required to include in gross income. This is different from the community property rules that apply under *Rule 7*.

Rule 2.
Social security number

(SSN)

Rule 2 You Must Have a Valid Social Security Number (SSN)

Valid SSN. To claim the EIC, you (and your spouse, if filing a joint return) must have a valid SSN issued by the Social Security Administration (SSA). Any qualifying child listed on Schedule EIC also must have a valid SSN. (See *Rule 8* if you have a qualifying child.) If your social security card (or your spouse's, if filing a joint return) says "Not valid for employment" and your SSN was issued so that you (or your spouse) could get a federally funded benefit, you cannot get the EIC. An example of a federally funded benefit is Medicaid. If you have a card with the legend "Not valid for employment" and your immigration status has changed so that you are now a U.S. citizen or permanent resident, ask the SSA for a new social security card without the legend. If you get the new card after you have already filed your return, you can file an amended return on Form 1040X, Amended U. S. Individual Income Tax Return, to claim the EIC.

U.S. citizen. If you were a U.S. citizen when you received your SSN, you have a valid SSN.

Valid for work only with INS authorization or DHS authorization. If your social security card reads "Valid for work only with INS authorization" or "Valid for work only with DHS authorization," you have a valid SSN.

SSN missing or incorrect. If an SSN for you or your spouse is missing from your tax return or is incorrect, you may not get the EIC.

Other taxpayer identification number. You cannot get the EIC if, instead of an SSN, you (or your spouse, if filing a joint return) have an individual taxpayer identification number (ITIN). ITINs are issued by the Internal Revenue Service to noncitizens who cannot get an SSN.

No SSN. If you do not have a valid SSN, put "No" next to line 66a (Form 1040), line 41a (Form 1040A), or line 8a (Form 1040EZ). You cannot claim the EIC.

Getting an SSN. If you (or your spouse, if filing a joint return) do not have an SSN, you can apply for one by filing Form SS-5 with the Social Security Administration.

Filing deadline approaching and still no SSN. If the filing deadline is approaching and you still do not have an SSN, you have two choices.

- Request an automatic 6-month extension of time to file your return. You can get this
 extension by filing Form 4868, Application for Automatic Extension of Time to File
 U.S. Individual Income Tax Return. For more information, see the instructions for
 Form 4868.
- File the return on time without claiming the EIC. After receiving the SSN, file an amended return, Form 1040X, claiming the EIC. Attach a filled-in Schedule EIC, Earned Income Credit, if you have a qualifying child.

Rule 3.
Married person's filing status

Rule 3 Your Filing Status Cannot Be "Married Filing Separately"

If you are married, you usually must file a joint return to claim the EIC. Your filing status cannot be "Married filing separately."

Spouse did not live with you. If you are married and your spouse did not live in your home at any time during the last 6 months of the year, you may be able to file as head of household, instead of married filing separately. In that case, you may be able to claim the EIC. For detailed information about filing as head of household, see Publication 501, Exemptions, Standard Deduction, and Filing Information.

Rule 4. Nonresident alien

Rule 4 You Must Be a U.S. Citizen or Resident Alien All Year

You cannot claim the earned income credit if you are a nonresident alien for any part of the year, unless:

- You are married to a U.S. citizen or a resident alien, and
- You choose to be treated as a resident for all of 2005 by filing a joint return. If you need more information on making this choice, get Publication 519, U.S. Tax Guide for Aliens.

Note. If you make the choice in (2) above, you and your spouse are taxed on your worldwide income. You cannot claim any tax treaty benefits as a resident of a foreign country during a tax year in which the choice is in effect.

Rule 5. Foreign earned income

Rule 5 You Cannot File Form 2555 or Form 2555-EZ

You cannot claim the earned income credit if you file Form 2555, Foreign Earned Income, or Form 2555-EZ, Foreign Earned Income Exclusion. You file these forms to exclude income earned in foreign countries from your gross income, or to deduct or exclude a foreign housing amount. U.S. possessions are not foreign countries. See Publication 54, Tax Guide for U.S. Citizens and Resident Aliens Abroad, for more detailed information.

Rule 6. Investment income

Rule 6 Your Investment Income Must Be \$2,700 or Less

You cannot claim the earned income credit unless your investment income is \$2,700 or less. If your investment income is more than \$2,700, you cannot claim the credit.

Form 1040EZ. If you file Form 1040EZ, your investment income is the total of the amount on line 2 and the amount of any tax-exempt interest you wrote to the right of the words "Form 1040EZ" on line 2.

Form 1040A. If you file Form 1040A, your investment income is the total of the amounts on lines 8a (taxable interest), 8b (tax-exempt interest), 9a (ordinary dividends), and 10 (capital gain distributions) on that form.

Form 1040. If you file Form 1040, use Worksheet 1, on the next page, to figure your investment income.

Worksheet 1: Investment Income If You Are Filing Form 1040



Form	
10/0	
1040	

Interes	st and Dividends		
1.	Enter any amount from Form 1040, line 8a.	1.	
2.	Enter any amount from Form 1040, line 8b, plus any amount		
	on Form 8814, line 1b.	2.	
3.	Enter any amount from Form 1040, line 9a.	3.	
4.	Enter the amount from Form 1040, line 21, that is from Form		
	8814 if you are filing that form to report your child's interest		
	and dividend income on your return. (See instructions below		
	for line 4 if your child received an Alaska Permanent Fund		
	dividend.)	4.	
Capita	ıl Gain Net Income		
5.	Enter the amount from Form 1040, line 13. If the amount on		
υ.	that line is a loss, enter -0		
6.	Enter any gain from Form 4797, Sales of Business Property,		
	line 7. If the amount on that line is a loss, enter -0 (But, if		
	you completed lines 8 and 9 of Form 4797, enter the amount		
	from line 9 instead.)		
7.	Subtract line 6 of this worksheet from line 5 of this worksheet.		
	(If the result is less than zero, enter -0)	7.	
Poval	ties and Rental Income from Personal Property		
8.	Enter any royalty income from Schedule E, line 4, plus any		
0.	income from the rental of personal property shown on Form		
	1040, line 21.		
9.	Enter any expenses from Schedule E, line 21, related to royalty		
٦.	income, plus any expenses from the rental of personal property		
	deducted on Form 1040, line 36.		
10.	Subtract the amount on line 9 of this worksheet from the		
10.	amount on line 8. (If the result is less than zero, enter -0)	10.	
Dessi			
11.	Enter the total of any net income from passive activities		
11.	(included on Schedule E, lines 26, 29a (col. (g)), 34a (col. (d)),		
	and 40). (See instructions below for lines 11 and 12.)		
12.	Enter the total of any losses from passive activities (included		
12.	on Schedule E, lines 26, 29b (col. (f)), 34b (col. (c)), and 40).		
	(See instructions below for lines 11 and 12.) 12.		
13.	Combine the amounts on lines 11 and 12 of this worksheet. (If		
	the result is less than zero, enter -0)	13.	
14.	Add the amounts on lines 1, 2, 3, 4, 7, 10, and 13. Enter the	10.	
	total. This is your Investment Income.	14.	
15.	Is the amount on line 14 more than \$2,700?		
	☐ Yes. You cannot take the credit.		
	No. Go to Question 5 in Step 2 of your Form 1040 instructions to fir	nd	
	out if you can take the credit (unless you are using this publication to find		
	if you can take the credit; in that case, go to Rule 7, next).		

Instructions for line 4 if your child received Alaska Permanent Fund dividends. To figure the amount to enter on line 4, start with the amount on line 6 of Form 8814. Multiply that amount by a percentage that is equal to any Alaska Permanent Fund dividends divided by the total amount of interest and dividend income on lines 1a and 2 of Form 8814. Subtract the result from the amount on line 6 of Form 8814.

Example. Your 10-year-old child has taxable interest income of \$1,500 and an Alaska Permanent Fund dividend of \$1,100. You choose to report this income on your return. You enter \$1,500 on line 1a of Form 8814, \$1,100 on line 2, and \$2,600 on line 4. You enter \$1,000 on line 6 of Form 8814 and line 21 of Form 1040. You figure the amount to enter on line 4 of this worksheet as follows: $$1,000 - ($1,000 \times ($1,100 \div $2,600)) = $577.$

Instructions for lines 11 and 12. In figuring the amount to enter on lines 11 and 12, do not take into account any royalty income (or loss) included on line 26 of Schedule E or any amount included in your earned income. To find out if the income on line 26 or line 40 of Schedule E is from a passive activity, see the Schedule E instructions. If any of the rental real estate income (or loss) included on Schedule E, line 26, is not from a passive activity, print "NPA" and the amount of that income (or loss) on the dotted line next to line 26.

Rule 7. Earned income

Rule 7 You Must Have Earned Income

This credit is called the "earned income" credit because, to qualify, you must work and have earned income. If you are married and file a joint return, you meet this rule if at least one spouse works and has earned income. If you are an employee, earned income includes all the taxable income you get from your employer.

Rule 15 has information that will help you figure the amount of your earned income. If you are self-employed or a statutory employee, you will figure your earned income on EIC Worksheet B in the Form 1040 instructions.

Earned Income

Earned income includes all of the following types of income.

- Wages, salaries, tips, and other taxable employee pay. Employee pay is earned income only if it is taxable. Nontaxable employee pay, such as certain dependent care benefits and adoption benefits, is not earned income. But there is an exception for nontaxable combat pay, which you can choose to include in earned income, as explained below.
- 2. Net earnings from self-employment.
- 3. Gross income received as a statutory employee.

Wages, salaries, and tips. Wages, salaries, and tips you receive for working are reported to you on Form W-2, box 1. You should report these on line 1 (Form 1040EZ) or line 7 (Forms 1040A and 1040).

Nontaxable combat pay election. You can elect to have your nontaxable combat pay included in earned income for the earned income credit. The amount of your nontaxable combat pay should be shown on your Form W-2, in box 12, with code Q. Electing to include nontaxable combat pay in earned income may increase or decrease your EIC. For details, see *Nontaxable combat pay* in chapter 4.

Net earnings from self-employment. You may have net earnings from self-employment if:

- You own your business, or
- You are a minister or member of a religious order.

Minister's housing. The rental value of a home or a housing allowance provided to a minister as part of the minister's pay generally is not subject to income tax but is included in net earnings from self-employment. For that reason, it is included in earned income for the EIC (except in certain cases described in *Approved Form 4361 or Form 4029*, below). See *Example 4* in chapter 7.

Statutory employee. You are a statutory employee if you receive a Form W-2 on which the "Statutory employee" box (box 13) is checked. You report your income and expenses as a statutory employee on Schedule C or C-EZ (Form 1040).

Strike benefits. Strike benefits paid by a union to its members are earned income.

Approved Form 4361 or Form 4029

This section is for persons who have an approved:

 Form 4361, Application for Exemption From Self-Employment Tax for Use by Ministers, Members of Religious Orders and Christian Science Practitioners, or Form 4029, Application for Exemption From Social Security and Medicare Taxes and Waiver of Benefits.

Each approved form exempts certain income from social security taxes. Each form is discussed in this section in terms of what is or is not earned income for purposes of the EIC.

Form 4361. Even if you have an approved Form 4361, amounts you received for performing ministerial duties as an employee count as earned income. This includes wages, salaries, tips, and other taxable employee compensation. Amounts you received for performing ministerial duties, but not as an employee, do not count as earned income. Examples include fees for performing marriages and honoraria for delivering speeches.

Form 4029. Even if you have an approved Form 4029, all wages, salaries, tips, and other taxable employee compensation count as earned income. However, amounts you received as a self-employed individual do not count as earned income. Also, in figuring earned income, do not subtract losses on Schedule C, C-EZ, or F from wages on line 7 of Form 1040.

Disability Benefits

If you retired on disability, benefits you receive under your employer's disability retirement plan are considered earned income until you reach minimum retirement age. Minimum retirement age generally is the earliest age at which you could have received a pension or annuity if you were not disabled. You must report your taxable disability payments on line 7 of either Form 1040 or Form 1040A until you reach minimum retirement age.

Beginning on the day after you reach minimum retirement age, payments you receive are taxable as a pension and are not considered earned income. Report taxable pension payments on Form 1040, lines 16a and 16b, or Form 1040A, lines 12a and 12b.

Disability insurance payments. Payments you received from a disability insurance policy that you paid the premiums for are not earned income. It does not matter whether you have reached minimum retirement age. If this policy is through your employer, the amount may be shown in box 12 of your Form W-2 with code "J."

Income That Is Not Earned Income

Examples of items that are **not** earned income include interest and dividends, pensions and annuities, social security and railroad retirement benefits (including disability benefits), alimony and child support, welfare benefits, workers' compensation benefits, unemployment compensation (insurance), nontaxable foster care payments, and veterans' benefits, including VA rehabilitation payments. Do **not** include any of these items in your earned income.

Earnings while an inmate. Amounts received for work performed while an inmate in a penal institution are not earned income when figuring the earned income credit. This includes amounts for work performed while in a work release program or while in a halfway house.

Workfare payments. Nontaxable workfare payments are not earned income for the EIC. These are cash payments certain people receive from a state or local agency that administers public assistance programs funded under the federal Temporary Assistance for Needy Families (TANF) program in return for certain work activities such as (1) work experience activities (including remodeling or repairing public housing) if sufficient private sector employment is not available, or (2) community service program activities.

Community property. If you are married, but qualify to file as head of household under special rules for married taxpayers living apart (see *Rule 3*), and live in a state that has community property laws, your earned income for the EIC does not include any amount earned by your spouse that is treated as belonging to you under those laws. That amount

is not earned income for the EIC, even though you must include it in your gross income on your income tax return. Your earned income includes the entire amount you earned, even if part of it is treated as belonging to your spouse under your state's community property laws.

Nontaxable military pay. Nontaxable pay for members of the Armed Forces is not considered earned income for the EIC. Examples of nontaxable military pay are combat pay, the Basic Allowance for Housing (BAH), and the Basic Allowance for Subsistence (BAS). See Publication 3, Armed Forces' Tax Guide, for more information.



Combat pay. You can elect to have your nontaxable combat pay considered earned income for the EIC. See Nontaxable combat pay election, earlier.

Chapter 2. Rules If You Have a Qualifying Child



If you have met all the rules in chapter 1, use this chapter to see if you have a qualifying child. This chapter discusses Rules 8 through 10. You must meet all three of those rules, in addition to the rules in chapters 1 and 4, to qualify for the earned income credit with a qualifying child.

You must file Form 1040 or Form 1040A to claim the EIC with a qualifying child. (You cannot file Form 1040EZ.) You also must complete Schedule EIC and attach it to your return. If you meet all the rules in chapter 1 and this chapter, read chapter 4 to find out what to do next.

No qualifying child. If you do not meet *Rule 8*, you do not have a qualifying child. Read chapter 3 to find out if you can get the earned income credit without a qualifying child.

Rule 8.
Qualifying child

Rule 8 Your Child Must Meet the Relationship, Age, and Residency Tests

Your child is a qualifying child if your child meets three tests. The three tests are:

- Relationship,
- 2. Age, and
- 3. Residency.

The three tests are illustrated in Figure 2 on page 14. The paragraphs that follow contain more information about each test.



Relationship Test

To be your qualifying child, a child must be your:

- Son, daughter, stepchild, eligible foster child, or a descendant of any of them (for example, your grandchild), or
- Brother, sister, half brother, half sister, stepbrother, stepsister, or a descendant of any of them (for example, your niece or nephew).

The following definitions clarify the relationship test.

Adopted child. An adopted child is always treated as your own child. The term "adopted child" includes a child who was lawfully placed with you for legal adoption.

Eligible foster child. For the EIC, a person is your eligible foster child if the child is placed with you by an authorized placement agency or by judgment, decree, or other order of any court of competent jurisdiction. (An authorized placement agency includes a state or local government agency. It also includes a tax-exempt organization licensed by a state. In addition, it includes an Indian tribal government or an organization authorized by an Indian tribal government to place Indian children.)

Example: Eligible foster child **Example.** Debbie, who is 12 years old, was placed in your care 2 years ago by an authorized agency responsible for placing children in foster homes. Debbie is your eligible foster child.



Figure 2. Tests for Qualifying Child

Relationship

A qualifying child is a child who is your . . .

Son, daughter, stepchild, eligible foster child (see definition on page 13), or a descendant of any of them (for example, your grandchild)



Brother, sister, half brother, half sister, stepbrother, stepsister, or a descendant of any of them (for example, your niece or nephew)

۸۵٥





was at the end of 2005 . . .

Under age 19

OR

Under age 24 and a student

OR

Permanently and totally disabled at any time during the year, regardless of age

Residency







Lived with you in the United States for more than half of 2005.

Married child. If your child was married at the end of the year, he or she does not meet the relationship test unless either of these two situations applies to you:

- 1. You can claim the child's exemption, or
- The reason you cannot claim the child's exemption is that you gave that right to your child's other parent under the Special rule for divorced or separated parents, described later.



Age Test

Your child must be:

- 1. Under age 19 at the end of 2005,
- 2. A full-time student under age 24 at the end of 2005, or
- 3. Permanently and totally disabled at any time during 2005, regardless of age.

The following example and definitions clarify the age test.

Example. Your son turned 19 on December 10. Unless he was disabled or a full-time student, he is not a qualifying child because, at the end of the year, he was not **under** age 19.

Example: Child not under age 19

Full-time student. A full-time student is a student who is enrolled for the number of hours or courses the school considers to be full-time attendance.

Student defined. To qualify as a student, your child must be, during some part of each of any 5 calendar months during the calendar year:

- A full-time student at a school that has a regular teaching staff, course of study, and regular student body at the school, or
- 2. A student taking a full-time, on-farm training course given by a school described in (1), or a state, county, or local government.

The 5 calendar months need not be consecutive.

Hurricane Katrina. If your child enrolled in school before August 25, 2005, the child is treated as a student for any month of the enrollment period he or she was unable to attend classes because of Hurricane Katrina.

School defined. A school can be an elementary school, junior or senior high school, college, university, or technical, trade, or mechanical school. However, on-the-job training courses, correspondence schools, and Internet schools do not count as schools for the EIC.

Vocational high school students. Students who work in co-op jobs in private industry as a part of a school's regular course of classroom and practical training are considered full-time students.

Permanently and totally disabled. Your child is permanently and totally disabled if both of the following apply.

- 1. He or she cannot engage in any substantial gainful activity because of a physical or mental condition.
- 2. A doctor determines the condition has lasted or can be expected to last continuously for at least a year or can lead to death.

Residency



Residency Test

Your child must have lived with you in the United States for more than half of 2005. The following definitions clarify the residency test.

United States. This means the 50 states and the District of Columbia. It does not include Puerto Rico or U.S. possessions such as Guam.

Homeless shelter. Your home can be any location where you regularly live. You do not need a traditional home. For example, if your child lived with you for more than half the year in one or more homeless shelters, your child meets the residency test.

Military personnel stationed outside the United States. U.S. military personnel stationed outside the United States on extended active duty are considered to live in the United States during that duty period for purposes of the EIC.

Extended active duty. Extended active duty means you are called or ordered to duty for an indefinite period or for a period of more than 90 days. Once you begin serving your extended active duty, you are still considered to have been on extended active duty even if you do not serve more than 90 days.

Birth or death of child. A child who was born or died in 2005 is treated as having lived with you for all of 2005 if your home was the child's home the entire time he or she was alive in 2005.

Temporary absences. Count time that you or your child is away from home on a temporary absence due to a special circumstance as time lived with you. Examples of a special circumstance include:

- Illness,
- School attendance,
- Detention in a juvenile facility,
- · Business,
- · Vacation, and
- Military service.

Kidnapped child. A kidnapped child is treated as living with you for more than half of the year if the child lived with you for more than half the part of the year before the date of the kidnapping. The child must be presumed by law enforcement authorities to have been kidnapped by someone who is not a member of your family or the child's family. This treatment applies for all years until the child is returned. However, the last year this treatment can apply is the earlier of:

- The year there is a determination that the child is dead, or
- 2. The year the child would have reached age 18.

If your qualifying child has been kidnapped and meets these requirements, enter "KC," instead of a number, on line 6 of Schedule EIC.



Social security number. Your qualifying child must have a valid social security number (SSN), unless the child was born and died in 2005. You cannot claim CAUTION the EIC on the basis of a qualifying child if:

- Your qualifying child's SSN is missing from your tax return or is incorrect,
- Your qualifying child's social security card says "Not valid for employment" and was issued for use in getting a federally funded benefit, or
- Instead of an SSN, your qualifying child has:
 - An individual taxpayer identification number (ITIN), which is issued to a noncitizen who cannot get an SSN, or
 - An adoption taxpayer identification number (ATIN), issued to adopting parents who cannot get an SSN for the child being adopted until the adoption is final.

If you have two qualifying children and only one has a valid SSN, you can claim the EIC only on the basis of that child. For more information about SSNs. see Rule 2.

Rule 9. Qualifying child of more than one person

Rule 9 Your Qualifying Child Cannot Be Used By More Than One Person To Claim the EIC

Sometimes a child meets the rules to be a qualifying child of more than one person. However, only one person can treat that child as a qualifying child and claim the EIC using that child. The paragraphs that follow will help you decide who, if anyone, can claim the EIC when more than one person has the same qualifying child.

You can choose which person will claim the EIC. If you and someone else have the same qualifying child, you and the other person(s) can decide which of you, if otherwise eligible, will take all of the following tax benefits based on the qualifying child.

- The child's exemption.
- · The child tax credit.
- · Head of household filing status.
- The credit for child and dependent care expenses.
- The EIC.

The other person cannot take any of these five tax benefits unless he or she has a different qualifying child.

If you and the other person(s) cannot agree and more than one person claims the EIC or the other tax benefits just listed using the same child, the tie-breaker rule (explained in Table 2) applies. However, the tie-breaker rule does not apply if the other person is your spouse and you file a joint return.

Table 2. When More Than One Person Claims EIC Using Same Child (Tie-Breaker Rule)

Caution: If à child is treated as the qualifying child of the noncustodial parent under the rules for divorced or separated parents, described later, see *Applying Rule 9 to divorced or separated parents*, later.

IF more than one person claims the same child as a qualifying child and	THEN
Only one of the persons is the child's parent	Only the parent can treat the child as a qualifying child.
Two of the persons are parents of the child, and they do not file a joint return together	Only the parent with whom the child lived the longest during the year can treat the child as a qualifying child.
Two of the persons are parents of the child, the child lived with each parent the same amount of time during the year, and the parents do not file a joint return together	Only the parent with the highest adjusted gross income (AGI) can treat the child as a qualifying child.
None of the persons are the child's parent	Only the person with the highest AGI can treat the child as a qualifying child.

If another person claims the EIC using this child. If your EIC is denied because your qualifying child is treated under this rule as the qualifying child of another person for 2005, you may be able to take the EIC using a different qualifying child, but you cannot take the EIC using the rules in chapter 3 for people who do not have a qualifying child.

If the other person cannot claim the EIC. If you and someone else have the same qualifying child but the other person cannot claim the EIC because he or she is not eligible or his or her earned income or AGI is too high, you may be able to treat the child as a qualifying child. See *Example 5*. But also see *You can choose which person will claim the EIC*, earlier.

Examples. The following examples may help you in determining whether you can claim the EIC when you and someone else have the same qualifying child.

Example 1. You and your 2-year-old son lived with your mother all year. You are 25 years old. Your only income was \$9,000 from a part-time job. Your mother's only income was \$20,000 from her job. Your son is a qualifying child of both you and your mother because he meets the relationship, age, and residency tests for both you and your mother. However, only one of you can treat him as a qualifying child to claim the EIC (and, if that person qualifies, the other tax benefits listed on page 16). You agree to let your mother claim him. This means, if you do not claim your son as a qualifying child for the EIC or any of the other tax benefits listed on page 16, your mother can treat your son as a qualifying child to claim the EIC (and any other tax benefit listed on page 16 for which she qualifies).

Example 2. The facts are the same as in *Example 1* except that you and your mother both claim your son as a qualifying child. In this case, you as the child's parent will be the only one allowed to claim your son as a qualifying child for the EIC and the other tax

Examples: Child lived with parent and grandparent benefits listed on page 16. The IRS will disallow your mother's claim to the EIC and any other tax benefits listed on page 16 unless she has another qualifying child.

Example 3. The facts are the same as in *Example 1* except that you also have two other young children who are qualifying children of both you and your mother. Only one of you can claim each child as a qualifying child. However, you and your mother can split the three qualifying children between you. For example, you can use one child and your mother can use the other two.

Example 4. The facts are the same as in *Example 1* except that you are only 18 years old. This means you are a qualifying child of your mother. Because of *Rule 10*, discussed next, you cannot claim the EIC. Only your mother may be able to treat your son as a qualifying child to claim the EIC. If your mother meets all the other requirements for claiming the EIC, she can treat both you and your son as qualifying children for the EIC.

Example 5. The facts are the same as in *Example 1* except that your mother earned \$50,000 from her job. Because your mother's earned income is too high for her to claim the EIC, only you can claim the EIC using your son.

Example 6. You, your husband, and your 10-year-old son lived together until August 1, 2005, when your husband moved out of the household. In August and September, your son lived with you. For the rest of the year, your son lived with your husband. Your son is a qualifying child of both you and your husband because your son lived with each of you for more than half the year and because he met the relationship and age tests for both of you. You and your husband are not divorced, legally separated, or separated under a written separation agreement, so the special rule for divorced or separated parents does not apply.

You and your husband will file separate returns. Your husband agrees to let you treat your son as a qualifying child. This means, if your husband does not claim your son as a qualifying child for any of the tax benefits listed on page 16, you can claim him as a qualifying child for any tax benefit listed on page 16 for which you qualify. However, you cannot claim head of household filing status because you and your husband did not live apart the last 6 months of the year. As a result, your filing status is married filing separately, so you cannot claim the EIC or the credit for child and dependent care expenses. See, *Rule 3*.

Example 7. The facts are the same as in *Example 6* except that you and your husband both claim your son as a qualifying child. In this case, only your husband will be allowed to treat your son as a qualifying child. This is because, during 2005, the boy lived with him longer than with you. You cannot claim the EIC for persons either with or without a qualifying child. However, because you and your husband did not live apart the last 6 months of the year, your husband cannot claim head of household filing status. As a result his filing status is married filing separately, so he cannot claim the EIC or the credit for child and dependent care expenses. See *Rule 3*.

Example 8. You, your 5-year-old son, and your son's father lived together all year. You and your son's father are not married. Your son is a qualifying child of both you and his father because he meets the relationship, age, and residency tests for both you and his father. You earned \$8,000 and your son's father earned \$18,000. Neither of you had any other income. Your son's father agrees to let you treat the child as a qualifying child. This means, if your son's father does not claim your son as a qualifying child for the EIC or any of the other tax benefits listed on page 16, you can claim him as a qualifying child for the EIC and any other tax benefit listed on page 16 for which you qualify.

Example 9. The facts are the same as in *Example 8* except that you and your son's father both claim your son as a qualifying child. In this case, only your son's father will be allowed to treat your son as a qualifying child. This is because his AGI, \$18,000, is more

Examples:Separated parents

Examples: Unmarried parents Examples: Child did not live with a parent than your AGI, \$8,000. You cannot claim the EIC for persons either with or without a qualifying child.

Example 10. You and your 7-year-old niece, your sister's child, lived with your mother all year. You are 25 years old, and your only income was \$9,300 from a part-time job. Your mother's only income was \$15,000 from her job. Your niece is a qualifying child of both you and your mother because she meets the relationship, age, and residency tests for both you and your mother. However, only one of you can treat her as a qualifying child. Your mother agrees to let you treat the child as a qualifying child. This means, if your mother does not claim her as a qualifying child for the EIC or any of the other tax benefits listed on page 16, you can claim your niece as a qualifying child for the EIC and any other tax benefit listed on page 16 for which you qualify.

Example 11. The facts are the same as in *Example 10* except that you and your mother both claim your niece as a qualifying child. In this case, only your mother will be allowed to treat your niece as a qualifying child. This is because your mother's AGI, \$15,000, is more than your AGI, \$9,300.

Special rule for divorced or separated parents. A child will be treated as the qualifying child of his or her noncustodial parent (for purposes of claiming an exemption, but not for the EIC) if all of the following apply.

- 1. The parents:
 - Are divorced or legally separated under a decree of divorce or separate maintenance,
 - b. Are separated under a written separation agreement, or
 - c. Lived apart at all times during the last 6 months of the year.
- 2. The child received over half of his or her support for the year from the parents.
- 3. The child is in the custody of one or both parents for more than half of the year.
- 4. A decree of divorce or separate maintenance or written separation agreement that applies to 2005 provides that the noncustodial parent can claim the child as a dependent (and, in the case of a pre-1985 agreement, the noncustodial parent provides at least \$600 for the support of the child during the year) or the custodial parent signs a written declaration that he or she will not claim the child as a dependent for the year.

For details, see Publication 501. Also see *Applying Rule 9 to divorced or separated parents*, next.

Applying Rule 9 to divorced or separated parents. If a child is treated as the qualifying child of the noncustodial parent under the special rule for children of divorced or separated parents described earlier, the noncustodial parent can claim an exemption and the child tax credit for the child but cannot claim the child as a qualifying child for head of household filing status, the credit for child and dependent care expenses, or the EIC. If the child is the qualifying child of more than one other person, only one of those persons can claim the child as a qualifying child for head of household filing status, the credit for child and dependent care expenses, and the EIC. No other person can claim any of these three tax benefits unless he or she has a different qualifying child. If you and any other person file a return claiming the child as a qualifying child for any of these three tax benefits, the IRS will disallow all but one of the claims using the tie-breaker rule in Table 2.

Example:

Child lived with divorced parent and grandparent

Example 1. You and your 5-year-old son lived with your mother all year. Under the rules for children of divorced or separated parents, your son is the qualifying child of your exhusband, who can claim an exemption and the child tax credit for the child if he meets all the requirements to do so. Because of this, you cannot claim an exemption or the child tax credit for your son. However, your ex-husband cannot claim the boy as a qualifying child for head of household filing status, the credit for child and dependent care expenses, or the EIC. You and your mother did not have any child care expenses, but the boy is a qualifying child of both you and your mother for the EIC and head of household filing status because he meets the relationship, age, residency, and support tests for both you and your mother. (Note: The support test does not apply for the EIC.) However, you agree to let your mother claim your son. This means, if you do not claim your son as a qualifying child for the EIC or head of household filing status, your mother can claim him as a qualifying child for each of those tax benefits for which she qualifies.

Example:

Divorced parent and grandparent claim same qualifying child

Example 2. The facts are the same as in *Example 1* except that you and your mother both claim your son as a qualifying child for the EIC and head of household filing status. You as the child's parent will be the only one allowed to claim your son as a qualifying child for these tax benefits. The IRS will disallow your mother's claim to these tax benefits unless she has another qualifying child.

Rule 10. Qualifying child of another person

Rule 10 You Cannot Be a Qualifying Child of Another Person

You are a qualifying child of another person (your parent, guardian, foster parent, etc.) if all of the following statements are true.

- 1. You are that person's son, daughter, stepchild, grandchild, or eligible foster child. Or, you are that person's brother, sister, half brother, half sister, stepbrother, or stepsister (or the child or grandchild of that person's brother, sister, half brother, half sister, stepbrother, or stepsister).
- 2. At the end of the year you were under age 19, or under age 24 and a full-time student, or any age if you were permanently and totally disabled at any time during the year.
- 3. You lived with that person in the United States for more than half of the year.

For more details about the tests to be a qualifying child, see *Rule 8*.

If you (or your spouse, if filing a joint return) are a qualifying child of another person, you cannot claim the EIC. This is true even if the person for whom you are a qualifying child does not claim the EIC or meet all of the rules to claim the EIC. Put "No" beside line 66a (Form 1040) or line 41a (Form 1040A).

Example:Qualifying child of another person

Example. You and your daughter lived with your mother all year. You are 22 years old and attended a trade school full time. You had a part-time job and earned \$5,700. You had no other income. Because you meet the relationship, age, and residency tests, you are a qualifying child of your mother. She can claim the EIC if she meets all the other requirements. Because you are your mother's qualifying child, you cannot claim the EIC. This is so even if your mother cannot or does not claim the EIC.

Chapter 3. Rules If You Do Not Have a Qualifying Child

A B

C,s

Use this chapter if you do not have a qualifying child and have met all the rules in chapter 1. This chapter discusses Rules 11 through 14. You must meet all four of those rules, in addition to the rules in chapters 1 and 4, to qualify for the earned income credit without a qualifying child.

You can file Form 1040, Form 1040A, or Form 1040EZ to claim the EIC without a qualifying child. If you meet all the rules in chapter 1 and this chapter, read chapter 4 to find out what to do next.

Rule 11. Age

Rule 11 You Must Be at Least Age 25 but Under Age 65

You must be at least age 25 but under age 65 at the end of 2005. If you are married filing a joint return, either you or your spouse must be at least age 25 but under age 65 at the end of 2005. It does not matter which spouse meets the age test, as long as one of the spouses does.

If neither you nor your spouse meets the age test, you cannot claim the EIC. Put "No" next to line 66a (Form 1040), line 41a (Form 1040A), or line 8a (Form 1040EZ).

Example 1. You are age 28 and unmarried. You meet the age test.

Examples: Age

Example 2. You are married and filing a joint return. You are age 23 and your spouse is age 27. You meet the age test because your spouse is at least age 25 but under age 65.

Rule 12. Dependent of another person

Rule 12 You Cannot Be the Dependent of Another Person

If you are **not** filing a joint return, you meet this rule if:

- You checked box 6a on Form 1040 or 1040A, or
- You did not check the "You" box on line 5 of Form 1040EZ, and you entered \$8,200 on that line.

If you are filing a joint return, you meet this rule if:

- You checked both box 6a and box 6b on Form 1040 or 1040A, or
- You and your spouse did not check either the "You" box or the "Spouse" box on line 5 of Form 1040EZ, and you entered \$16,400 on that line.

If you are not sure whether someone else can claim you (or your spouse if filing a joint return) as a dependent, get Publication 501 and read the rules for claiming a dependent. If someone else can claim you (or your spouse if filing a joint return) as a dependent on his or her return, but does not, you still cannot claim the credit.

Examples: Dependent of another person **Example 1.** In 2005, you were age 25, single, and living at home with your parents. You worked and were not a student. You earned \$7,500. Your parents cannot claim you as a dependent. When you file your return, you claim an exemption for yourself by not checking the "You" box on line 5 of your Form 1040EZ and by entering \$8,200 on that line. You meet this rule.

Example 2. The facts are the same as in *Example 1*, except that you earned \$2,000. Your parents can claim you as a dependent but decide not to. You do not meet this rule. You cannot claim the credit because your parents could have claimed you as a dependent.

Rule 13. Qualifying child of another person

Rule 13 You Cannot Be a Qualifying Child of Another Person

You are a qualifying child of another person (your parent, guardian, foster parent, etc.) if all of the following statements are true.

- 1. You are that person's son, daughter, stepchild, grandchild, or eligible foster child. Or, you are that person's brother, sister, half brother, half sister, stepbrother, or stepsister (or the child or grandchild of that person's brother, sister, half brother, half sister, stepbrother, or stepsister).
- 2. At the end of the year you were under age 19, or under age 24 and a full-time student, or any age if you were permanently and totally disabled at any time during the year.
- 3. You lived with that person in the United States for more than half of the year.

For more details about the tests to be a qualifying child, see Rule 8.

If you (or your spouse if filing a joint return) are a qualifying child of another person, you cannot claim the EIC. This is true even if the person for whom you are a qualifying child does not claim the EIC or meet all of the rules to claim the EIC. Put "No" next to line 66a (Form 1040), line 41a (Form 1040A), or line 8a (Form 1040EZ).

Example:Qualifying child of another person

Example. You lived with your mother all year. You are age 26 and permanently and totally disabled. Your only income was from a community center where you went three days a week to answer telephones. You earned \$3,400 for the year and provided more than half of your own support. Because you meet the relationship, age, and residency tests, you are a qualifying child of your mother for the EIC. She can claim the EIC if she meets all the other requirements. Because you are a qualifying child of your mother, you cannot claim the EIC. This is so even if your mother cannot or does not claim the EIC.

Rule 14. Main home in United States

Rule 14 You Must Have Lived in the United States More Than Half of the Year

Your home (and your spouse's, if filing a joint return) must have been in the United States for more than half the year.

If it was not, put "No" next to line 66a (Form 1040), line 41a (Form 1040A), or line 8a (Form 1040EZ).

United States. This means the 50 states and the District of Columbia. It does not include Puerto Rico or U.S. possessions such as Guam.

Homeless shelter. Your home can be any location where you regularly live. You do not need a traditional home. If you lived in one or more homeless shelters in the United States for more than half the year, you meet this rule.

Military personnel stationed outside the United States. U.S. military personnel stationed outside the United States on extended active duty (defined on page 15) are considered to live in the United States during that duty period for purposes of the EIC.

Chapter 4. Figuring and Claiming the EIC



You must meet one more rule to be eligible to claim the EIC.

You need to know the amount of your earned income to see if you meet the rule in this chapter. You also need to know that amount to figure your EIC.

Rule 15. Earned income limits

Rule 15 Your Earned Income Must Be Less Than:

- \$35,263 (\$37,263 for married filing jointly) if you have more than one qualifying child,
- \$31,030 (\$33,030 for married filing jointly) if you have one qualifying child, or
- \$11,750 (\$13,750 for married filing jointly) if you do not have a qualifying child.

Earned Income

Earned income generally means wages, salaries, tips, other taxable employee pay, and net earnings from self-employment. Employee pay is earned income only if it is taxable. Nontaxable employee pay, such as certain dependent care benefits and adoption benefits, is not earned income. But there is an exception for nontaxable combat pay, which you can choose to include in earned income. Earned income is explained in detail in *Rule 7* in chapter 1.

Figuring earned income. If you are self-employed, a statutory employee, or a member of the clergy or a church employee who files Schedule SE (Form 1040), you will figure your earned income when you fill out Part 4 of EIC Worksheet B in the Form 1040 instructions.

Otherwise, figure your earned income by using the worksheet in *Step 5* of the Form 1040 instructions for lines 66a and 66b or the Form 1040A instructions for lines 41a and 41b, or the worksheet in *Step 2* of the Form 1040EZ instructions for lines 8a and 8b.

When using one of those worksheets to figure your earned income, you will start with the amount on line 7 (Form 1040 or Form 1040A) or line 1 (Form 1040EZ). You will then reduce that amount by any amount included on that line and described in the following list.

- Scholarship or fellowship grants not reported on a Form W-2. A scholarship or fellowship grant that was not reported to you on a Form W-2 is not considered earned income for the earned income credit.
- Inmates. Amounts received for work performed while an inmate in a penal institution are not earned income for the earned income credit. This includes amounts received for work performed while in a work release program or while in a halfway house. If you received any amount for work done while an inmate in a penal institution and that amount is included in the total on line 7 (Form 1040 or Form 1040A) or line 1 (Form 1040EZ), put "PRI" and the amount on the dotted line next to line 7 (Form 1040), in the space to the left of the entry space for line 7 (Form 1040A), or in the space to the left of line 1 (Form 1040EZ).
- **Deferred compensation plans.** A pension or annuity from a nonqualified deferred compensation plan or a nongovernmental section 457 plan is not considered earned income for the earned income credit. If you received such an amount and it was

included in the total on line 7 (Form 1040 or Form 1040A) or line 1 (Form 1040EZ), put "DFC" and the amount on the dotted line next to line 7 (Form 1040), in the space to the left of the entry space for line 7 (Form 1040A), or in the space to the left of line 1 (Form 1040EZ). This amount may be reported in box 11 of your Form W-2. If you received such an amount but box 11 is blank, contact your employer for the amount received as a pension or an annuity.

Clergy. If you are a member of the clergy who files Schedule SE and the amount on line 2 of that schedule includes an amount that was also reported on line 7 (Form 1040), subtract that amount from the amount on line 7 (Form 1040) and enter the result in the first space of the worksheet in *Step 5* of the Form 1040 instructions for lines 66a and 66b. Put "Clergy" on the dotted line next to line 66a (Form 1040).

Church employees. A church employee means an employee (other than a minister or member of a religious order) of a church or qualified church-controlled organization that is exempt from employer social security and Medicare taxes. If you received wages as a church employee and included any amount on both line 5a of Schedule SE and line 7 (Form 1040), subtract that amount from the amount on line 7 (Form 1040) and enter the result in the first space of the worksheet in *Step 5* of the Form 1040 instructions for lines 66a and 66b.

Nontaxable combat pay. You can elect to have your nontaxable combat pay included in earned income for the earned income credit. If you make the election, you must include in earned income all nontaxable combat pay you received. If you are filing a joint return and both you and your spouse received nontaxable combat pay, you can each make your own election. The amount of your nontaxable combat pay should be shown on your Form W-2 in box 12 with code Q.

Electing to include nontaxable combat pay in earned income may increase or decrease your EIC. Figure the credit with and without your nontaxable combat pay before making the election. Whether the election increases or decreases your EIC depends on your total earned income, filing status, and number of qualifying children. If your earned income without your combat pay is less than the amount shown below for your number of children, you may benefit from electing to include your nontaxable combat pay in earned income and you should figure the credit both ways. If your earned income without your combat pay is equal to or more than these amounts, you will not benefit from including your combat pay in your earned income.

- \$5,200 if you have no children.
- \$7,800 if you have one child.
- \$11,000 if you have two children.

The following examples illustrate the effect of including nontaxable combat pay in earned income for the EIC.

Example 1 – election increases the EIC. George and Janice are married and will file a joint return. They have one qualifying child. George was in the military and earned \$15,000 (\$5,000 taxable wages + \$10,000 nontaxable combat pay). Janice worked part of the year and earned \$2,000. Their taxable earned income and AGI are \$7,000. George and Janice qualify for the earned income credit and fill out the EIC Worksheet and Schedule EIC.

When they complete the EIC worksheet without adding the nontaxable combat pay to their earned income, they find their credit to be \$2,389. When they complete the EIC worksheet with the nontaxable combat pay added to their earned income, they find their credit to be \$2,558. Because making the election will increase their EIC, they elect to add the nontaxable combat pay to their earned income for the EIC. They enter \$2,558 on line

41a of their Form 1040A and enter the amount of their nontaxable combat pay on line 41b.

Example 2– election does not increase the EIC. The facts are the same as *Example* 1 except George had nontaxable combat pay of \$22,000. When George and Janice add their nontaxable combat pay to their earned income, they find their credit to be \$640. Because the credit they can get if they do not add the nontaxable combat pay to their earned income is \$2,389, they decide not to make the election. They enter \$2,389 on line 41a of their Form 1040A.

Hurricane Katrina victims. If you lived in the Hurricane Katrina core disaster area on August 25, 2005, and your earned income for 2005 is less than your earned income for 2004, you can choose to figure your 2005 EIC using your 2004 earned income. This also applies if you lived in the Hurricane Katrina disaster area, but outside the core disaster area, and you were displaced from your main home because of the hurricane. For details, see Publication 4492.

Tip: If you want the IRS to figure your income tax. see Publication 967, The IRS Will Figure Your Tax.

IRS Will Figure the EIC for You

The IRS will figure your EIC for you if you follow the instructions in Figure 3 on the next page.



Please do not ask the IRS to figure your EIC unless you are eligible for it. To be eligible, you must meet Rule 15 in this chapter as well as the rules in chapter 1 and either chapter 2 or chapter 3, whichever applies to you. If your credit was reduced or disallowed for any year after 1996, the rules in chapter 5 may apply as well.

Payments, credits, and tax

Advance earned income credit

Earned income credit (EIC)
Nontaxable combat pay election

Add lines your total payments

Refund

Figure 3. Steps To Follow To Have the IRS Figure Your EIC

1 Put "EIC" on the dotted line next to line 66a (Form 1040), to the left of the entry space for line 41a (Form 1040A), or in the space to the left of line 8a (Form 1040EZ). Then, if you have any of the types of income described earlier under *Inmates, Deferred compensation plans*, or *Clergy*, follow the instructions given there.

3

- 2 If you received nontaxable combat pay and are electing to include it in your earned income for the EIC, enter the amount on line 66b (Form 1040), line 41b (Form 1040A), or line 8b (Form 1040EZ). For details, see *Nontaxable combat pay* in this chapter.
- 3 Complete all other parts of your return that apply to you (including line 61 (Form 1040) or line 37 (Form 1040A) to report advance payments of the EIC).
- 4 Do not fill in lines that relate to your total payments, overpayment, refund, or amount you owe (lines 71, 72, 73a, and 75 (Form 1040), lines 43, 44, 45a, and 47 (Form 1040A), or lines 9, 11a, and 12 (Form 1040EZ)).
- 5 If you have a qualifying child, complete Schedule EIC and attach it to your tax return.

How To Figure the EIC Yourself

To figure the EIC yourself, use the EIC worksheet in the instructions for the form you are using (Form 1040, Form 1040A, or Form 1040EZ). If you have a qualifying child, complete Schedule EIC (discussed on page 27) and attach it to your tax return. If you want the IRS to figure your EIC for you, see *IRS Will Figure the EIC for You*, earlier.

Special Instructions for Form 1040 Filers

If you file Form 1040, you will need to decide whether to use EIC Worksheet A or EIC Worksheet B to figure the amount of your EIC. This section explains how to use these worksheets and how to report the EIC on your return.

EIC Worksheet A. Use EIC Worksheet A if you are not self-employed, a member of the clergy or a church employee who files Schedule SE, or a statutory employee filing Schedule C or C-EZ.

EIC Worksheet B. Use EIC Worksheet B if you are self-employed, a member of the clergy or a church employee who files Schedule SE, or a statutory employee filing Schedule C or C-EZ. If any of the following situations apply to you, read the paragraph and then complete EIC Worksheet B.

Net earnings from self-employment \$400 or more. If your net earnings from self-employment are \$400 or more, be sure to correctly fill out Schedule SE (Form 1040) and pay the proper amount of self-employment tax. If you do not, you may not get all the EIC you are entitled to.



When figuring your net earnings from self-employment, you must claim all your allowable business expenses.

When to use the optional methods of figuring net earnings. Using the optional methods on Schedule SE to figure your net earnings from self-employment may qualify you for the EIC or give you a larger credit. If your net earnings (without using the optional methods) are less than \$1,600, see the instructions for Schedule SE for details about the optional methods.

When both spouses have self-employment income. You must complete both Parts 1 and 2 of EIC Worksheet B if all of the following conditions apply to you.

- You are married filing a joint return.
- 2. Both you and your spouse have income from self-employment.
- You or your spouse files a Schedule SE and the other spouse does not file Schedule SE.

Statutory employees. Statutory employees report wages and expenses on Schedule C or C-EZ. They do not file Schedule SE. If you are a statutory employee, enter the amount from line 1 of Schedule C or C-EZ in Part 3 when you complete EIC Worksheet B.

Schedule EIC

You must complete Schedule EIC and attach it to your tax return if you have a qualifying child and are claiming the EIC. Schedule EIC provides IRS with information about your qualifying children, including their names, ages, SSNs, relationship to you, and the amount of time they lived with you during the year. An example of a filled-in Schedule EIC is shown on page 35.



If you are required to complete and attach Schedule EIC but do not, it will take longer to process your return and issue your refund.

Chapter 5. Disallowance of the EIC



If your earned income credit (EIC) for any year after 1996 was denied (disallowed) or reduced by the IRS, you may need to complete an additional form to claim the credit for 2005.

This chapter is for people whose earned income credit (EIC) for any year after 1996 was denied or reduced by the IRS. If this applies to you, you may need to complete Form 8862, Information To Claim Earned Income Credit After Disallowance, and attach it to your 2005 return to claim the credit for 2005. This chapter explains when you need to attach Form 8862. For more information, see Form 8862 and its instructions.

This chapter also explains the rules for certain people who cannot claim the EIC for a period of years after their EIC was denied or reduced.

Form 8862

If your EIC for any year after 1996 was denied or reduced for any reason other than a math or clerical error, you must attach a completed Form 8862 to your next tax return to claim the EIC. You must also qualify to claim the EIC by meeting all the rules described in this publication.

However, do not file Form 8862 if either (1) or (2) below is true.

- 1. After your EIC was reduced or disallowed in the earlier year:
 - You filed Form 8862 in a later year and your EIC for that later year was allowed, and
 - b. Your EIC has not been reduced or disallowed again for any reason other than a math or clerical error.
- 2. You are taking the EIC without a qualifying child for 2005 and the only reason your EIC was reduced or disallowed in the earlier year was because the IRS determined that a child listed on Schedule EIC was not your qualifying child.

Also, do not file Form 8862 or take the EIC for:

- 2 years after there was a final determination that your EIC claim was due to reckless or intentional disregard of the EIC rules, or
- 10 years after there was a final determination that your EIC claim was due to fraud.

For details, see Are You Prohibited From Claiming the EIC for a Period of Years? in this chapter.

The date on which your EIC was denied and the date on which you file your 2005 return affect whether you need to attach Form 8862 to your 2005 return or to a later return. The following examples demonstrate whether Form 8862 is required for 2005 or 2006.

Example 1. You filed your 2004 tax return in March 2005 and claimed the EIC with a qualifying child. The IRS questioned the EIC, and you were unable to prove the child was a qualifying child. In September 2005, you received a statutory notice of deficiency telling you that an adjustment would be made and tax assessed unless you filed a petition with the Tax Court within 90 days. You did not act on this notice within 90 days. Therefore, your EIC was denied in December 2005. To claim the EIC with a qualifying child on your

2005 return, you must complete and attach Form 8862 to that return. However, to claim the EIC without a qualifying child on your 2005 return, you do not need to file Form 8862.

Example: Form 8862 required for 2005 Example: Form 8862 required for 2006

Example 2. The facts are the same as in *Example 1*, except that you received the statutory notice of deficiency in February 2006. Because the 90-day period referred to in the statutory notice is not over when you are ready to file your return for 2005, you should not attach Form 8862 to your 2005 return. However, to claim the EIC with a qualifying child for 2006, you must complete and attach Form 8862 to your return for that year. To claim the EIC without a qualifying child for 2006, you do not need to file Form 8862.

Exception for math or clerical errors. If your EIC was denied or reduced as a result of a math or clerical error, do not attach Form 8862 to your next tax return. For example, if your arithmetic is incorrect, the IRS can correct it. If you do not provide a correct social security number, the IRS can deny the EIC. These kinds of errors are called math or clerical errors.

Omission of Form 8862. If you are required to attach Form 8862 to your 2005 tax return, and you claim the EIC without attaching a completed Form 8862, your claim will be automatically denied. This is considered a math or clerical error. You will not be permitted to claim the EIC without a completed Form 8862.

Additional documents may be required. You may have to provide the IRS with additional documents or information before a refund relating to the EIC you claim is released to you, even if you attach a properly completed Form 8862 to your return.

Are You Prohibited From Claiming the EIC for a Period of Years?

If your EIC for any year after 1996 was denied and it was determined that your error was due to reckless or intentional disregard of the EIC rules, then you cannot claim the EIC for the next 2 years. If your error was due to fraud, then you cannot claim the EIC for the next 10 years. The date on which your EIC was denied and the date on which you file your 2005 return affect the years for which you are prohibited from claiming the EIC. The following examples demonstrate which years you are prohibited from claiming the EIC.

Examples: Cannot claim EIC for 2 years

Example 3. You claimed the EIC on your 2004 tax return, which you filed in March 2005. The IRS determined you were not entitled to the EIC and that your error was due to reckless or intentional disregard of the EIC rules. In September 2005, you received a statutory notice of deficiency telling you an adjustment would be made and tax assessed unless you filed a petition with the Tax Court within 90 days. You did not act on this notice within 90 days. Therefore, your EIC was denied in December 2005. You cannot claim the EIC for tax year 2005 or 2006. To claim the EIC on your return for 2007, you must complete and attach Form 8862 to your return for that year.

Example 4. The facts are the same as in *Example 3*, except that your 2004 EIC was not denied until after you filed your 2005 return. You cannot claim the EIC for tax year 2006 or 2007. To claim the EIC on your return for 2008, you must complete and attach Form 8862 to your return for that year.

Example: Cannot claim EIC for 10 years

Example 5. You claimed the EIC on your 2004 tax return, which you filed in February 2005. The IRS determined you were not entitled to the EIC and that your error was due to fraud. In September 2005, you received a statutory notice of deficiency telling you an adjustment would be made and tax assessed unless you filed a petition with the Tax Court within 90 days. You did not act on this notice within 90 days. Therefore, your EIC was denied in December 2005. You cannot claim the EIC for tax years 2005 through 2014. To claim the EIC on your return for 2015, you must complete and attach Form 8862 to your return for that year.

Chapter 6. Advance Payment of EIC in 2006



You can receive part of your 2006 EIC in your paycheck by completing a form and giving it to your employer.

Do you expect to be eligible for the EIC this year (2006) and to have a qualifying child? If so, you can choose to get payments of the EIC in your paycheck now instead of waiting to get your EIC all at once in 2007 when you file your tax return for the year 2006. These payments are called advance EIC payments. This chapter explains how you may be able to get them this year and how to report them on your tax return.

Example:How advance payment of EIC works

Example. In March of 2006, John and Tom worked together. Tom told John that he gets \$40 added to his paycheck each month because of the earned income credit. John would like to get an extra amount every month too. John needs to find out if he can claim the EIC in 2006. He should answer the questions in *Step 1* below and then, if he is eligible for advance EIC payments, go to *Step 2*.

Note. Chapters 1 through 5 of this publication are about the EIC you claim on your 2005 tax return. This chapter is about the EIC you **expect** to claim on your 2006 tax return.

Step 1 Find Out If You Are Eligible for Advance Payments of the EIC

Answer the following three questions to see if you are eligible for advance payments of the EIC.

Note. When the question says "expect," you do not have to know that you will be able to answer "Yes" when you file your tax return. You can only make a best guess that you will be able to answer "Yes."

Question 1.

Do you expect to have a qualifying child? (See the definition of qualifying child beginning on page 13.)

☐ No. Stop You cannot get advance payments of the EIC.

Tip: AGI and earned income are explained on pages 6, 10, and 23.

Do you expect that your adjusted gross income (AGI) and earned income will each be less than \$32,001 (\$34,001 if you expect to file a joint return for 2006)?

Yes.
Go to Question 3.

No. (STOP)
You cannot get advance payments of the EIC.

Tip:

If you are a farm worker paid on a daily basis, your employer is not required to pay you advance EIC.

Also, you generally cannot get advance EIC unless your wages are subject to federal income tax, social security tax, or Medicare tax withholding.

0 1: 2		
I lilection 3		
Ouestion 3.		

Do you expect to be eligible for the EIC in 2006 as explained in chapters 1, 2, 3, and 4?

Yes.
Go to Step 2.
No. (STOP)
You cannot get advance payments of the EIC.

Not Sure.


Read the rules in chapters 1, 2, 3, and 4 and/or the instructions for Form W-5. Then answer "Yes" or "No."

Note. The rules in chapters 1, 2, 3, and 4 are expected to be basically the same for 2006, except that you will be allowed to have more earned income and adjusted gross income and up to \$2,800 of investment income.

Step 2 Complete Form W-5 and Give It to Your Employer

If you answered "Yes" to all the questions in *Step 1*, and you wish to get part of your EIC now, you must give your employer a Form W-5 for 2006.

After you have read the instructions and completed Form W-5, give the lower part of the form to your employer. Keep the top part for your records. A part of a blank Form W-5 is shown here.



You may get only part of your EIC during the year in advance payments. You will get the rest of the EIC you are entitled to when you file your tax return in 2007 and claim the EIC.



Frequently Asked Questions About Form W-5

- **1. How do I get Form W-5?** Ask your employer for the form. Or, see *How To Get Tax Help* on page 51.
- **2. What should I do if I have more than one employer?** Give a Form W-5 to only one employer.
- 3. Can I give my employer a Form W-5 if my spouse has given her employer a Form W-5? Yes.
- **4. How often do I have to file Form W-5?** The 2006 Form W-5 you give to your employer is valid until December 31, 2006. If you expect to be eligible for EIC in 2007 and you want to receive advance payments, you must give your employer a new Form W-5 in 2007. Do this each year you expect to be eligible for the EIC.
- 5. What should I do if my situation changes after I give Form W-5 to my employer? Give your employer a new Form W-5 if any situation shown in the following table applies to you for 2006.

Table 3. Changes to Advance EIC Status

IF	THEN you must give your employer a new Form W-5. To indicate your change, check
You no longer expect to have a qualifying child	"No" on line 1.
You no longer expect to be eligible for the EIC	"No" on line 1.
You no longer want advance payments	"No" on line 1.
Your spouse files Form W-5 with his or her employer	"Yes" on line 3.

Step 3 How To Report Advance Payments of EIC

If you received advance payments of EIC in 2005, see *Reporting advance payments of EIC received in 2005* on page 4 for information on reporting these payments.

If you receive advance payments of EIC in 2006, you must file a 2006 tax return (even if you would not otherwise have to file) to report the payments and claim any additional EIC. Box 9 of your Form W-2 will show the amount you received. See the instructions for Form 1040 or Form 1040A for the line number on which you report advance payments of EIC.

If you receive advance payments of EIC in 2006, and you later find out that you are not eligible for some or all of them, you still must report them on your tax return.



You cannot use Form 1040EZ to report your advance payments. You must file Form 1040 or Form 1040A.

Chapter 7. Detailed Examples



The next few pages contain four detailed examples (with a filled-in Schedule EIC and EIC Worksheets) that may be helpful if you have questions about claiming the EIC.

Example:

Cynthia and Jerry Grey have two children and are both employed.

Example 1. Cynthia and Jerry Grey

Cynthia and Jerry Grey have two children, Kirk, age 8, and Susanne, age 6. The children lived with Cynthia and Jerry for all of 2005. Cynthia earned wages of \$15,000 and Jerry had wages of \$10,000. The Greys received \$525 in interest on their savings account. They had no other income in 2005.

Cynthia and Jerry have the 2005 Form 1040A and instructions. They want to see if they qualify for the EIC, so they follow the steps in the instructions for lines 41a and 41b.

- **Step 1.** The amount Cynthia and Jerry entered on Form 1040A, line 22, was \$25,525. They both have valid social security numbers (SSNs). They will file a joint return. Neither Cynthia nor Jerry is a nonresident alien. Therefore, the answers they give to the questions in *Step 1* allow them to proceed to *Step 2*.
- **Step 2.** The only investment income the Greys have is their \$525 interest income. That amount is not more than \$2,700, so they answer "No" to the second question in *Step 2*. Their two children lived with them in 2005, so they go to *Step 3*.
- **Step 3.** Cynthia and Jerry are not qualifying children of anyone else, so they answer "No" to the first question in *Step 3*. Their children, Kirk and Susanne, meet the relationship, residency, and age tests to be Cynthia and Jerry's qualifying children, so Cynthia and Jerry answer "Yes" to the second question in *Step 3*. Kirk and Susanne are not qualifying children of anyone else, so Cynthia and Jerry answer "No" to the third question in this step. Both children have valid SSNs. Since Cynthia and Jerry do have qualifying children, they skip *Step 4* and go to *Step 5*.
- **Step 5.** Cynthia and Jerry figure their earned income to be \$25,000, the amount of their combined wages. This is less than \$37,263, so they go to *Step 6* to figure their credit.
- **Step 6.** Cynthia and Jerry want to figure their EIC themselves, so they complete the EIC Worksheet in the Form 1040A instructions (shown on page 35).

Completing the EIC Worksheet. Cynthia and Jerry complete their worksheet as follows.

- 1. Cynthia and Jerry enter their total earned income (\$25,000) on line 1.
- 2. To find their credit, they go to the EIC Table (in the Appendix of this publication). The part of the EIC Table used in this example is on the next page. They find their earned income of \$25,000 in the range of \$25,000 to \$25,050. They follow this line across to the column Two children under Married filing jointly and find \$2,577. They enter \$2,577 on line 2.
- 3. They enter on line 3 their AGI (\$25,525) and see that it is different from the amount on line 1.
- 4. They look up \$25,525 in the EIC Table and enter the amount of \$2,472 on line 5.
- 5. They enter \$2,472 on line 6. This is the smaller of the line 2 amount (\$2,577) and the line 5 amount (\$2,472).



6. The Greys enter \$2,472 on line 41a of their Form 1040A. They will now complete Schedule EIC (shown on page 36) and attach it to their return. They will keep the EIC Worksheet for their records.

		And your filing status is—					
If the amount you are looking up from the worksheet is—		Single, head of household, or qualifying widow(er) and you have—		Married filing jointly and you have—			
		No children	One child	Two children	No children	One child	Two children
At least	But less than	Your credit is—		Your credit is—			
24,850	24,900	0	984	2,188	0	1,303	2,609
24,900	24,950	0	976	2,177	0	1,295	2,598
24,950	25,000	0	968	2,167	0	1,287	2,588
25,000	25,050	0	960	2,156	0	1,279	2,577)
25,050	25,100	0	952	2,146	0	1,271	2,567
25,100	25,150	0	944	2,135	0	1,263	2,556
25,150	25,200	0	936	2,124	0	1,255	2,546
25,200	25,250	0	928	2,114	0	1,247	2,535
25,250	25,300	0	920	2,103	0	1,239	2,525
25,300	25,350	0	912	2,093	0	1,231	2,514
25,350	25,400	0	904	2,082	0	1,223	2,504
25,400	25,450	0	896	2,072	0	1,215	2,493
25,450	25,500	0	888	2,061	0	1,207	2,482
25,500	25,550	0	880	2,051	0	1,199	2,472
25,550	25,600	0	872	2,040	0	1,191	2,461

Example:

Sharon Rose does not have a qualifying child and her AGI is too high for her to claim the EIC.

Example 2. Sharon Rose

Sharon Rose is age 63 and retired. She received \$7,000 in social security benefits during the year and \$7,300 from a part-time job. She also received a taxable pension of \$5,400. Sharon had no other income. Her AGI on line 22 of Form 1040A is \$12,700 (\$7,300 + \$5,400).

Sharon is not married and lived alone in the United States for the entire year. She cannot be claimed as a dependent on anyone else's return. She does not have any investment income and does not have a qualifying child.

Sharon reads the steps for eligibility in her Form 1040A instructions. In *Step 1* she discovers that, because her AGI (\$12,700) is not less than \$11,750, she cannot take the EIC. She completes the rest of her Form 1040A and files it with the IRS.

Filled-in EIC Worksheet—Cynthia and Jerry Grey (Page references are to the Form 1040A Instructions)

Earned Income Credit (EIC) Worksheet—Lines 41a and 41b

Keep for Your Records



Part 1

All Filers

1. Enter your earned income from Step 5 on page 43. But if you elect to use your 2004 earned income (see page 43), enter that amount instead.



2. Look up the amount on line 1 above in the EIC Table on pages 46–52 to find the credit. Be sure you use the correct column for your filing status and the number of children you have. Enter the credit here.



If line 2 is zero, You cannot take the credit. Put "No" to the left of the entry space for line 41a.

3. Enter the amount from Form 1040A, line 22.



4. Are the amounts on lines 3 and 1 the same?

Yes. Skip line 5; enter the amount from line 2 on line 6.

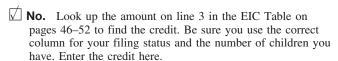


Part 2

Filers Who Answered "No" on Line 4

5. If you have:

- No qualifying children, is the amount on line 3 less than \$6,550 (\$8,550 if married filing jointly)?
- 1 or more qualifying children, is the amount on line 3 less than \$14,400 (\$16,400 if married filing jointly)?
- Yes. Leave line 5 blank; enter the amount from line 2 on line 6.





Look at the amounts on lines 5 and 2. Then, enter the **smaller** amount on line 6.

Part 3

Your Earned Income Credit


6. This is your earned income credit. If you elect to use your 2004 earned income (see page 43), enter "PYEI" and the amount of your earned income on the line next to line 41a.



Reminder—

If you have a qualifying child, complete and attach Schedule EIC.







If your EIC for a year after 1996 was reduced or disallowed, see page 44 to find out if you must file Form 8862 to take the credit for 2005.

Filled-in Schedule EIC—Cynthia and Jerry Grey

SCHEDULE EIC

(Form 1040A or 1040)

Earned Income Credit

Qualifying Child Information



OMB No. 1545-0074 Attachment Sequence No. 43

Department of the Treasury Internal Revenue Service Name(s) shown on return

Cynthia and Jerry Grey

Your social security number 333 : 00 : 5555

Before you begin:

See the instructions for Form 1040A, lines 41a and 41b, or Form 1040, lines 66a and 66b, to make sure that (a) you can take the EIC and (b) you have a qualifying child.



- If you take the EIC even though you are not eligible, you may not be allowed to take the credit for up to 10 years. See back of schedule for details.
- It will take us longer to process your return and issue your refund if you do not fill in all lines that apply for each qualifying child.
- Be sure the child's name on line 1 and social security number (SSN) on line 2 agree with the child's social security card. Otherwise, at the time we process your return, we may reduce or disallow your EIC. If the name or SSN on the child's social security card is not correct, call the Social Security Administration at 1-800-772-1213.

Q	ualifying Child Information	С	hild 1	C	Child 2
1	Child's name	First name	Last name	First name	Last name
	If you have more than two qualifying children, you only have to list two to get the maximum credit.	Ki	rk Grey	Su	sanne Grey
2	Child's SSN The child must have an SSN as defined on page 44 of the Form 1040A instructions or page 48 of the Form 1040 instructions unless the child was born and died in 2005. If your child was born and died in 2005 and did not have an SSN, enter "Died" on this line and attach a copy of the child's birth certificate.	123 C	0 5678	987	00 4321
3	Child's year of birth	Year <u>1</u> If born after 1 and 4b; go to	9 9 7 1986, skip lines 4a line 5.	Year <u>1</u> If born after and 4b; go to	9 9 9 1986, skip lines 4a o line 5.
-	If the child was born before 1987— a Was the child under age 24 at the end of 2005 and a student?	Yes. Go to line 5.	No.	Yes. Go to line 5.	No. Continue
k	Was the child permanently and totally disabled during any part of 2005?	Yes. Continue	No. The child is not a qualifying child.	Yes. Continue	No. The child is not a qualifying child.
5	Child's relationship to you (for example, son, daughter, grandchild, niece, nephew, foster child, etc.)	٤	50N	da	aughter
6	Number of months child lived with you in the United States during 2005				
	• If the child lived with you for more than half of 2005 but less than 7 months, enter "7."				
	• If the child was born or died in 2005 and your home was the child's home for the entire time he or she was alive during 2005, enter "12."	Do not enter m	months ore than 12 months.	Do not enter n	months more than 12 months.
	You may also be able to take the addition	al child tax credit	if your child (a) was un	der age 17 at the e	end of 2005, and

(b) is a U.S. citizen or resident alien. For more details, see the instructions for line 42 of Form 1040A or line 68 of Form 1040.

For Paperwork Reduction Act Notice, see Form 1040A or 1040 instructions.

Cat. No. 13339M

Schedule EIC (Form 1040A or 1040) 2005



Example: Steve and Linda Green have two children, a loss from a dairy farm, and a net capital gain from selling cows.

Example 3. Steve and Linda Green

Steve and Linda Green have two children, Amy, age 8, and Carol, age 10, who lived with them all year.

Steve owns and operates a dairy farm that had a loss of \$2,200 in 2005. Steve reports this loss on Schedule F and on Form 1040, line 18. Steve qualifies and chooses to use the optional method to figure net earnings, so he uses Section B of Schedule SE. He enters \$1,600 on Schedule SE, Section B, lines 15 and 4b. Steve figures self-employment tax of \$244. He deducts one-half of it (\$122) on Form 1040, line 27.

Linda had wages of \$15,000, which she reports on Form 1040, line 7. She also received advance EIC payments of \$1,140, which she reports on Form 1040, line 61. In addition, she and Steve received \$200 in interest from a savings account.

Steve and Linda had a \$1,000 gain from the sale of stock and a \$3,000 gain from the sale of raised dairy cows they had held for 3 years. They report the \$3,000 gain on Form 4797, Sales of Business Property. They do not have any other sales to report on Form 4797, so they enter \$3,000 on line 7, Form 4797 and on line 11, Schedule D. (They have no prior year section 1231 losses.) They report their net capital gain of \$4,000 (\$1,000 + \$3,000) from Schedule D on Form 1040, line 13.

The Greens read the instructions for Form 1040, lines 66a and 66b. In *Step 2* they figure their investment income to be \$4,200 (\$200 interest income from Form 1040, line 8a, plus a \$4,000 capital gain from Form 1040, line 13). But when they read the second and third questions in *Step 2* they find that, because they have figured their investment income to be more than \$2,700 and they are filing Form 4797, they must use Worksheet 1 in Publication 596 to see if they can take the EIC.

The Greens fill out Worksheet 1 (shown on page 38) in Publication 596. They find their correct investment income for EIC purposes to be \$1,200, not \$4,200. This is less than \$2,700, so they meet $Rule\ 6$. They read the rest of Publication 596 and find that they meet all the rules to claim the EIC. For example, they will file a joint return ($Rule\ 3$). Both of their children are qualifying children ($Rule\ 8$). Also, their AGI of \$16,878 (\$15,000+\$4,000+\$200-\$2,200-\$122) is less than \$37,263 ($Rule\ 1$).

They use EIC Worksheet B (shown on pages 39 and 40) to figure their EIC of \$4,294. They also complete Schedule EIC (not shown) and attach it to their Form 1040.



Filled-in Worksheet 1 for Steve and Linda Green

Worksheet 1: Investment Income If You Are Filing Form 1040





Interes	st and Dividends				
1.	Enter any amount from Form 1040, line 8a.			1.	200
2.	Enter any amount from Form 1040, line 8b, plus any amount			1.	
2.	on Form 8814, line 1b.			2.	
3.	Enter any amount from Form 1040, line 9a.			3.	
4.	Enter the amount from Form 1040, line 21, that is from Form			٥.	
7.	8814 if you are filing that form to report your child's interest				
	and dividend income on your return. (See instructions below				
	for line 4 if your child received an Alaska Permanent Fund				
	dividend.)			4.	
	<i>'</i>			٠.	-
	I Gain Net Income				
5.	Enter the amount from Form 1040, line 13. If the amount on	_	4.000		
_	that line is a loss, enter -0	5.	4,000		
6.	Enter any gain from Form 4797, Sales of Business Property,				
	line 7. If the amount on that line is a loss, enter -0 (But, if				
	you completed lines 8 and 9 of Form 4797, enter the amount		2 000		
_	from line 9 instead.)	6.	3,000		
7.	Subtract line 6 of this worksheet from line 5 of this worksheet.			_	4 000
	(If the result is less than zero, enter -0)			7.	1,000
Royalt	ies and Rental Income from Personal Property				
8.	Enter any royalty income from Schedule E, line 4, plus any				
	income from the rental of personal property shown on Form				
	1040, line 21.	8.			
9.	Enter any expenses from Schedule E, line 21, related to royalty				
	income, plus any expenses from the rental of personal property				
	deducted on Form 1040, line 36.	9.			
10.	Subtract the amount on line 9 of this worksheet from the				
	amount on line 8. (If the result is less than zero, enter -0)			10.	
Passiv	ve Activities				
11.	Enter the total of any net income from passive activities				
	(included on Schedule E, lines 26, 29a (col. (g)), 34a (col. (d)),				
	and 40). (See instructions below for lines 11 and 12.)	11.			
12.	Enter the total of any losses from passive activities (included				
	on Schedule E, lines 26, 29b (col. (f)), 34b (col. (c)), and 40).				
	(See instructions below for lines 11 and 12.)	12.			
13.	Combine the amounts on lines 11 and 12 of this worksheet. (If				
	the result is less than zero, enter -0)			13.	
14.	Add the amounts on lines 1, 2, 3, 4, 7, 10, and 13. Enter the				
	total. This is your Investment Income.			14.	1,200
15.	Is the amount on line 14 more than \$2,700?				
	☐ Yes. You cannot take the credit.				
	No. Go to Question 5 in Step 2 of your Form 1040 instruc				
	out if you can take the credit (unless you are using this publicat	ion to	o find out		
	if you can take the credit; in that case, go to Rule 7, next).				

Instructions for line 4 if your child received Alaska Permanent Fund dividends. To figure the amount to enter on line 4, start with the amount on line 6 of Form 8814. Multiply that amount by a percentage that is equal to any Alaska Permanent Fund dividends divided by the total amount of interest and dividend income on lines 1a and 2 of Form 8814. Subtract the result from the amount on line 6 of Form 8814.

Example. Your 10-year-old child has taxable interest income of \$1,500 and an Alaska Permanent Fund dividend of \$1,100. You choose to report this income on your return. You enter \$1,500 on line 1a of Form 8814, \$1,100 on line 2, and \$2,600 on line 4. You enter \$1,000 on line 6 of Form 8814 and line 21 of Form 1040. You figure the amount to enter on line 4 of this worksheet as follows: $$1,000 - (\$1,000 \times (\$1,100 \div \$2,600)) = \$577$.

Instructions for lines 11 and 12. In figuring the amount to enter on lines 11 and 12, do not take into account any royalty income (or loss) included on line 26 of Schedule E or any amount included in your earned income. To find out if the income on line 26 or line 40 of Schedule E is from a passive activity, see the Schedule E instructions. If any of the rental real estate income (or loss) included on Schedule E, line 26, is not from a passive activity, print "NPA" and the amount of that income (or loss) on the dotted line next to line 26.

Keep for Your Records

Filled-in EIC Worksheet B—Steve and Linda Green (Page references are to the Form 1040 Instructions)

Worksheet B—Earned Income Credit (EIC)—Lines 66a and 66b

2004 earned income V Complete the par	if you answered "Yes" to Step 5, question 3, on page 47, and you do not elect to use your to figure your EIC (see page 47). Its below (Parts 1 through 3) that apply to you. Then, continue to Part 4. If filing a joint return, include your spouse's amounts, if any, with yours to figure the amounts to hrough 3.
Part 1	1a. Enter the amount from Schedule SE, Section A, line 3, or Section B, line 3, whichever applies.
Self-Employed, Members of the	b. Enter any amount from Schedule SE, Section B, line 4b, and line 5a. + 1b 1,600
Clergy, and	c. Combine lines 1a and 1b. = 1c 1,600
People With Church Employee	d. Enter the amount from Schedule SE, Section A, line 6, or Section B, line 13, whichever applies. - 1d
Income Filing Schedule SE	e. Subtract line 1d from 1c. = 1e 1,478
Part 2	2. Do not include on these lines any statutory employee income or any amount exempt from self-employment tax as the result of the filing and approval of Form 4029 or Form 4361.
Self-Employed NOT Required	a. Enter any net farm profit or (loss) from Schedule F, line 36, and from farm partnerships, Schedule K-1 (Form 1065), box 14, code A*.
To File Schedule SE For example, your net earnings from	b. Enter any net profit or (loss) from Schedule C, line 31; Schedule C-EZ, line 3; Schedule K-1 (Form 1065), box 14, code A (other than farming); and Schedule K-1 (Form 1065-B), box 9*.
self-employment were less than \$400.	c. Combine lines 2a and 2b.
	*Reduce any Schedule K-1 amounts by any partnership section 179 expense deduction claimed, unreimbursed partnership expenses claimed, and depletion claimed on oil and gas properties. If you have any Schedule K-1 amounts, complete the appropriate line(s) of Schedule SE, Section A. Put you name and social security number on Schedule SE and attach it to your return.
Part 3 Statutory Employees Filing Schedule C or C-EZ	3. Enter the amount from Schedule C, line 1, or Schedule C-EZ, line 1, that you are filing as a statutory employee.
Part 4	4a. Enter your earned income from Step 5 on page 47.
All Filers Using Worksheet B	b. Combine lines 1e, 2c, 3, and 4a. This is your total earned income.
Note. If line 4b includes income on which you should have paid self-employment tax but did not, we may reduce your credit by the amount of self-employment tax not paid.	If line 4b is zero or less, You cannot take the credit. Put "No" on the dotted line next to line 66 5. If you have: • 2 or more qualifying children, is line 4b less than \$35,263 (\$37,263 if married filing jointly)? • 1 qualifying child, is line 4b less than \$31,030 (\$33,030 if married filing jointly)? • No qualifying children, is line 4b less than \$11,750 (\$13,750 if married filing jointly)? ✓ Yes. If you want the IRS to figure your credit, see page 48. If you want to figure the credit yourself, enter the amount from line 4b on line 6 (page 51). □ No. STOP You cannot take the credit. Put "No" on the dotted line next to line 66a.



Filled-in EIC Worksheet B-Steve and Linda Green (Page references are to the Form 1040 Instructions)

Worksheet B—Continued from page 50 Keep for Your Records Part 5 6. Enter your total earned income from Part 4, line 4b, 6 on page 50. 16,478 **All Filers Using Worksheet B** 7. Look up the amount on line 6 above in the EIC Table on pages 52–58 to find the credit. Be sure you use the correct column for your filing 4,378 status and the number of children you have. Enter the credit here. (STOP) You cannot take the credit. If line 7 is zero, Put "No" on the dotted line next to line 66a. 8 Enter the amount from Form 1040, line 38. 16,878 **9.** Are the amounts on lines 8 and 6 the same? Yes. Skip line 10; enter the amount from line 7 on line 11. $\overline{\bigvee}$ **No.** Go to line 10. 10. If you have: Part 6 • No qualifying children, is the amount on line 8 less than \$6,550 (\$8,550 if married filing jointly)? **Filers Who** 1 or more qualifying children, is the amount on line 8 less than \$14,400 **Answered** (\$16,400 if married filing jointly)? "No" on **Yes.** Leave line 10 blank; enter the amount from line 7 on line 11. Line 9 No. Look up the amount on line 8 in the EIC Table on pages 52-58 to find the credit. Be sure you use the correct column for your filing status and the number of children 4.294 you have. Enter the credit here. Look at the amounts on lines 10 and 7. Then, enter the **smaller** amount on line 11.

Part 7

Your Earned Income Credit

11. This is your earned income credit.

√ If you have a qualifying child, complete and attach Schedule EIC.



11

4,294



Reminder—

If your EIC for a year after 1996 was reduced or disallowed, see page 48 to find out if you must file Form 8862 to take the credit for 2005

Example: Victor and Ida Brown have two children. Victor is a minister

Example 4. Victor and Ida Brown

Victor and Ida Brown have two children, Kevin, age 15, and Ashley, age 14. The children lived with Victor and Ida for all of 2005. Ida earned wages of \$10,000 and Victor, a member of the clergy, received a salary of \$17,000. Victor also receives a housing allowance of \$500 a month (\$6,000 a year) from the church. The Browns received \$200 in interest on their savings account. They had no other income in 2005.

Victor does not have to pay income tax on his housing allowance but he does have to include it in net earnings from self-employment and pay self-employment tax on it. To figure his self-employment tax, he must complete Schedule SE (Form 1040). He completes Schedule SE and figures self-employment tax of \$3,250. He puts this figure on Form 1040, line 58, and deducts \$1,625, one-half of his self-employment tax, on Form 1040. line 27.

Victor and Ida read the Form 1040 instructions for lines 66a and 66b, and find that they meet all the rules to claim the EIC. For example, their AGI of \$25,575 (\$17,000 + \$10,000 + \$200 - \$1,625) is less than \$37,263 (*Step 1, question 1*). Their investment income (\$200 interest income from a savings account) is less than \$2,700 (*Step 2*). Both of their children are qualifying children (*Step 3, question 2*).

Completing EIC Worksheet B. Because Victor is a member of the clergy, the Browns use EIC Worksheet B in the Form 1040 instructions (shown on pages 42 and 43) to figure their earned income credit.

Part 1. Victor and Ida enter \$23,000 on line 1a. This amount, from Section B, line 3, of Victor's Schedule SE, consists of his \$17,000 salary plus his \$6,000 housing allowance. After completing lines 1a–1d, they enter \$21,375 on line 1e.

Parts 2 and 3. They skip parts 2 and 3.

Part 4. On line 4a, they enter \$10,000. They figured this amount in *Step 5* of the Form 1040 instructions for lines 66a and 66b. They started with the amount on line 7 (Form 1040), \$27,000 (\$17,000 + \$10,000), and subtracted the amount on that line that was also reported on line 2 of Schedule SE, Victor's \$17,000 salary. On line 4b, they enter \$31,375 (\$21,375 + \$10,000). This is their total earned income. Since it is less than \$37,263, they go to *Part 5* and enter \$31,375 on line 6.

Parts 5–7. They complete *Parts 5* through 7 and figure their earned income credit of \$1,240. They enter this amount on line 66a of Form 1040 and put "Clergy" on the dotted line next to line 66a.



Filled-in EIC Worksheet B—Victor and Ida Brown (Page references are to the Form 1040 Instructions)

Worksheet B—Earned Income Credit (EIC)—Lines 66a and 66b

Keep for Your Records



Use this worksheet if you answered "Yes" to Step 5, question 3, on page 47, and you do not elect to use your 2004 earned income to figure your EIC (see page 47).

- ✓ Complete the parts below (Parts 1 through 3) that apply to you. Then, continue to Part 4.
- √ If you are married filing a joint return, include your spouse's amounts, if any, with yours to figure the amounts to enter in Parts 1 through 3.

Part 1	1a. Enter the amount from Schedule SE, Section A, line 3, or Section B, line 3, whichever applies.		1a	23,000
Self-Employed, Members of the	b. Enter any amount from Schedule SE, Section B, line 4b, and line 5a.	+	1b	
Clergy, and	c. Combine lines 1a and 1b.	=	1c	23,000
People With Church Employee	d. Enter the amount from Schedule SE, Section A, line 6, or Section B, line 13, whichever applies.	-	1d	1,625
Income Filing Schedule SE	e. Subtract line 1d from 1c.	=	1e	21,375
Part 2	2. Do not include on these lines any statutory employee income or any amount self-employment tax as the result of the filing and approval of Form 4029 or			
Self-Employed NOT Required	a. Enter any net farm profit or (loss) from Schedule F, line 36, and from farm partnerships, Schedule K-1 (Form 1065), box 14, code A*.		2a	
To File Schedule SE For example, your net earnings from	b. Enter any net profit or (loss) from Schedule C, line 31; Schedule C-EZ, line 3; Schedule K-1 (Form 1065), box 14, code A (other than farming); and Schedule K-1 (Form 1065-B), box 9*.	+	2b	
self-employment were less than \$400.	c. Combine lines 2a and 2b.	=	2c	
	*Reduce any Schedule K-1 amounts by any partnership section 179 expense unreimbursed partnership expenses claimed, and depletion claimed on oil an have any Schedule K-1 amounts, complete the appropriate line(s) of Scheduname and social security number on Schedule SE and attach it to your return	id g	as p	roperties. If you
Part 3 Statutory Employees Filing Schedule C or C-EZ	3. Enter the amount from Schedule C, line 1, or Schedule C-EZ, line 1, that you are filing as a statutory employee.		3	
Part 4	4a. Enter your earned income from Step 5 on page 47.		4a	10,000
All Filers Using Worksheet B	b. Combine lines 1e, 2c, 3, and 4a. This is your total earned income.		4b	31,375
Note. If line 4b includes income on	If line 4b is zero or less, You cannot take the credit. Put "No" on the	dott	ted 1	ine next to line 66a.
which you should have paid self- employment tax but did not, we may reduce your credit by the amount of	 5. If you have: 2 or more qualifying children, is line 4b less than \$35,263 (\$37,263 if m 1 qualifying child, is line 4b less than \$31,030 (\$33,030 if married filing No qualifying children, is line 4b less than \$11,750 (\$13,750 if married files) 	joi	ntly)?
self-employment tax not paid.	Yes. If you want the IRS to figure your credit, see page 48. If you want t figure the credit yourself, enter the amount from line 4b on line 6 (page 5 No. STOP You cannot take the credit. Put "No" on the dotted line next	1).	line	660

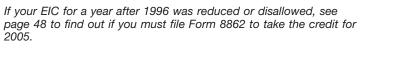


Filled-in EIC Worksheet B—Victor and Ida Brown (Page references are to the Form 1040 Instructions)

Worksheet B_	-Continued from page 50 Keep 3	for Your Records
Part 5 All Filers Using Worksheet B	 6. Enter your total earned income from Part 4, line 4b, on page 50. 6 31,37 7. Look up the amount on line 6 above in the EIC Table on pages 52–58 to find the credit. Be sure you use the correct column for your filing status and the number of children you have. Enter the credit here. If line 7 is zero, You cannot take the credit. Put "No" on the dotted line next to line 66a. 8. Enter the amount from Form 1040, line 38. 8 25,57 9. Are the amounts on lines 8 and 6 the same? Yes. Skip line 10; enter the amount from line 7 on line 11. No. Go to line 10. 	7 1,240
Part 6 Filers Who Answered "No" on Line 9	 10. If you have: No qualifying children, is the amount on line 8 less than \$6,550 (\$8,550 if married filing jointly)? 1 or more qualifying children, is the amount on line 8 less than \$14,400 (\$16,400 if married filing jointly)? ☐ Yes. Leave line 10 blank; enter the amount from line 7 on line 11. ☑ No. Look up the amount on line 8 in the EIC Table on pages 52–58 to find the credit. Be sure you use the correct column for your filing status and the number of children you have. Enter the credit here. Look at the amounts on lines 10 and 7. Then, enter the smaller amount on line 11. 	10 2,461
Part 7 Your Earned	11. This is your earned income credit. Reminder—	11 1,240 Enter this amount on Form 1040, line 66a.

If you have a qualifying child, complete and attach Schedule EIC.

Income Credit



EIC



Appendix

2005 Earned Income Credit (EIC) Table

Caution. This is not a tax table.

1. To find your credit, read down the "At least - But less than" columns and find the line that includes the amount you were told to look up from your EIC Worksheet.

2. Then, go to the column children you have. Enter the credit from that column on your EIC Worksheet.

Example. If your filing that includes your filing status status is single, you have one and the number of qualifying qualifying child, and the amount you are looking up from your EIC Worksheet is \$2,455, you would enter \$842.

And your filing status is-If the amount you are Single, head of household, looking up from the worksheet is or qualifying widow(er) and you have— No One Two children At least But less than Your credit is-2,400 2,450 970 2,450 2,500 189 842

your Lio	· · · · · · · · · · · · · · · · · · ·			1											
If the am	ount you are	Single, h		d your filir ousehold,		is— d filing joi	ntly and	If the amou	ınt vou are	Single.	head of h	nd your filing ousehold.		is— ed filing joi	intly and
looking u	p from the	or qualify	ing wido	w(er) and	you ha		nay and	looking up	from the	or qual	ifying wide	ow(er) and	you ha	ave—	intry and
workshee	et is—	you have	— One	l Two	No	One	Two	worksheet	is—	you ha	ve— One	Two	No	One	Two
		children	child	children	children	child	children			childrer	child	children	children	child	children
At least	But less than		ır credit			ır credit		At least	But less than		our credi			our credi	
\$1 50	\$50 100	\$2 6	\$9 26	\$10 30	\$2 6	\$9 26	\$10 30	2,750 2,800	2,800 2,850	212	944 961	1,110 1,130	212 216	944 961	1,110 1,130
100	150	10	43	50	10	43	50	2,850	2,900	220	978	1,150	220	978	1,150
150 200	200 250	13 17	60 77	70 90	13 17	60	70 90	2,900 2,950	2,950 3,000	224 228	995	1,170 1,190	224 228	995 1,012	1,170
		21	94		21	77 94		-	-	231	1,012		231	-	1,190
250 300	300 350	25	111	110 130	25	111	110 130	3,000 3,050	3,050 3,100	235	1,029 1,046	1,210 1,230	235	1,029 1,046	1,210 1,230
350	400	29	128	150	29	128	150	3,100	3,150	239	1,063	1,250	239	1,063	1,250
400 450	450 500	33 36	145 162	170 190	33 36	145 162	170 190	3,150 3,200	3,200 3,250	243	1,080 1,097	1,270 1,290	243 247	1,080 1,097	1,270 1,290
500	550	40	179	210	40	179	210	3,250	3,300	251	1,114	1,310	251	1,114	1,310
550	600	44	196	230	44	196	230	3,300	3,350	254	1,131	1,330	254	1,131	1,330
600 650	650 700	48 52	213 230	250 270	48 52	213 230	250 270	3,350 3,400	3,400 3,450	258 262	1,148 1,165	1,350 1,370	258 262	1,148 1,165	1,350 1,370
700	750	55	247	290	55	247	290	3,450	3,500	266	1,182	1,370	266	1,182	1,370
750	800	59	264	310	59	264	310	3,500	3,550	270	1,199	1,410	270	1,199	1,410
800	850 900	63	281 298	330	63	281 298	330	3,550	3,600	273	1,216 1,233	1,430	273	1,216	1,430
850 900	950 950	67 71	315	350 370	67 71	315	350 370	3,600 3,650	3,650 3,700	277 281	1,250	1,450 1,470	277 281	1,233 1,250	1,450 1,470
950	1,000	75	332	390	75	332	390	3,700	3,750	285	1,267	1,490	285	1,267	1,490
1,000	1,050	78	349	410	78	349	410	3,750	3,800	289	1,284	1,510	289	1,284	1,510
1,050 1,100	1,100 1,150	82 86	366 383	430 450	82 86	366 383	430 450	3,800 3,850	3,850 3,900	293 296	1,301 1,318	1,530 1,550	293 296	1,301 1,318	1,530 1,550
1,150	1,200	90	400	470	90	400	470	3,900	3,950	300	1,335	1,570	300	1,335	1,570
1,200	1,250	94	417	490	94	417	490	3,950	4,000	304	1,352	1,590	304	1,352	1,590
1,250 1,300	1,300 1,350	98 101	434 451	510 530	98 101	434 451	510 530	4,000 4,050	4,050 4,100	308 312	1,369 1,386	1,610 1,630	308 312	1,369 1,386	1,610 1,630
1,350	1,400	105 109	468 485	550 570	105	468	550	4,100	4,150	316	1,403	1,650	316	1,403	1,650
1,400 1,450	1,450 1,500	113	502	590	109 113	485 502	570 590	4,150 4,200	4,200 4,250	319 323	1,420 1,437	1,670 1,690	319 323	1,420 1,437	1,670 1,690
1,500	1,550	117	519	610	117	519	610	4,250	4,300	327	1,454	1,710	327	1,454	1,710
1,550	1,600	120	536	630	120	536	630	4,300	4,350	331	1,471	1,730	331	1,471	1,730
1,600 1,650	1,650 1,700	124 128	553 570	650 670	124 128	553 570	650 670	4,350 4,400	4,400 4,450	335 339	1,488 1,505	1,750 1,770	335 339	1,488 1,505	1,750 1,770
1,700	1,750	132	587	690	132	587	690	4,450	4,500	342	1,522	1,790	342	1,522	1,790
1,750	1,800	136	604	710	136	604	710	4,500	4,550	346	1,539	1,810	346	1,539	1,810
1,800 1,850	1,850 1,900	140 143	621 638	730 750	140 143	621 638	730 750	4,550 4,600	4,600 4,650	350 354	1,556 1,573	1,830 1,850	350 354	1,556 1,573	1,830 1,850
1,900	1,950	147	655	770	147	655	770	4,650	4,700	358	1,590	1,870	358	1,590	1,870
1,950	2,000	151	672	790	151	672	790	4,700	4,750	361	1,607	1,890	361	1,607	1,890
2,000 2,050	2,050 2,100	155 159	689 706	810 830	155 159	689 706	810 830	4,750 4,800	4,800 4,850	365 369	1,624 1,641	1,910 1,930	365 369	1,624 1,641	1,910 1,930
2,100	2,150	163	723	850	163	723	850	4,850	4,900	373	1,658	1,950	373	1,658	1,950
2,150 2,200	2,200 2,250	166 170	740 757	870 890	166 170	740 757	870 890	4,900 4,950	4,950 5,000	377 381	1,675 1,692	1,970 1,990	377 381	1,675 1,692	1,970 1,990
2,250	2,300				174	774	910	5,000	5,050	384	1,709	2,010	384	1,709	2,010
2,300	2,350	174 178	774 791	910 930	178	791	930	5,050	5,100	388	1,726	2,030	388	1,726	2,030
2,350	2,400	182	808	950	182	808	950	5,100	5,150	392	1,743	2,050	392	1,743	2,050
2,400 2,450	2,450 2,500	186 189	825 842	970 990	186 189	825 842	970 990	5,150 5,200	5,200 5,250	396 399	1,760 1,777	2,070 2,090	396 399	1,760 1,777	2,070 2,090
2,500	2,550	193	859	1,010	193	859	1,010	5,250	5,300	399	1,794	2,110	399	1,794	2,110
2,550	2,600	197 201	876 893	1,030 1,050	197	876 893	1,030 1,050	5,300 5,350	5,350 5,400	399	1,811	2,130 2,150	399	1,811 1,828	2,130
2,600 2,650	2,650 2,700	205	910	1,070	201 205	910	1,050	5,350 5,400	5,400 5,450	399 399	1,828 1,845	2,150	399 399	1,828	2,150 2,170
2,700	2,750	208	927	1,090	208	927	1,090	5,450	5,500	399	1,862	2,190	399	1,862	2,190

2005 E a	rned Inco	ne Cı	redit (E	IC) Tal	ble—(Continu	ied	(Cautio	n. This is r	ot a	tax tab	le.)			
			An	d your filir	ng status	is—					Ar	nd your fili	ng status	s is—	
	ount you are o from the t is—	Single, head of household, or qualifying widow(er) and you have— No I One I Two No I One I						If the amou looking up worksheet	from the		head of h lifying widd		Marrie you h	ed filing jo ave—	intly and
		No childre	One child	Two children	No childrer	One child	Two children			No childre	One n child	Two	No childrer	One child	Two
At least	But less than	nan Your credit is— Your credit is—					-	At least	But less than		Your cred		†	our credi	
5,500	5,550	399	1,879	2,210	399	1,879	2,210	8,500	8,550	247	2,662	3,410	399	2,662	3,410
5,550	5,600	399	1,896	2,230	399	1,896	2,230	8,550	8,600	243	2,662	3,430	396	2,662	3,430
5,600	5,650	399	1,913	2,250	399	1,913	2,250	8,600	8,650	239	2,662	3,450	392	2,662	3,450
5,650	5,700	399	1,930	2,270	399	1,930	2,270	8,650	8,700	235	2,662	3,470	388	2,662	3,470
5,700	5,750	399	1,947	2,290	399	1,947	2,290	8,700	8,750	231	2,662	3,490	384	2,662	3,490
5,750	5,800	399	1,964	2,310	399	1,964	2,310	8,750	8,800	228	2,662	3,510	381	2,662	3,510
5,800	5,850	399	1,981	2,330	399	1,981	2,330	8,800	8,850	224	2,662	3,530	377	2,662	3,530
5,850	5,900	399	1,998	2,350	399	1,998	2,350	8,850	8,900	220	2,662	3,550	373	2,662	3,550
5,900	5,950	399	2,015	2,370	399	2,015	2,370	8,900	8,950	216	2,662	3,570	369	2,662	3,570
5,950	6,000	399	2,032	2,390	399	2,032	2,390	8,950	9,000	212	2,662	3,590	365	2,662	3,590
6,000	6,050	399	2,049	2,410	399	2,049	2,410	9,000	9,050	208	2,662	3,610	361	2,662	3,610
6,050	6,100	399	2,066	2,430	399	2,066	2,430	9,050	9,100	205	2,662	3,630	358	2,662	3,630
6,100	6,150	399	2,083	2,450	399	2,083	2,450	9,100	9,150	201	2,662	3,650	354	2,662	3,650
6,150	6,200	399	2,100	2,470	399	2,100	2,470	9,150	9,200	197	2,662	3,670	350	2,662	3,670
6,200	6,250	399	2,117	2,490	399	2,117	2,490	9,200	9,250	193	2,662	3,690	346	2,662	3,690
6,250	6,300	399	2,134	2,510	399	2,134	2,510	9,250	9,300	189	2,662	3,710	342	2,662	3,710
6,300	6,350	399	2,151	2,530	399	2,151	2,530	9,300	9,350	186	2,662	3,730	339	2,662	3,730
6,350	6,400	399	2,168	2,550	399	2,168	2,550	9,350	9,400	182	2,662	3,750	335	2,662	3,750
6,400	6,450	399	2,185	2,570	399	2,185	2,570	9,400	9,450	178	2,662	3,770	331	2,662	3,770
6,450	6,500	399	2,202	2,590	399	2,202	2,590	9,450	9,500	174	2,662	3,790	327	2,662	3,790
6,500	6,550	399	2,219	2,610	399	2,219	2,610	9,500	9,550	170	2,662	3,810	323	2,662	3,810
6,550	6,600	396	2,236	2,630	399	2,236	2,630	9,550	9,600	166	2,662	3,830	319	2,662	3,830
6,600	6,650	392	2,253	2,650	399	2,253	2,650	9,600	9,650	163	2,662	3,850	316	2,662	3,850
6,650	6,700	388	2,270	2,670	399	2,270	2,670	9,650	9,700	159	2,662	3,870	312	2,662	3,870
6,700	6,750	384	2,287	2,690	399	2,287	2,690	9,700	9,750	155	2,662	3,890	308	2,662	3,890
6,750	6,800	381	2,304	2,710	399	2,304	2,710	9,750	9,800	151	2,662	3,910	304	2,662	3,910
6,800	6,850	377	2,321	2,730	399	2,321	2,730	9,800	9,850	147	2,662	3,930	300	2,662	3,930
6,850	6,900	373	2,338	2,750	399	2,338	2,750	9,850	9,900	143	2,662	3,950	296	2,662	3,950
6,900	6,950	369	2,355	2,770	399	2,355	2,770	9,900	9,950	140	2,662	3,970	293	2,662	3,970
6,950	7,000	365	2,372	2,790	399	2,372	2,790	9,950	10,000	136	2,662	3,990	289	2,662	3,990
7,000	7,050	361	2,389	2,810	399	2,389	2,810	10,000	10,050	132	2,662	4,010	285	2,662	4,010
7,050	7,100	358	2,406	2,830	399	2,406	2,830	10,050	10,100	128	2,662	4,030	281	2,662	4,030
7,100	7,150	354	2,423	2,850	399	2,423	2,850	10,100	10,150	124	2,662	4,050	277	2,662	4,050
7,150	7,200	350	2,440	2,870	399	2,440	2,870	10,150	10,200	120	2,662	4,070	273	2,662	4,070
7,200	7,250	346	2,457	2,890	399	2,457	2,890	10,200	10,250	117	2,662	4,090	270	2,662	4,090
7,250	7,300	342	2,474	2,910	399	2,474	2,910	10,250	10,300	113	2,662	4,110	266	2,662	4,110
7,300	7,350	339	2,491	2,930	399	2,491	2,930	10,300	10,350	109	2,662	4,130	262	2,662	4,130
7,350	7,400	335	2,508	2,950	399	2,508	2,950	10,350	10,400	105	2,662	4,150	258	2,662	4,150
7,400	7,450	331	2,525	2,970	399	2,525	2,970	10,400	10,450	101	2,662	4,170	254	2,662	4,170
7,450	7,500	327	2,542	2,990	399	2,542	2,990	10,450	10,500	98	2,662	4,190	251	2,662	4,190
7,500	7,550	323	2,559	3,010	399	2,559	3,010	10,500	10,550	94	2,662	4,210	247	2,662	4,210
7,550	7,600	319	2,576	3,030	399	2,576	3,030	10,550	10,600	90	2,662	4,230	243	2,662	4,230
7,600	7,650	316	2,593	3,050	399	2,593	3,050	10,600	10,650	86	2,662	4,250	239	2,662	4,250
7,650	7,700	312	2,610	3,070	399	2,610	3,070	10,650	10,700	82	2,662	4,270	235	2,662	4,270
7,700	7,750	308	2,627	3,090	399	2,627	3,090	10,700	10,750	78	2,662	4,290	231	2,662	4,290
7,750	7,800	304	2,644	3,110	399	2,644	3,110	10,750	10,800	75	2,662	4,310	228	2,662	4,310
7,800	7,850	300	2,662	3,130	399	2,662	3,130	10,800	10,850	71	2,662	4,330	224	2,662	4,330
7,850	7,900	296	2,662	3,150	399	2,662	3,150	10,850	10,900	67	2,662	4,350	220	2,662	4,350
7,900	7,950	293	2,662	3,170	399	2,662	3,170	10,900	10,950	63	2,662	4,370	216	2,662	4,370
7,950	8,000	289	2,662	3,190	399	2,662	3,190	10,950	11,000	59	2,662	4,390	212	2,662	4,390
8,000	8,050	285	2,662	3,210	399	2,662	3,210	11,000	11,050	55	2,662	4,400	208	2,662	4,400
8,050	8,100	281	2,662	3,230	399	2,662	3,230	11,050	11,100	52	2,662	4,400	205	2,662	4,400
8,100	8,150	277	2,662	3,250	399	2,662	3,250	11,100	11,150	48	2,662	4,400	201	2,662	4,400
8,150	8,200	273	2,662	3,270	399	2,662	3,270	11,150	11,200	44	2,662	4,400	197	2,662	4,400
8,200	8,250	270	2,662	3,290	399	2,662	3,290	11,200	11,250	40	2,662	4,400	193	2,662	4,400
8,250	8,300	266	2,662	3,310	399	2,662	3,310	11,250	11,300	36	2,662	4,400	189	2,662	4,400
8,300	8,350	262	2,662	3,330	399	2,662	3,330	11,300	11,350	33	2,662	4,400	186	2,662	4,400
8,350	8,400	258	2,662	3,350	399	2,662	3,350	11,350	11,400	29	2,662	4,400	182	2,662	4,400
8,400	8,450	254	2,662	3,370	399	2,662	3,370	11,400	11,450	25	2,662	4,400	178	2,662	4,400
8,450	8,500	251	2,662	3,390	399	2,662	3,390	11,450	11,500	21	2,662	4,400	174	2,662	4,400

2005 Ea	rned Inco	ne Cr	edit (E	IC) Tal	ble—(Continu	ıed	(Caution	n. This is n	ot a t	ax tab	le.)			
		0		nd your filir	_					0: :		nd your fili			
looking up	ount you are o from the	or quali	fying wide	ousehold, ow(er) and	1	ed filing jo ave—	intly and	looking up		or qual	ifying wide	ousehold, ow(er) and	you ha	d filing joir	ntly and
workshee	t is—	you hav No children	One	Two	No childre	One child	Two	worksheet	is—	you hav No childrer	One	Two children	No children	One	Two
At least	But less than		children		our credit	children is-	At least	But less than		n child 'our cred			child cur credit	children is—	
11,500 11,550 11,600 11,650 11,700	11,550 11,600 11,650 11,700 11,750	17 13 10 6 2	2,662 2,662 2,662 2,662 2,662	4,400 4,400 4,400 4,400 4,400	170 166 163 159 155	2,662 2,662 2,662 2,662 2,662	4,400 4,400 4,400 4,400 4,400	15,100 15,150 15,200 15,250 15,300	15,150 15,200 15,250 15,300 15,350	0 0 0 0	2,542 2,534 2,526 2,518 2,510	4,241 4,230 4,220 4,209 4,199	0 0 0 0	2,662 2,662 2,662 2,662 2,662	4,400 4,400 4,400 4,400 4,400
11,750 11,800 11,850 11,900 11,950	11,800 11,850 11,900 11,950 12,000	0 0 0 0	2,662 2,662 2,662 2,662 2,662	4,400 4,400 4,400 4,400 4,400	151 147 143 140 136	2,662 2,662 2,662 2,662 2,662	4,400 4,400 4,400 4,400 4,400	15,350 15,400 15,450 15,500 15,550	15,400 15,450 15,500 15,550 15,600	0 0 0 0	2,502 2,494 2,486 2,478 2,470	4,188 4,178 4,167 4,157 4,146	0 0 0 0	2,662 2,662 2,662 2,662 2,662	4,400 4,400 4,400 4,400 4,400
12,000 12,050 12,100 12,150 12,200	12,050 12,100 12,150 12,200 12,250	0 0 0 0	2,662 2,662 2,662 2,662 2,662	4,400 4,400 4,400 4,400 4,400	132 128 124 120 117	2,662 2,662 2,662 2,662 2,662	4,400 4,400 4,400 4,400 4,400	15,600 15,650 15,700 15,750 15,800	15,650 15,700 15,750 15,800 15,850	0 0 0 0	2,462 2,454 2,446 2,438 2,430	4,136 4,125 4,115 4,104 4,094	0 0 0 0	2,662 2,662 2,662 2,662 2,662	4,400 4,400 4,400 4,400 4,400
12,250 12,300 12,350 12,400 12,450	12,300 12,350 12,400 12,450 12,500	0 0 0 0	2,662 2,662 2,662 2,662 2,662	4,400 4,400 4,400 4,400 4,400	113 109 105 101 98	2,662 2,662 2,662 2,662 2,662	4,400 4,400 4,400 4,400 4,400	15,850 15,900 15,950 16,000 16,050	15,900 15,950 16,000 16,050 16,100	0 0 0 0	2,422 2,414 2,406 2,398 2,390	4,083 4,073 4,062 4,051 4,041	0 0 0 0	2,662 2,662 2,662 2,662 2,662	4,400 4,400 4,400 4,400 4,400
12,500 12,550 12,600 12,650 12,700	12,550 12,600 12,650 12,700 12,750	0 0 0 0	2,662 2,662 2,662 2,662 2,662	4,400 4,400 4,400 4,400 4,400	94 90 86 82 78	2,662 2,662 2,662 2,662 2,662	4,400 4,400 4,400 4,400 4,400	16,100 16,150 16,200 16,250 16,300	16,150 16,200 16,250 16,300 16,350	0 0 0 0	2,382 2,374 2,366 2,358 2,350	4,030 4,020 4,009 3,999 3,988	0 0 0 0	2,662 2,662 2,662 2,662 2,662	4,400 4,400 4,400 4,400 4,400
12,750 12,800 12,850 12,900 12,950	12,800 12,850 12,900 12,950 13,000	0 0 0 0	2,662 2,662 2,662 2,662 2,662	4,400 4,400 4,400 4,400 4,400	75 71 67 63 59	2,662 2,662 2,662 2,662 2,662	4,400 4,400 4,400 4,400 4,400	16,350 16,400 16,450 16,500 16,550	16,400 16,450 16,500 16,550 16,600	0 0 0 0	2,342 2,334 2,326 2,318 2,310	3,978 3,967 3,957 3,946 3,936	0 0 0 0	2,662 2,653 2,645 2,637 2,629	4,400 4,388 4,378 4,367 4,357
13,000 13,050 13,100 13,150 13,200	13,050 13,100 13,150 13,200 13,250	0 0 0 0	2,662 2,662 2,662 2,662 2,662	4,400 4,400 4,400 4,400 4,400	55 52 48 44 40	2,662 2,662 2,662 2,662 2,662	4,400 4,400 4,400 4,400 4,400	16,600 16,650 16,700 16,750 16,800	16,650 16,700 16,750 16,800 16,850	0 0 0 0	2,302 2,294 2,286 2,278 2,270	3,925 3,915 3,904 3,894 3,883	0 0 0 0	2,621 2,613 2,605 2,597 2,589	4,346 4,336 4,325 4,315 4,304
13,250 13,300 13,350 13,400 13,450	13,300 13,350 13,400 13,450 13,500	0 0 0 0	2,662 2,662 2,662 2,662 2,662	4,400 4,400 4,400 4,400 4,400	36 33 29 25 21	2,662 2,662 2,662 2,662 2,662	4,400 4,400 4,400 4,400 4,400	16,850 16,900 16,950 17,000 17,050	16,900 16,950 17,000 17,050 17,100	0 0 0 0	2,262 2,254 2,246 2,238 2,230	3,872 3,862 3,851 3,841 3,830	0 0 0 0	2,582 2,574 2,566 2,558 2,550	4,294 4,283 4,273 4,262 4,252
13,500 13,550 13,600 13,650 13,700	13,550 13,600 13,650 13,700 13,750	0 0 0 0	2,662 2,662 2,662 2,662 2,662	4,400 4,400 4,400 4,400 4,400	17 13 10 6 2	2,662 2,662 2,662 2,662 2,662	4,400 4,400 4,400 4,400 4,400	17,100 17,150 17,200 17,250 17,300	17,150 17,200 17,250 17,300 17,350	0 0 0 0	2,222 2,214 2,206 2,198 2,190	3,820 3,809 3,799 3,788 3,778	0 0 0 0	2,542 2,534 2,526 2,518 2,510	4,241 4,230 4,220 4,209 4,199
13,750 14,400 14,450 14,500 14,550	14,400 14,450 14,500 14,550 14,600	0 0 0 0	2,662 2,653 2,645 2,637 2,629	4,400 4,388 4,378 4,367 4,357	0 0 0 0	2,662 2,662 2,662 2,662 2,662	4,400 4,400 4,400 4,400 4,400	17,350 17,400 17,450 17,500 17,550	17,400 17,450 17,500 17,550 17,600	0 0 0 0	2,182 2,174 2,166 2,158 2,150	3,767 3,757 3,746 3,736 3,725	0 0 0 0	2,502 2,494 2,486 2,478 2,470	4,188 4,178 4,167 4,157 4,146
14,600 14,650 14,700 14,750 14,800	14,650 14,700 14,750 14,800 14,850	0 0 0 0	2,621 2,613 2,605 2,597 2,589	4,346 4,336 4,325 4,315 4,304	0 0 0 0	2,662 2,662 2,662 2,662 2,662	4,400 4,400 4,400 4,400 4,400	17,600 17,650 17,700 17,750 17,800	17,650 17,700 17,750 17,800 17,850	0 0 0 0	2,142 2,134 2,126 2,118 2,110	3,714 3,704 3,693 3,683 3,672	0 0 0 0	2,462 2,454 2,446 2,438 2,430	4,136 4,125 4,115 4,104 4,094
14,850 14,900 14,950 15,000 15,050	14,900 14,950 15,000 15,050 15,100	0 0 0 0	2,582 2,574 2,566 2,558 2,550	4,294 4,283 4,273 4,262 4,252	0 0 0 0	2,662 2,662 2,662 2,662 2,662	4,400 4,400 4,400 4,400 4,400	17,850 17,900 17,950 18,000 18,050	17,900 17,950 18,000 18,050 18,100	0 0 0 0	2,102 2,094 2,086 2,078 2,070	3,662 3,651 3,641 3,630 3,620	0 0 0 0	2,422 2,414 2,406 2,398 2,390	4,083 4,073 4,062 4,051 4,041

2005 Ea	rned Incor	ne Cı	redit (E	IC) Tal	ble—(Continu	ıed	(Cautio	n. This is r	ot a t	ax tab	le.)			
				d your fili	_							nd your fili			
If the amo looking up workshee		or qual		ow(er) and	you h		,	If the amore looking up worksheet		or quali	fying wido /e—	ousehold, ow(er) and	you h		•
		No childre	One child	Two children	No childrer	One child	Two children			No children	One child	Two children	No childrer	One child	Two children
At least	But less than	Your credit is— 0 2,062 3,609			Yo	our credit	is—	At least	But less than	Y	our credi	it is—	Y	our credi	t is—
18,100 18,150 18,200 18,250 18,300	18,150 18,200 18,250 18,300 18,350	0 0 0 0	2,062 2,054 2,046 2,038 2,030	3,609 3,599 3,588 3,578 3,567	0 0 0 0	2,382 2,374 2,366 2,358 2,350	4,030 4,020 4,009 3,999 3,988	21,100 21,150 21,200 21,250 21,300	21,150 21,200 21,250 21,300 21,350	0 0 0 0	1,583 1,575 1,567 1,559 1,551	2,977 2,967 2,956 2,946 2,935	0 0 0 0	1,902 1,894 1,886 1,878 1,870	3,399 3,388 3,378 3,367 3,356
18,350 18,400 18,450 18,500 18,550	18,400 18,450 18,500 18,550 18,600	0 0 0 0	2,022 2,014 2,006 1,998 1,990	3,557 3,546 3,535 3,525 3,514	0 0 0 0	2,342 2,334 2,326 2,318 2,310	3,978 3,967 3,957 3,946 3,936	21,350 21,400 21,450 21,500 21,550	21,400 21,450 21,500 21,550 21,600	0 0 0 0	1,543 1,535 1,527 1,519 1,511	2,925 2,914 2,904 2,893 2,883	0 0 0 0	1,862 1,854 1,846 1,838 1,830	3,346 3,335 3,325 3,314 3,304
18,600 18,650 18,700 18,750 18,800	18,650 18,700 18,750 18,800 18,850	0 0 0 0	1,982 1,974 1,966 1,958 1,950	3,504 3,493 3,483 3,472 3,462	0 0 0 0	2,302 2,294 2,286 2,278 2,270	3,925 3,915 3,904 3,894 3,883	21,600 21,650 21,700 21,750 21,800	21,650 21,700 21,750 21,800 21,850	0 0 0 0	1,503 1,495 1,487 1,479 1,471	2,872 2,862 2,851 2,841 2,830	0 0 0 0	1,822 1,814 1,806 1,798 1,790	3,293 3,283 3,272 3,262 3,251
18,850 18,900 18,950 19,000 19,050	18,900 18,950 19,000 19,050 19,100	0 0 0 0	1,942 1,934 1,926 1,918 1,910	3,451 3,441 3,430 3,420 3,409	0 0 0 0	2,262 2,254 2,246 2,238 2,230	3,872 3,862 3,851 3,841 3,830	21,850 21,900 21,950 22,000 22,050	21,900 21,950 22,000 22,050 22,100	0 0 0 0	1,463 1,455 1,447 1,439 1,431	2,819 2,809 2,798 2,788 2,777	0 0 0 0	1,783 1,775 1,767 1,759 1,751	3,241 3,230 3,220 3,209 3,199
19,100 19,150 19,200 19,250 19,300	19,150 19,200 19,250 19,300 19,350	0 0 0 0	1,902 1,894 1,886 1,878 1,870	3,399 3,388 3,378 3,367 3,356	0 0 0 0	2,222 2,214 2,206 2,198 2,190	3,820 3,809 3,799 3,788 3,778	22,100 22,150 22,200 22,250 22,300	22,150 22,200 22,250 22,300 22,350	0 0 0 0	1,423 1,415 1,407 1,399 1,391	2,767 2,756 2,746 2,735 2,725	0 0 0 0	1,743 1,735 1,727 1,719 1,711	3,188 3,177 3,167 3,156 3,146
19,350 19,400 19,450 19,500 19,550	19,400 19,450 19,500 19,550 19,600	0 0 0 0	1,862 1,854 1,846 1,838 1,830	3,346 3,335 3,325 3,314 3,304	0 0 0 0	2,182 2,174 2,166 2,158 2,150	3,767 3,757 3,746 3,736 3,725	22,350 22,400 22,450 22,500 22,550	22,400 22,450 22,500 22,550 22,600	0 0 0 0	1,383 1,375 1,367 1,359 1,351	2,714 2,704 2,693 2,683 2,672	0 0 0 0	1,703 1,695 1,687 1,679 1,671	3,135 3,125 3,114 3,104 3,093
19,600 19,650 19,700 19,750 19,800	19,650 19,700 19,750 19,800 19,850	0 0 0 0	1,822 1,814 1,806 1,798 1,790	3,293 3,283 3,272 3,262 3,251	0 0 0 0	2,142 2,134 2,126 2,118 2,110	3,714 3,704 3,693 3,683 3,672	22,600 22,650 22,700 22,750 22,800	22,650 22,700 22,750 22,800 22,850	0 0 0 0	1,343 1,335 1,327 1,319 1,311	2,661 2,651 2,640 2,630 2,619	0 0 0 0	1,663 1,655 1,647 1,639 1,631	3,083 3,072 3,062 3,051 3,041
19,850 19,900 19,950 20,000 20,050	19,900 19,950 20,000 20,050 20,100	0 0 0 0	1,783 1,775 1,767 1,759 1,751	3,241 3,230 3,220 3,209 3,199	0 0 0 0	2,102 2,094 2,086 2,078 2,070	3,662 3,651 3,641 3,630 3,620	22,850 22,900 22,950 23,000 23,050	22,900 22,950 23,000 23,050 23,100	0 0 0 0	1,303 1,295 1,287 1,279 1,271	2,609 2,598 2,588 2,577 2,567	0 0 0 0	1,623 1,615 1,607 1,599 1,591	3,030 3,020 3,009 2,998 2,988
20,100 20,150 20,200 20,250 20,300	20,150 20,200 20,250 20,300 20,350	0 0 0 0	1,743 1,735 1,727 1,719 1,711	3,188 3,177 3,167 3,156 3,146	0 0 0 0	2,062 2,054 2,046 2,038 2,030	3,609 3,599 3,588 3,578 3,567	23,100 23,150 23,200 23,250 23,300	23,150 23,200 23,250 23,300 23,350	0 0 0 0	1,263 1,255 1,247 1,239 1,231	2,556 2,546 2,535 2,525 2,514	0 0 0 0	1,583 1,575 1,567 1,559 1,551	2,977 2,967 2,956 2,946 2,935
20,350 20,400 20,450 20,500 20,550	20,400 20,450 20,500 20,550 20,600	0 0 0 0	1,703 1,695 1,687 1,679 1,671	3,135 3,125 3,114 3,104 3,093	0 0 0 0	2,022 2,014 2,006 1,998 1,990	3,557 3,546 3,535 3,525 3,514	23,350 23,400 23,450 23,500 23,550	23,400 23,450 23,500 23,550 23,600	0 0 0 0	1,223 1,215 1,207 1,199 1,191	2,504 2,493 2,482 2,472 2,461	0 0 0 0	1,543 1,535 1,527 1,519 1,511	2,925 2,914 2,904 2,893 2,883
20,600 20,650 20,700 20,750 20,800	20,650 20,700 20,750 20,800 20,850	0 0 0 0	1,663 1,655 1,647 1,639 1,631	3,083 3,072 3,062 3,051 3,041	0 0 0 0	1,982 1,974 1,966 1,958 1,950	3,504 3,493 3,483 3,472 3,462	23,600 23,650 23,700 23,750 23,800	23,650 23,700 23,750 23,800 23,850	0 0 0 0	1,183 1,175 1,167 1,159 1,151	2,451 2,440 2,430 2,419 2,409	0 0 0 0	1,503 1,495 1,487 1,479 1,471	2,872 2,862 2,851 2,841 2,830
20,850 20,900 20,950 21,000 21,050	20,900 20,950 21,000 21,050 21,100	0 0 0 0	1,623 1,615 1,607 1,599 1,591	3,030 3,020 3,009 2,998 2,988	0 0 0 0	1,942 1,934 1,926 1,918 1,910	3,451 3,441 3,430 3,420 3,409	23,850 23,900 23,950 24,000 24,050	23,900 23,950 24,000 24,050 24,100	0 0 0 0	1,143 1,135 1,127 1,119 1,111	2,398 2,388 2,377 2,367 2,356	0 0 0 0	1,463 1,455 1,447 1,439 1,431	2,819 2,809 2,798 2,788 2,777

2005 Ea	rned Inco	ne Cr	edit (E	IC) Tal	ble—(Continu	ıed	(Cautio	n. This is r	ot a ta	x tab	le.)			
	ount you are o from the t is—	or quali	head of he fying wido re—	w(er) and	Marrie you h	ed filing jo ave—	·	If the amo looking up worksheet		or qualify you have	ead of h ving wido	ousehold, ow(er) and	you hav	filing joi 'e—	intly and
		No children	-	Two children	No childrer		Two children			No children	One child	Two children		One child	Two
24,100 24,150 24,200 24,250 24,300	24,150 24,200 24,250 24,300 24,350	0 0 0 0	1,103 1,095 1,087 1,079 1,071	2,346 2,335 2,325 2,314 2,303	0 0 0 0 0	1,423 1,415 1,407 1,399 1,391	2,767 2,756 2,746 2,735 2,725	27,100 27,150 27,200 27,250 27,300	27,150 27,200 27,250 27,300 27,350	0 0 0 0 0	624 616 608 600 592	1,714 1,703 1,693 1,682 1,672	0 0 0 0 0	944 936 928 920 912	2,135 2,124 2,114 2,103 2,093
24,350 24,400 24,450 24,500 24,550	24,400 24,450 24,500 24,550 24,600	0 0 0 0	1,063 1,055 1,047 1,039 1,031	2,293 2,282 2,272 2,261 2,251	0 0 0 0	1,383 1,375 1,367 1,359 1,351	2,714 2,704 2,693 2,683 2,672	27,350 27,400 27,450 27,500 27,550	27,400 27,450 27,500 27,550 27,600	0 0 0 0	584 576 568 560 552	1,661 1,651 1,640 1,630 1,619	0 0 0 0	904 896 888 880 872	2,082 2,072 2,061 2,051 2,040
24,600 24,650 24,700 24,750 24,800	24,650 24,700 24,750 24,800 24,850	0 0 0 0	1,023 1,015 1,007 999 991	2,240 2,230 2,219 2,209 2,198	0 0 0 0	1,343 1,335 1,327 1,319 1,311	2,661 2,651 2,640 2,630 2,619	27,600 27,650 27,700 27,750 27,800	27,650 27,700 27,750 27,800 27,850	0 0 0 0	544 536 528 520 512	1,608 1,598 1,587 1,577 1,566	0 0 0 0	864 856 848 840 832	2,030 2,019 2,009 1,998 1,988
24,850 24,900 24,950 25,000 25,050	24,900 24,950 25,000 25,050 25,100	0 0 0 0	984 976 968 960 952	2,188 2,177 2,167 2,156 2,146	0 0 0 0	1,303 1,295 1,287 1,279 1,271	2,609 2,598 2,588 2,577 2,567	27,850 27,900 27,950 28,000 28,050	27,900 27,950 28,000 28,050 28,100	0 0 0 0	504 496 488 480 472	1,556 1,545 1,535 1,524 1,514	0 0 0 0	824 816 808 800 792	1,977 1,967 1,956 1,945 1,935
25,100 25,150 25,200 25,250 25,300	25,150 25,200 25,250 25,300 25,350	0 0 0 0	944 936 928 920 912	2,135 2,124 2,114 2,103 2,093	0 0 0 0	1,263 1,255 1,247 1,239 1,231	2,556 2,546 2,535 2,525 2,514	28,100 28,150 28,200 28,250 28,300	28,150 28,200 28,250 28,300 28,350	0 0 0 0	464 456 448 440 432	1,503 1,493 1,482 1,472 1,461	0 0 0 0	784 776 768 760 752	1,924 1,914 1,903 1,893 1,882
25,350 25,400 25,450 25,500 25,550	25,400 25,450 25,500 25,550 25,600	0 0 0 0	904 896 888 880 872	2,082 2,072 2,061 2,051 2,040	0 0 0 0	1,223 1,215 1,207 1,199 1,191	2,504 2,493 2,482 2,472 2,461	28,350 28,400 28,450 28,500 28,550	28,400 28,450 28,500 28,550 28,600	0 0 0 0	424 416 408 400 392	1,451 1,440 1,429 1,419 1,408	0 0 0 0	744 736 728 720 712	1,872 1,861 1,851 1,840 1,830
25,600 25,650 25,700 25,750 25,800	25,650 25,700 25,750 25,800 25,850	0 0 0 0	864 856 848 840 832	2,030 2,019 2,009 1,998 1,988	0 0 0 0	1,183 1,175 1,167 1,159 1,151	2,451 2,440 2,430 2,419 2,409	28,600 28,650 28,700 28,750 28,800	28,650 28,700 28,750 28,800 28,850	0 0 0 0	384 376 368 360 352	1,398 1,387 1,377 1,366 1,356	0 0 0 0	704 696 688 680 672	1,819 1,809 1,798 1,788 1,777
25,850 25,900 25,950 26,000 26,050	25,900 25,950 26,000 26,050 26,100	0 0 0 0 0	824 816 808 800 792	1,977 1,967 1,956 1,945 1,935	0 0 0 0	1,143 1,135 1,127 1,119 1,111	2,398 2,388 2,377 2,367 2,356	28,850 28,900 28,950 29,000 29,050	28,900 28,950 29,000 29,050 29,100	0 0 0 0	344 336 328 320 312	1,345 1,335 1,324 1,314 1,303	0 0 0 0	664 656 648 640 632	1,766 1,756 1,745 1,735 1,724
26,100 26,150 26,200 26,250 26,300	26,150 26,200 26,250 26,300 26,350	0 0 0 0	784 776 768 760 752	1,924 1,914 1,903 1,893 1,882	0 0 0 0	1,103 1,095 1,087 1,079 1,071	2,346 2,335 2,325 2,314 2,303	29,100 29,150 29,200 29,250 29,300	29,150 29,200 29,250 29,300 29,350	0 0 0 0	304 296 288 280 272	1,293 1,282 1,272 1,261 1,250	0 0 0 0	624 616 608 600 592	1,714 1,703 1,693 1,682 1,672
26,350 26,400 26,450 26,500 26,550	26,400 26,450 26,500 26,550 26,600	0 0 0 0	744 736 728 720 712	1,872 1,861 1,851 1,840 1,830	0 0 0 0	1,063 1,055 1,047 1,039 1,031	2,293 2,282 2,272 2,261 2,251	29,350 29,400 29,450 29,500 29,550	29,400 29,450 29,500 29,550 29,600	0 0 0 0	264 256 248 240 232	1,240 1,229 1,219 1,208 1,198	0 0 0 0	584 576 568 560 552	1,661 1,651 1,640 1,630 1,619
26,600 26,650 26,700 26,750 26,800	26,650 26,700 26,750 26,800 26,850	0 0 0 0	704 696 688 680 672	1,819 1,809 1,798 1,788 1,777	0 0 0 0	1,023 1,015 1,007 999 991	2,240 2,230 2,219 2,209 2,198	29,600 29,650 29,700 29,750 29,800	29,650 29,700 29,750 29,800 29,850	0 0 0 0	224 216 208 200 192	1,187 1,177 1,166 1,156 1,145	0 0 0 0	544 536 528 520 512	1,608 1,598 1,587 1,577 1,566
26,850 26,900 26,950 27,000 27,050	26,900 26,950 27,000 27,050 27,100	0 0 0 0	664 656 648 640 632	1,766 1,756 1,745 1,735 1,724	0 0 0 0	984 976 968 960 952	2,188 2,177 2,167 2,156 2,146	29,850 29,900 29,950 30,000 30,050	29,900 29,950 30,000 30,050 30,100	0 0 0 0	185 177 169 161 153	1,135 1,124 1,114 1,103 1,093	0 0 0 0	504 496 488 480 472	1,556 1,545 1,535 1,524 1,514

	rned Inco							·	n. This is r				ng status is	s—	
	ount you are o from the t is—	or qualifying widow(er) and you hav you have— No One Two No					intly and	If the amou looking up worksheet		Single, he or qualify you have-	ead of he ing wido	ousehold, ow(er) and	Married you hav	filing joi /e—	
		No One Two			No children	One child	Two children			No children	One child	Two children	No children	One child	Two children
At least	But less than	You	r credit	is—	You	r credit	is—	At least	But less than		ur credi	t is—	You	ur credit	is—
30,100 30,150 30,200 30,250 30,300	30,150 30,200 30,250 30,300 30,350	0 0 0 0	145 137 129 121 113	1,082 1,071 1,061 1,050 1,040	0 0 0 0	464 456 448 440 432	1,503 1,493 1,482 1,472 1,461	33,100 33,150 33,200 33,250 33,300	33,150 33,200 33,250 33,300 33,350	0 0 0 0	0 0 0 0	450 440 429 419 408	0 0 0 0	0 0 0 0	871 861 850 840 829
30,350 30,400 30,450 30,500 30,550	30,400 30,450 30,500 30,550 30,600	0 0 0 0	105 97 89 81 73	1,029 1,019 1,008 998 987	0 0 0 0	424 416 408 400 392	1,451 1,440 1,429 1,419 1,408	33,350 33,400 33,450 33,500 33,550	33,400 33,450 33,500 33,550 33,600	0 0 0 0	0 0 0 0	398 387 376 366 355	0 0 0 0	0 0 0 0	819 808 798 787 777
30,600 30,650 30,700 30,750 30,800	30,650 30,700 30,750 30,800 30,850	0 0 0 0	65 57 49 41 33	977 966 956 945 935	0 0 0 0	384 376 368 360 352	1,398 1,387 1,377 1,366 1,356	33,600 33,650 33,700 33,750 33,800	33,650 33,700 33,750 33,800 33,850	0 0 0 0	0 0 0 0	345 334 324 313 303	0 0 0 0	0 0 0 0	766 756 745 735 724
30,850 30,900 30,950 31,000 31,050	30,900 30,950 31,000 31,050 31,100	0 0 0 0	25 17 9 * 0	924 914 903 892 882	0 0 0 0	344 336 328 320 312	1,345 1,335 1,324 1,314 1,303	33,850 33,900 33,950 34,000 34,050	33,900 33,950 34,000 34,050 34,100	0 0 0 0	0 0 0 0	292 282 271 261 250	0 0 0 0	0 0 0 0	713 703 692 682 671
31,100 31,150 31,200 31,250 31,300	31,150 31,200 31,250 31,300 31,350	0 0 0 0	0 0 0 0	871 861 850 840 829	0 0 0 0	304 296 288 280 272	1,293 1,282 1,272 1,261 1,250	34,100 34,150 34,200 34,250 34,300	34,150 34,200 34,250 34,300 34,350	0 0 0 0	0 0 0 0	240 229 219 208 197	0 0 0 0	0 0 0 0	661 650 640 629 619
31,350 31,400 31,450 31,500 31,550	31,400 31,450 31,500 31,550 31,600	0 0 0 0	0 0 0 0	819 808 798 787 777	0 0 0 0	264 256 248 240 232	1,240 1,229 1,219 1,208 1,198	34,350 34,400 34,450 34,500 34,550	34,400 34,450 34,500 34,550 34,600	0 0 0 0	0 0 0 0	187 176 166 155 145	0 0 0 0	0 0 0 0	608 598 587 577 566
31,600 31,650 31,700 31,750 31,800	31,650 31,700 31,750 31,800 31,850	0 0 0 0	0 0 0 0	766 756 745 735 724	0 0 0 0	224 216 208 200 192	1,187 1,177 1,166 1,156 1,145	34,600 34,650 34,700 34,750 34,800	34,650 34,700 34,750 34,800 34,850	0 0 0 0	0 0 0 0	134 124 113 103 92	0 0 0 0	0 0 0 0	555 545 534 524 513
31,850 31,900 31,950 32,000 32,050	31,900 31,950 32,000 32,050 32,100	0 0 0 0	0 0 0 0	713 703 692 682 671	0 0 0 0	185 177 169 161 153	1,135 1,124 1,114 1,103 1,093	34,850 34,900 34,950 35,000 35,050	34,900 34,950 35,000 35,050 35,100	0 0 0 0	0 0 0 0	82 71 61 50 40	0 0 0 0	0 0 0 0	503 492 482 471 461
32,100 32,150 32,200 32,250 32,300	32,150 32,200 32,250 32,300 32,350	0 0 0 0	0 0 0 0	661 650 640 629 619	0 0 0 0	145 137 129 121 113	1,082 1,071 1,061 1,050 1,040	35,100 35,150 35,200 35,250 35,300	35,150 35,200 35,250 35,300 35,350	0 0 0 0	0 0 0 0	29 18 8 **	0 0 0 0	0 0 0 0	450 440 429 419 408
32,350 32,400 32,450 32,500 32,550	32,400 32,450 32,500 32,550 32,600	0 0 0 0	0 0 0 0	608 598 587 577 566	0 0 0 0	105 97 89 81 73	1,029 1,019 1,008 998 987	35,350 35,400 35,450 35,500 35,550	35,400 35,450 35,500 35,550 35,600	0 0 0 0	0 0 0 0	0 0 0 0	0 0 0 0	0 0 0 0	398 387 376 366 355
32,600 32,650 32,700 32,750 32,800	32,650 32,700 32,750 32,800 32,850	0 0 0 0	0 0 0 0	555 545 534 524 513	0 0 0 0	65 57 49 41 33	977 966 956 945 935	35,600 35,650 35,700 35,750 35,800	35,650 35,700 35,750 35,800 35,850	0 0 0 0	0 0 0 0	0 0 0 0	0 0 0 0	0 0 0 0	345 334 324 313 303
32,850 32,900 32,950 33,000 33,050	32,900 32,950 33,000 33,050 33,100	0 0 0 0	0 0 0 0	503 492 482 471 461	0 0 0 0	25 17 9 *	924 914 903 892 882	35,850 35,900 35,950 36,000 36,050	35,900 35,950 36,000 36,050 36,100	0 0 0 0	0 0 0 0	0 0 0 0	0 0 0 0	0 0 0 0	292 282 271 261 250

^{*}If the amount you are looking up from the worksheet is at least \$31,000 (\$33,000 if married filing jointly) but less than \$31,030 (\$33,030 if married filing jointly), your credit is \$2. Otherwise, you cannot take the credit.

^{**}If the amount you are looking up from the worksheet is at least \$35,250 but less than \$35,263, your credit is \$1. Otherwise, you cannot take the credit.

2005 Ea	arned Inco	me Cre	dit (El0	C) Tal	ole—Co	ontinue	ed	(Cautio	n. This is n	ot a ta	x tabl	e.)			
	ount you are p from the et is—		ead of housing widow(sehold, (er) and	Married you hav No children	filing joint e—	ly and Two children	If the amo looking up worksheet		Single, he or qualifyi you have-No children	ead of ho	ousehold, w(er) and	Married you have No children	filing join	tly and Two children
At least	But less than						_	At least	But less than	You	ur credit	is—	You	r credit i	is—
36,100 36,150 36,200 36,250 36,300 36,350 36,400 36,450 36,500 36,550	36,150 36,200 36,250 36,300 36,350 36,400 36,450 36,500 36,550 36,600	0 0 0 0 0	0 0 0 0 0	0 0 0 0 0	0 0 0 0 0	0 0 0 0 0	240 229 219 208 197 187 176 166 155 145	36,850 36,900 36,950 37,000 37,050 37,100 37,150 37,200 37,250 37,263 o	36,900 36,950 37,000 37,050 37,100 37,150 37,200 37,250 37,263 r more	0 0 0 0 0	0 0 0 0 0	0 0 0 0 0 0	0 0 0 0 0 0 0 0 0 0 0 0 0 0 0 0 0 0 0 0	0 0 0 0 0	82 71 61 50 40 29 18 8 1
36,600 36,650 36,700 36,750 36,800	36,650 36,700 36,750 36,800 36,850	0 0 0 0	0 0 0 0	0 0 0 0	0 0 0 0	0 0 0 0	134 124 113 103 92								

How To Get Tax Help

You can get help with unresolved tax issues, order free publications and forms, ask tax questions, and get more information from the IRS in several ways. By selecting the method that is best for you, you will have quick and easy access to tax help.

Contacting your Taxpayer Advocate. If you have attempted to deal with an IRS problem unsuccessfully, you should contact your Taxpayer Advocate.

The Taxpayer Advocate independently represents your interests and concerns within the IRS by protecting your rights and resolving problems that have not been fixed through normal channels. While Taxpayer Advocates cannot change the tax law or make a technical tax decision, they can clear up problems that resulted from previous contacts and ensure that your case is given a complete and impartial review.

To contact your Taxpayer Advocate:

- Call the Taxpayer Advocate toll free at 1-877-777-4778.
- Call, write, or fax the Taxpayer Advocate office in your area.
- Call 1-800-829-4059 if you are a TTY/TDD user.
- · Visit www.irs.gov/advocate.

For more information, see Publication 1546, How To Get Help With Unresolved Tax Problems (now available in Chinese, Korean, Russian, and Vietnamese, in addition to English and Spanish).

Free tax services. To find out what services are available, get Publication 910, IRS Guide to Free Tax Services. It contains a list of free tax publications and an index of tax topics. It also describes other free tax information services, including tax education and assistance programs and a list of TeleTax topics.



Internet. You can access the IRS website 24 hours a day, 7 days a week, at www.irs.gov to:

- *E-file* your return. Find out about commercial tax preparation and *e-file* services available free to eligible taxpayers.
- Check the status of your 2005 refund. Click on Where's My Refund. Be sure to wait at least 6 weeks from the date you filed your return (3 weeks if you filed electronically).
 Have your 2005 tax return available because you will need to know your social security number, your filing status, and the exact whole dollar amount of your refund.
- Download forms, instructions, and publications.
- Order IRS products online.
- Research your tax questions online.
- Search publications online by topic or keyword.
- View Internal Revenue Bulletins (IRBs) published in the last few years.
- Figure your withholding allowances using our Form W-4 calculator.
- · Sign up to receive local and national tax news by email.
- · Get information on starting and operating a small business.



Phone. Many services are available by phone.

- Ordering forms, instructions, and publications. Call 1-800-829-3676 to order currentyear forms, instructions, and publications and prior-year forms and instructions. You should receive your order within 10 days.
- Asking tax questions. Call the IRS with your tax questions at 1-800-829-1040.
- Solving problems. You can get face-to-face help solving tax problems every business day in IRS Taxpayer Assistance Centers. An employee can explain IRS letters, request adjustments to your account, or help you set up a payment plan. Call your local Taxpayer Assistance Center for an appointment. To find the number, go to www.irs.gov/localcontacts or look in the phone book under *United States Government*, Internal Revenue Service.
- TTY/TDD equipment. If you have access to TTY/TDD equipment, call 1-800-829-4059 to ask tax questions or to order forms and publications.
- *TeleTax topics*. Call 1-800-829-4477 and press 2 to listen to pre-recorded messages covering various tax topics.
- Refund information. If you would like to check the status of your 2005 refund, call 1-800-829-4477 and press 1 for automated refund information or call 1-800-829-1954. Be sure to wait at least 6 weeks from the date you filed your return (3 weeks if you filed electronically). Have your 2005 tax return available because you will need to know your social security number, your filing status, and the exact whole dollar amount of your refund.

Evaluating the quality of our telephone services. To ensure that IRS representatives give accurate, courteous, and professional answers, we use several methods to evaluate the quality of our telephone services. One method is for a second IRS representative to sometimes listen in on or record telephone calls. Another is to ask some callers to complete a short survey at the end of the call.



Walk-in. Many products and services are available on a walk-in basis.

- Products. You can walk in to many post offices, libraries, and IRS offices to pick up
 certain forms, instructions, and publications. Some IRS offices, libraries, grocery stores,
 copy centers, city and county government offices, credit unions, and office supply
 stores have a collection of products available to print from a CD-ROM or photocopy
 from reproducible proofs. Also, some IRS offices and libraries have the Internal
 Revenue Code, regulations, Internal Revenue Bulletins, and Cumulative Bulletins
 available for research purposes.
- Services. You can walk in to your local Taxpayer Assistance Center every business day for personal, face-to-face tax help. An employee can explain IRS letters, request adjustments to your tax account, or help you set up a payment plan. If you need to resolve a tax problem, have questions about how the tax law applies to your individual tax return, or you're more comfortable talking with someone in person, visit your local Taxpayer Assistance Center where you can spread out your records and talk with an IRS representative face-to-face. No appointment is necessary, but if you prefer, you can call your local Center and leave a message requesting an appointment to resolve a tax account issue. A representative will call you back within 2 business days to schedule an in-person appointment at your convenience. To find the number, go to www.irs.gov/localcontacts or look in the phone book under United States Government, Internal Revenue Service.



Mail. You can send your order for forms, instructions, and publications to the address below and receive a response within 10 business days after your request is received.

National Distribution Center P.O. Box 8903 Bloomington, IL 61702-8903



CD-ROM for tax products. You can order Publication 1796, IRS Tax Products CD-ROM, and obtain:

- A CD that is released twice so you have the latest products. The first release ships in late December and the final release ships in late February.
- Current-year forms, instructions, and publications.
- Prior-year forms, instructions, and publications.
- Tax Map: an electronic research tool and finding aid.
- Tax law frequently asked questions (FAQs).
- Tax Topics from the IRS telephone response system.
- Fill-in, print, and save features for most tax forms.
- Internal Revenue Bulletins.
- Toll-free and email technical support.

Buy the CD-ROM from National Technical Information Service (NTIS) at www.irs.gov/cdorders for \$25 (no handling fee) or call 1-877-233-6767 toll free to buy the CD-ROM for \$25 (plus a \$5 handling fee).



CD-ROM for small businesses. Publication 3207, The Small Business Resource Guide CD-ROM for 2005, has a new look and enhanced navigation features. This year's CD includes:

- Helpful information, such as how to prepare a business plan, find financing for your business, and much more.
- All the business tax forms, instructions, and publications needed to successfully manage a business.
- Tax law changes for 2005.
- IRS Tax Map to help you find forms, instructions, and publications by searching on a keyword or topic.
- Web links to various government agencies, business associations, and IRS organizations.
- "Rate the Product" survey—your opportunity to suggest changes for future editions.

An updated version of this CD is available each year in early April. You can get a free copy by calling 1-800-829-3676 or by visiting www.irs.gov/smallbiz.

Index

\mathbf{A}	Head of household (7) Married filing a joint return (7) Forms:
Adopted child (13) Adoption taxpayer identification number (ATIN) (16) Advance EIC (4, 30) Age test See: Qualifying child Alaska Permanent Fund dividends (9, 38) Alimony (11) Annuities (11) Armed forces (12, 15, 22, 24) Assistance See: Tax help	1040 (9, 38) 1040X (7) 2555 (8) 2555-EZ (8) 4029 (11) 4361 (10) 4797 (9, 38) 4868 (7) 8836 (3) 8862 (28, 29) W-5 (31, 32) Foster care payments (11) Foster child (13, 20, 22)
B	Fraud (29) Free tax services (51)
Basic Allowance for Housing (BAH) (12) Basic Allowance for Subsistence (BAS) (12)	H
C	Head of household (7) Help
Child: Birth or death of (15) Foster child (13, 20, 22) Married child (14) Child support (11) Clergy (24)	See: Tax help Home (22) Homeless (15, 22) Hurricane Katrina (3, 15, 25)
Combat zone pay (12, 24) Comments on publication (4) Community property (6, 11)	Income that is not earned income (11) Individual taxpayer identification number (ITIN) (7, 16)
D	Inmate (11) Interest income (11)
Detailed examples (33) Disability benefits (11) Disallowance of the EIC (28) Dividend income (11) Divorced parents, special rule (19)	Investment income (8) IRS can figure EIC for you (25) Kidnapped child (16)
E	M
Earned income (10, 11) Earned Income Credit (EIC) Table (44) EITC Assistant (2) Extended active duty (15, 22)	Married filing a joint return (7) Military: Combat pay (24) Nontaxable pay (12) Outside U.S. (15, 22) Minister (10, 24)
Figuring: EIC yourself (23, 26)	More information See: Tax help

Filing status:

EIC (27, 35) N SE (27) School (15) Net earnings, self-employment (10) Self-employed persons (26) Nonresident alien married to a U.S. citizen Self-employment income (10) or resident alien (7) Self-employment tax (27) Separated parents (19) Separated parents, special rule (19) Social security benefits (11) Online help: Social security number (SSN) (6, 16) EITC Assistant (2) Statutory employee (10, 27) Strike benefits (10) Student (15) Parents, divorced or separated (19) Suggestions for publication (4) Divorced parents (19) Passive activity (9, 38) Pensions (11) Tax help (51) Prisoner (11) Taxpayer Advocate (51) **Publications** Taxpayer identification number: See: Tax help Adoption taxpayer identification number (ATIN) (16) Individual taxpayer identification number (ITIN) (7, 16) Qualifying child: Age test (13, 14) Social security number (SSN) (6, 16) Tips, wages, and salaries (10) Home (15) Of another person (20) TTY/TDD information (51) Permanently and totally disabled (15) U Relationship test (13) Residency test (13, 15) United States (15) Unemployment compensation (11) United States (15, 22) R Railroad retirement benefits (11) Relationship test Veterans' benefits (11) See: Qualifying child Residency test See: Qualifying child Wages, salaries, and tips (10)

Salaries, wages, and tips (10)

Schedules:

C or C-EZ (10) E (9, 38) Welfare benefits (11)

Worksheet 1 (9)

Workfare payments (11)

Workers' compensation benefits (11)

EIC Eligibility Checklist

You may claim the EIC if you answer "Yes" to all the following questions.*				
1.	Is your AGI less than:	Yes	No	
	 \$11,750 (\$13,750 for married filing jointly) if you do not have a qualifying child, \$31,030 (\$33,030 for married filing jointly) if you have one qualifying child, or \$35,263 (\$37,263 for married filing jointly) if you have more than one qualifying child? (See <i>Rule 1</i>.) 			
2.	Do you, your spouse, and your qualifying child each have a valid SSN? (See Rule 2.)			
3.	Is your filing status married filing jointly, head of household, qualifying widow(er), or single? (See <i>Rule 3.</i>) Caution: If you are a nonresident alien, answer "Yes" only if your filing status is married filing jointly and you are married to a U.S. citizen or resident alien. (See <i>Rule 4.</i>)			
4.	Answer "Yes" if you are not filing Form 2555 or Form 2555-EZ. Otherwise, answer "No." (See <i>Rule 5.</i>)			
5.	Is your investment income \$2,700 or less? (See Rule 6.)			
6.	Is your total earned income at least \$1 but less than:			
	 \$11,750 (\$13,750 for married filing jointly) if you do not have a qualifying child, \$31,030 (\$33,030 for married filing jointly) if you have one qualifying child, or \$35,263 (\$37,263 for married filing jointly) if you have more than one qualifying child? (See <i>Rules 7</i> and <i>15</i>.) 			
7.	Answer "Yes" if you (and your spouse if filing a joint return) are not a qualifying child of another person. Otherwise, answer "No." (See <i>Rules 10</i> and <i>13</i> .)			
STOP: If you have a qualifying child, answer questions 8 and 9 and skip 10-12. If you do not have a qualifying child, skip questions 8 and 9 and answer 10-12.*				
8.	Does your child meet the age, residency, and relationship tests for a qualifying child? (See <i>Rule 8.</i>)			
9.	Is your child a qualifying child only for you? Answer "Yes" if your qualifying child also meets the tests to be a qualifying child of another person, but the other person is not claiming any child-related tax benefits using that child. Answer "No" if you do not know whether the other person is claiming any child-related tax benefits using that child.			
10.	Were you (or your spouse if filing a joint return) at least age 25 but under age 65 at the end of 2005? (See <i>Rule 11</i> .)			
11.	Answer "Yes" if you (and your spouse if filing a joint return) cannot be claimed as a dependent on anyone else's return. Answer "No" if you (or your spouse if filing a joint return) can be claimed as a dependent on someone else's return. (See <i>Rule 12</i> .)			
12.	Was your main home (and your spouse's if filing a joint return) in the United States for more than half the year? (See <i>Rule 14</i> .)			
*PERSONS WITH A QUALIFYING CHILD: If you answered "Yes" to questions 1 through 9, you can claim the EIC. Remember to fill out Schedule EIC and attach it to your Form 1040 or Form 1040A. You cannot use Form 1040EZ. If you answered "Yes" to questions 1 through 8 and "No" to question 9, see Rule 9 to help you determine whether you can claim the EIC. If you answered "Yes" to questions 1 through 7 and "No" to question 8, answer questions 10 through 12 to see if you can claim the EIC without a qualifying child.				
PERSONS WITHOUT A QUALIFYING CHILD: If you answered "Yes" to questions 1 through 7, and 10 through 12, you can claim the EIC.				
If you answered "No" to any question that applies to you: You cannot claim the EIC.				