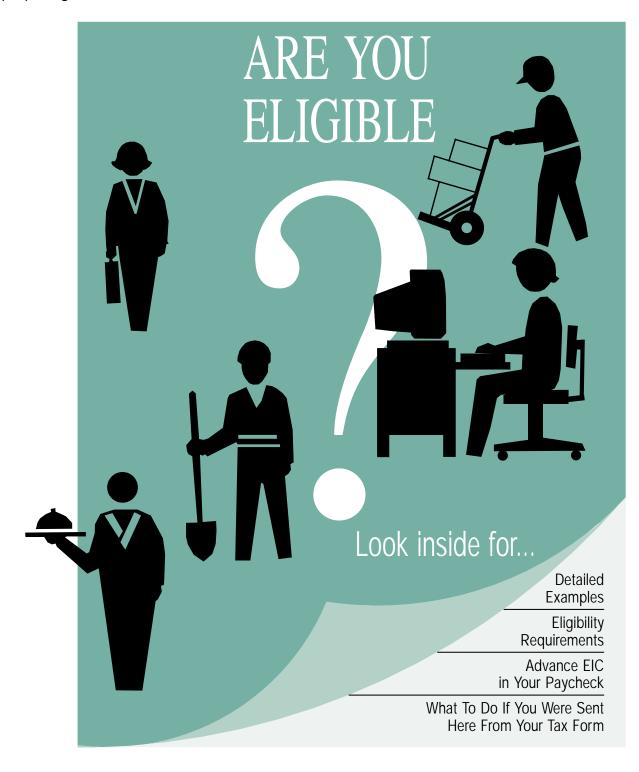


## **Publication 596**

Cat. No. 15173A

# **Earned Income Credit (EIC)**

For use in preparing **2000** Returns



# TABLE OF CONTENTS

Intro	oduction- <i>Begin Here</i>	1
	Table 1. Earned Income Credit in a Nutshell	
	What If I Was Sent Here From the Instructions for Form 1040 or Form 1040A?	
	Important Changes	
	Important Reminders	
A BC's	Chapter 1. Rules for Everyone	5
200	You Must Have a Valid Social Security Number	
	Your Filing Status Cannot Be "Married Filing Separately"	
	You Must Be a U.S. Citizen or Resident Alien All Year	
	<ul> <li>You Cannot File Form 2555 or Form 2555—EZ</li> </ul>	
	Your Investment Income Must Be \$2,400 or Less	
	You Must Have Earned Income	
B	Chapter 2. Rules If You Have a Qualifying Child	11
	<ul> <li>Your Child Must Meet the Relationship, Age, and Residency Tests</li> </ul>	
	<ul> <li>Your Qualifying Child Cannot Be the Qualifying Child of Another Person With a Higher M AGI</li> </ul>	/lodified
	You Cannot Be a Qualifying Child of Another Person	
A B C's	Chapter 3. Rules If You Do Not Have a Qualifying Child	18
	You Must Be at Least Age 25 but Under Age 65	
	You Cannot Be the Dependent of Another Person	
	You Cannot Be a Qualifying Child of Another Person	
	You Must Have Lived in the United States More Than Half of the Year	
	Chapter 4. Figuring and Claiming the EIC	20
	Earned Income Worksheet and Limits	
	Modified AGI Worksheet and Limits	
	IRS Will Figure the EIC for You	
	EIC Worksheets A and B.	
EKC	Chapter 5. Disallowance of the EIC	31
	Special Procedures To Follow If the IRS Has Previously Denied Your EIC	
+\$	Chapter 6. Advance Payment of EIC in 2001	33
	How To Get EIC in Your Paycheck Now	
	Chapter 7. Detailed Examples	36
~	Four Examples With Sample Filled-in Schedule and Worksheets	
Арр	endix	45
	2000 Earned Income Credit Table	
	How To Get Tax Help	
	• Index	

• EIC Eligibility Checklist

# Introduction-**Begin Here**

## What is the EIC?

The earned income credit (EIC) is a tax credit for certain people who work and have earned income under \$31,152. A tax credit usually means more money in your pocket. It reduces the amount of tax you owe. The EIC may also give you a refund.

#### Can I Claim the EIC?

To claim the EIC, you must meet certain rules. These rules are summarized in Table 1.

Table 1. Earned Income Credit in a Nutshell

First, you must meet all the rules in this column.	Second, you must rone of these column	Third, you must meet both the rules in this column.			
Chapter 1. Rules for Everyone	Chapter 2. Rules If You Have a Qualifying Child	Chapter 3. Rules If You Do Not Have a Qualifying Child	Chapter 4. Figuring and Claiming the EIC		
1. You must have a valid social security number that allows you to work. (See page 5.) 2. Your filing status cannot be "Married filing separately." (See page 6.) 3. You must be a U.S. citizen or resident alien all year. (See page 6.) 4. You cannot file Form 2555 or Form 2555 – EZ (relating to foreign earned income). (See page 6.) 5. Your investment income must be \$2,400 or less. (See page 6.) 6. You must have earned income. (See page 8.)	7. Your child must meet the relationship, age, and residency tests. (See page 11.) 8. Your qualifying child cannot be the qualifying child of another person with a higher modified AGI. (See page 14.) 9. You cannot be a qualifying child of another person. (See page 17.)	10. You must be at least age 25 but under age 65. (See page 18.) 11. You cannot be the dependent of another person. (See page 18.) 12. You cannot be a qualifying child of another person. (See page 19.) 13. You must have lived in the United States more than half of the year. (See page 19.)	14. Your earned income must be less than: •\$31,152 if you have more than one qualifying child, •\$27,413 if you have one qualifying child, or •\$10,380 if you do not have a qualifying child. (See page 20.) 15. Your modified AGI must be less than: •\$31,152 if you have more than one qualifying child, •\$27,413 if you have one qualifying child, or •\$10,380 if you do not have a qualifying child, or		

Although everyone can use this publication to figure their EIC, most people can choose to follow the steps in their tax form instructions instead. Some of the worksheets in the tax form instructions are shorter and easier than the ones found in this publication. The worksheets in this publication cover more situations.



If you claim the EIC and it is later disallowed, you may have to complete an additional form if you want to claim the credit in a following year. See chapter 5 AUTION for more information.

# What If I Was Sent Here From the Instructions for Form 1040 or Form 1040A?

Certain people must use this publication, instead of their form instructions, to see if they meet the rules to take the EIC and to figure the amount of the credit. You are one of those people if you were sent here from *Step 2* or *Step 3* of the form instructions. If that is the case, you have met at least the first four rules. You now have to go to either *Rule 5* or *Rule 6*. Use *Table 2*, below, to see which rule to begin with.

Table 2. Where to begin if you were sent here from the instructions for Form 1040 or Form 1040A.

IF you must use this publication because	THEN you must meet the rules in this publication and you can
The amount on Form 1040, line 21, includes an amount from Form 8814 (relating to a child's interest and dividends)	Begin with Rule 5 in chapter 1 (page 6). <sup>1</sup>
Your investment income (from Step 2 of the Form 1040 instructions) is more than \$2,400 and you are filing Form 4797 (relating to sales of business property)	Begin with Rule 5 in chapter 1 (page 6). <sup>1</sup>
You are filing Schedule E (Form 1040)	Begin with Rule 5 in chapter 1 (page 6). <sup>1</sup>
You are reporting income or a loss from the rental of personal property not used in a trade or business	Begin with Rule 5 in chapter 1 (page 6). <sup>1</sup>
You are claiming a loss on Form 1040, line 12, 13, or 18	Begin with Rule 6 in chapter 1 (page 8).
You (or your spouse if filing a joint return) received distributions from a pension, annuity, or IRA that are not fully taxable	Begin with Rule 6 in chapter 1 (page 8).
You owe alternative minimum tax (AMT), found on Form 1040, line 41, or included in the total found on Form 1040A, line 26	Begin with Rule 6 in chapter 1 (page 8).
<sup>1</sup> You do not need to read the rest of this ta	ble.

## **How Do I Figure the Amount Of EIC?**

If you can claim the EIC, you can either have the IRS figure the amount of your credit, or you can figure it yourself. To figure it yourself, you can complete *EIC Worksheet A* or *B* in chapter 4. Or, unless you must use this publication, you can complete a worksheet in the instructions for the form you file.

## **How Can I Quickly Locate Specific Information?**

You can use the index to look up specific information. In most cases, index entries will point you to headings, tables, worksheets, or to text in bold face.

# How Can I Get EIC In My Paycheck In the Year 2001?

You may prefer to get some of next year's EIC throughout the year, rather than wait and get EIC after you file your tax return. Chapter 6 explains advance payment of EIC and tells how, if you have a qualifying child, you may be able to get some of the EIC in your paycheck.

## **Important Changes**

**New definition of eligible foster child.** For tax years after 1999, the definition of an eligible foster child has changed. The child now must be either your brother, sister, stepbrother, or stepsister; a descendant (including a child or adopted child) of your brother, sister, stepbrother, or stepsister; or a child placed with you by an authorized placement agency. The other requirements for a child to be an eligible foster child are on page 12.

Photographs of missing children. The Internal Revenue Service is a proud partner with the National Center for Missing and Exploited Children. Photographs of missing children selected by the Center may appear in this publication on pages that would otherwise be blank. You can help bring these children home by looking at the photographs and calling 1–800–THE–LOST (1–800–843–5678) if you recognize a child.

## **Important Reminders**

**Earned income credit has no effect on certain welfare benefits.** Any refund you receive because of the EIC and any advance EIC payments you receive will not be used to determine whether you are eligible for the following benefit programs, or how much you can receive from these programs.

- Temporary assistance for needy families (TANF).
- Medicaid and supplemental security income (SSI).
- · Food stamps.
- Low-income housing.

Reporting advance payments of EIC received in 2000. If you received advance payments of EIC in 2000, you must file Form 1040 or Form 1040A to report the payments. Your Form W-2, box 9, (as shown in *Figure 1*, on the next page) will show the amount you received. Report the amount on line 55 (Form 1040) or line 34 (Form 1040A).

a Control number OMB No. 1545 Advance EIC payment b Employer identification number ederal income tax withhe c Employer's name, address, and ZIP code Social security tax withheld 6 Medicare tax withheld Soc 8 Allocated tips d Employee's social security number 10 Dependent care benefits Advance Elepayment 12 Benefits included in box 1 e Employee's name, address, and ZIP code 11 Nonqualified plans 13 See instrs. for box 13 14 Other Deferred compensation 16 State 18 State income tax Employer's state I.D. no. 17 State wages, tips, etc. 19 Locality name 20 Local wages, tips, etc. 21 Local income tax **a W-2** Wage and Statement Department of the Treasury-Internal Revenue Service Wage and Tax This information is being furnished Copy B To Be Filed With Employee's FEDERAL Tax Return to the Internal Revenue Service.

Figure 1. Reporting Advance EIC

**Spanish version of Publication 596.** You can order Publicación 596SP, *Crédito por Ingreso del Trabajo*, from IRS. It is a Spanish translation of Publication 596. See *How To Get Tax Help* in the *Appendix* to find out how to order this and other IRS forms and publications.

**Comments and suggestions.** We welcome your comments about this publication and your suggestions for future editions.

You can e-mail us while visiting our web site at www.irs.gov/help/email2.html.

You can write to us at the following address: Internal Revenue Service
Technical Publications Branch
W:CAR:MP:FP:P
1111 Constitution Ave. NW
Washington, DC 20224

We respond to many letters by telephone. Therefore, it would be helpful if you would include your daytime phone number, including the area code, in your correspondence.

# **Chapter 1.** Rules for Everyone



This chapter discusses Rules 1 through 6. You must meet all six rules to qualify for the earned income credit. If you do not meet all six rules, you cannot get the credit and you do not need to read the rest of the publication.

**Note.** If you meet all six rules in this chapter, then read either chapter 2 or chapter 3 (whichever applies) for more rules you must meet.

Rule 1. Social Security Number (SSN)

# Rule 1 You Must Have a Valid Social Security Number (SSN)

**Valid SSN.** To claim the EIC, you *must* have a valid SSN for you and your spouse (if filing a joint return) and any qualifying child. (See *Rule 7* if you have a qualifying child.) A valid SSN is one that allows you to work. SSNs are issued by the Social Security Administration. Most SSNs are issued to U.S. citizens or to persons who have permission from the Immigration and Naturalization Service to work in the United States. Some SSNs are issued only for use in applying for or receiving federally funded benefits. You can claim the EIC only if you have an SSN that allows you to work. If your social security card says "Not valid for employment," you cannot get the EIC.

**U.S. citizen.** If you were a U.S. citizen when you received your SSN, you have a valid SSN.

**SSN missing or incorrect.** If an SSN for you or your spouse is missing from your tax return or is incorrect, you may not get the EIC.

Other taxpayer identification number. You cannot get the EIC if, instead of an SSN, you (or your spouse if filing a joint return) have an individual taxpayer identification number (ITIN). ITINs are issued by the Internal Revenue Service to noncitizens who cannot get an SSN.

**No SSN.** If you do not have a valid SSN that allows you to work, put "No" directly to the right of line 60a (Form 1040), line 38a (Form 1040A), or to the right of the word "below" on line 8b (Form 1040EZ). You cannot claim the EIC.

**Getting an SSN.** If you (or your spouse if filing a joint return) do not have an SSN, you can apply for one by filing **Form SS-5** with the Social Security Administration.

**Filing deadline approaching and still no SSN.** If the filing deadline is approaching and you still do not have an SSN, you have two choices.

- 1) Request an automatic 4-month extension of time to file your return. You can get this extension by filing Form 4868, Application for Automatic Extension of Time to File U.S. Individual Income Tax Return. Or, you can file for an extension by phone, using tax software, or through a tax professional. Getting an extension does not give you extra time to pay any tax owed. You should pay any amount you expect to owe to avoid interest or penalty charges. For more information, see the instructions for Form 4868.
- 2) File the return on time without claiming the EIC. After receiving the SSN, file an amended return (Form 1040X), *Amended U.S. Individual Income Tax Return*, claiming the EIC. Attach a filled-in Schedule EIC, *Earned Income Credit*, if you have a qualifying child.

#### Rule 2. Married Person's Filing Status

# Rule 2 Your Filing Status Cannot Be "Married Filing Separately"

If you are married, you usually must file a joint return to claim the EIC. Your filing status cannot be "Married filing separately."

**Spouse did not live with you.** If you are married and your spouse did not live in your home at any time during the last 6 months of the year, you may be able to file as head of household, instead of married filing separately. In that case, you may be able to claim the EIC. For detailed information about filing as head of household, see Publication 501, *Exemptions, Standard Deduction, and Filing Information.* 

# Rule 3. Nonresident Alien

# Rule 3 You Must Be a U.S. Citizen or Resident Alien All Year

You cannot claim the earned income credit if you are a nonresident alien for any part of the year, unless:

- 1) You are married to a U.S. citizen or a resident alien, and
- 2) You choose to be treated as a resident for all of 2000 by filing a joint return. If you need more information on making this choice, get Publication 519, *U.S. Tax Guide for Aliens*.

**Note.** If you make the choice in (2) above, you and your spouse are taxed on your worldwide income. You cannot claim any tax treaty benefits as a resident of a foreign country during a tax year in which the choice is in effect.

#### Rule 4. Foreign Earned Income

## Rule 4 You Cannot File Form 2555 or Form 2555-EZ

You cannot claim the earned income credit if you file Form 2555, Foreign Earned Income, or Form 2555–EZ, Foreign Earned Income Exclusion. You file these forms to exclude income earned in foreign countries from your gross income, or to deduct or exclude a foreign housing amount. U.S. possessions are not foreign countries. See Publication 54, Tax Guide for U.S. Citizens and Resident Aliens Abroad, for more detailed information.

# Rule 5. Investment Income

# Rule 5 Your Investment Income Must Be \$2,400 or Less

You cannot claim the earned income credit unless your investment income is \$2,400 or less. If your investment income is more than \$2,400, you cannot claim the credit.

**Form 1040EZ.** If you file Form 1040EZ, your investment income is the total of the amounts on line 2 and any tax-exempt interest you wrote in the space to the right of the words "Form 1040EZ" on line 2 of that form.

**Form 1040A.** If you file Form 1040A, your investment income is the total of the amounts on lines 8a (taxable interest), 8b (tax-exempt interest), 9 (ordinary dividends), and 10 (capital gain distributions) of that form.

Form 1040. If you file Form 1040, use Worksheet 1, below, to figure your investment income

#### Worksheet 1: Investment Income If You Are Filing Form 1040



Form 1040

Inte	rest and Dividends		
1.	Enter any amount from Form 1040, line 8a.		1.
2.	Enter any amount from Form 1040, line 8b, plus any		
	amount on Form 8814, line 1b.		2.
3.	Enter any amount from Form 1040, line 9.		3.
4.	Enter the amount from Form 1040, line 21, that is from		
	Form 8814 if you are filing that form to report your child's		
	interest and dividend income on your return. (See instruc-		
	tions below for line 4 if your child received an Alaska Per-		
	manent Fund dividend.)		4.
Сар	ital Gain Net Income		
5.	Enter the amount from Form 1040, line 13. If the amount		
	on that line is a loss, enter zero.	5	_
6.	Enter any gain from Form 4797, Sales of		
	Business Property, line 7, column (g). If the amount on that		
	line is a loss, enter zero. (But, if you completed lines 8 and		
	9 of Form 4797, enter the amount from line 9, column (g)		
_	instead.)	6	_
7.	Subtract line 6 of this worksheet from line 5 of this work-		-
	sheet. (If the result is less than zero, enter zero.)		7
Roy	alties and Rental Income from Personal Property		
8.	Enter any royalty income from Schedule E, line 4, plus any		
	income from the rental of personal property shown on Form		
	1040, line 21.	8.	_
9.	Enter any expenses from Schedule E, line 21, related to roy-		
	alty income, plus any expenses from the rental of personal		
10	property deducted on Form 1040, line 32.	9.	_
10.	Subtract the amount on line 9 of this worksheet from the		10
	amount on line 8. (If the result is less than zero, enter zero.)		10
	sive Activities		
11.	Enter the total of any net income from passive activities		
	(included on Schedule E, lines 26, 28a (col. (h)), 33a (col. (d)), and 39). (See instructions below for lines 11 and 12.)	11.	
12.	Enter the total of any losses from passive activities (includ-	11.	-
12.	ed on Schedule E, lines 26, 28b (col. (g)), 33b (col. (c)),		
	and 39). (See instructions below for lines 11 and 12.)	12.	
13.	Combine the amounts on lines 11 and 12 of this worksheet.		_
	(If the result is less than zero, enter zero.)		13.
14.	Add the amounts on lines 1, 2, 3, 4, 7, 10, and 13. Enter		
	the total. This is your Investment Income.		14.
Inctr	ructions for line 4. To figure the amount to enter on line 4, st	art with the am	ount on line 6 o
	1 8814. Multiply that amount by a percentage that is equal to a		
	lends divided by the total amount of interest and dividend inco		
	ract the result from the amount on line 6 of Form 8814.	011 11110 + 01	1 Jiii 0014.
	<b>nple.</b> Your 10-year old child has interest and dividend income	of \$4,000, incl	uding \$500 in
	ka Permanent Fund dividends. You choose to report this on yo		
	4 of Form 8814 and \$2,600 on line 6 of Form 8814 and line 2		
	ant to enter on line 4 of this worksheet as follows:		
	$00 - (\$2,600 \times (\$500 \div \$4,000)) = \$2,275$		
	netions for lines 11 and 12. In figuring the amount to enter of	on lines 11 and	12 do not talco

**Instructions for lines 11 and 12.** In figuring the amount to enter on lines 11 and 12, do not take into account any royalty income (or loss) included on line 26 of Schedule E or any amount included in your taxable earned income. To find out if the income on line 26 or line 39 of Schedule E is from a passive activity, see the Schedule E instructions. If any of the rental real estate income (or loss) included on Schedule E, line 26, is not from a passive activity, print "NPA"

and the amount of that income (or loss) on the dotted line next to line 26.



Rule 6. Earned Income

## Rule 6 You Must Have Earned Income

This credit is called the "earned income credit" because, to qualify, you must work and have earned income. If you are married and file a joint return, you meet this rule if at least one spouse works and has earned income. Earned income includes all the income you get from working — even if it is not taxable. You will figure your earned income in chapter 4 by adding your taxable and nontaxable earned income. *Worksheet 2* on page 21 will help you figure these amounts.

#### **Taxable Earned Income**

Taxable earned income includes:

- 1) Wages, salaries, and tips,
- 2) Net earnings from self-employment, and
- Gross income received as a statutory employee.

**Wages, salaries, and tips.** Wages, salaries, and tips you receive for working are reported to you on Form W-2, box 1. You should report these on line 1 (Form 1040EZ) or line 7 (Forms 1040A and 1040).

**Net earnings from self-employment.** You may have net earnings from self-employment if:

- You own your business, or
- You are a minister or member of a religious order.

**Statutory employee.** You are a statutory employee if you receive a Form W-2 on which the "Statutory employee" box (box 15) is checked. You report your income and expenses as a statutory employee on Schedule C or C-EZ (Form 1040).

#### Nontaxable Earned Income

This includes anything of value (money, goods, or services) that is not taxable that you received from your employer for your work. Common types of nontaxable earned income are listed in the following paragraphs.

#### Salary deferrals and reductions.

- Salary deferrals. These are contributions from your pay to certain retirement plans (such as a 401(k) plan or the Federal Thrift Savings Plan). These amounts are shown in box 13 of your Form W-2. The "Deferred compensation" box (box 15) of your Form W-2 should be checked.
- Salary reductions, such as under a cafeteria plan, unless they are included in box 1 of
  your Form W-2. A cafeteria plan is a benefit plan offered by your employer that allows
  you to choose among two or more benefits consisting of cash and benefits that are not
  taxed. If you choose a benefit that is not taxed (such as accident and health insurance),
  the amount of the salary reduction is nontaxable earned income when figuring the EIC.
- Mandatory contributions to a state or local retirement plan.

#### Meals and lodging.

 Military employee basic housing and subsistence allowances, the value of in-kind housing and subsistence, and combat zone compensation. These amounts are shown in box 13 of your Form W-2 with code "Q." See Publication 3, *Armed Forces' Tax Guide*, for detailed information.

- Meals and lodging provided for the convenience of your employer.
- Housing allowance or rental value of a parsonage for the clergy.

#### Excludable employer-provided benefits.

- Dependent care benefits (line 18 of Form 2441 or Schedule 2 (Form 1040A)).
- Adoption benefits (Form 8839, line 26).
- Educational assistance benefits (these may be shown in box 14 of your Form W−2).

#### **Native Americans**

If you are a Native American and received amounts for services performed as an employee that are exempt from federal income tax under the Internal Revenue Code or because of a treaty, agreement, Act of Congress, or other federal law, these amounts are nontaxable earned income when figuring the EIC. (However, any tax-exempt income you received for performing services as a self-employed individual is not earned income when figuring the EIC.)

## Approved Form 4361 or Form 4029

This section is for persons who have an approved:

- Form 4361, Application for Exemption from Self-Employment Tax for Use by Ministers, Members of Religious Orders and Christian Science Practitioners, or
- Form 4029, Application for Exemption from Social Security and Medicare Taxes and Waiver of Benefits.

Each approved form exempts certain income from social security taxes. Each form is discussed in this section in terms of what is or is not earned income for purposes of the EIC.

**Form 4361.** Even if you have an approved Form 4361, amounts you received for performing ministerial duties as an employee count as earned income. This includes wages, salaries, tips, and "other employee compensation." "Other employee compensation" includes nontaxable compensation such as housing allowances or the rental value of a parsonage that you receive for services as an employee. Amounts you received for performing ministerial duties, but not as an employee, do not count as earned income. Examples include fees for performing marriages and honoraria for delivering speeches.

**Form 4029.** Even if you have an approved Form 4029, all wages, salaries, tips, and other employee compensation count as earned income. However, amounts you received as a self-employed individual do not count as earned income. Also, in figuring earned income, do not subtract losses on Schedule C, C–EZ, or F from wages on line 7 of Form 1040.

## **Disability Benefits**

If you retired on disability, benefits you receive under your employer's disability retirement plan are considered earned income until you reach minimum retirement age. Minimum retirement age generally is the earliest age at which you could have received a pension or annuity if you were not disabled. You must report your taxable disability payments on line 7 of either Form 1040 or Form 1040A until you reach minimum retirement age.

Beginning on the day after you reach minimum retirement age, payments you receive are taxable as a pension and are not considered earned income. Report taxable pension payments on Form 1040, lines 16a and 16b, or Form 1040A, lines 12a and 12b.

**Disability insurance payments.** Payments you received from a disability insurance policy that you paid the premiums for are not earned income. It does not matter whether you have reached minimum retirement age. If this policy is through your employer, the amount may be shown in box 13 of your Form W-2 with code "J."

#### Income That Is Not Earned Income

Examples of items that are **NOT** earned income include interest and dividends, pensions and annuities, social security and railroad retirement benefits, alimony and child support, welfare benefits, workers' compensation benefits, unemployment compensation (insurance), nontaxable foster care payments, and veterans' benefits, including VA rehabilitation payments. Do **NOT** include any of these items in your nontaxable or taxable earned income.

**Earnings while an inmate.** Amounts received for work performed while an inmate in a penal institution are not earned income when figuring the earned income credit. These amounts include amounts received through a work release program or while in a halfway house.

**Workfare payments.** Nontaxable workfare payments are not earned income for the EIC. These are cash payments certain people receive from a state or local agency that administers public assistance programs funded under the federal Temporary Assistance for Needy Families (TANF) program in return for certain work activities such as (1) work experience activities (including remodeling or repairing public housing) if sufficient private sector employment is not available, or (2) community service program activities.

**Community property.** If you are married, but qualify to file as head of household under special rules for married taxpayers living apart (see *Rule 2*), and live in a state that has community property laws, your earned income for the EIC does not include any amount earned by your spouse that is treated as belonging to you under those laws. That amount is not earned income for the EIC, even though you must include it in your gross income on your income tax return. Your earned income includes the entire amount you earned, even if part of it is treated as belonging to your spouse under your state's community property laws.

# **Chapter 2.** Rules If You Have a Qualifying Child



If you have met all the rules in chapter 1, use this chapter to see if you have a qualifying child. This chapter discusses Rules 7 through 9. You must meet all three of those rules, in addition to the rules in chapters 1 and 4, to qualify for the earned income credit with a qualifying child.

**Note.** You must file Form 1040 or Form 1040A to claim the EIC with a qualifying child. (You cannot file Form 1040EZ.) You must also complete Schedule EIC and attach it to your return. If you meet all the rules in chapter 1 and this chapter, read chapter 4 to find out what to do next.

**No qualifying child.** If you do not meet *Rule 7*, you do not have a qualifying child. Read chapter 3 to find out if you can get the earned income credit without a qualifying child.

Rule 7.

Qualifying Child

# Rule 7 Your Child Must Meet the Relationship, Age, and Residency Tests

Your child is a qualifying child if your child meets three tests. The three tests are:

- 1) Relationship,
- 2) Age, and
- Residency.

The three tests are illustrated in *Figure 2* on page 12. The paragraphs that follow contain more information about each test.



#### **Relationship Test**

Your child must be either your son, daughter, adopted child, grandchild, stepchild, or eligible foster child. The following definitions clarify the relationship test.

**Adopted child.** Your adopted child includes a child placed with you for adoption by an authorized placement agency, even if the adoption is not final. An authorized placement agency includes any person authorized by state law to place children for legal adoption.

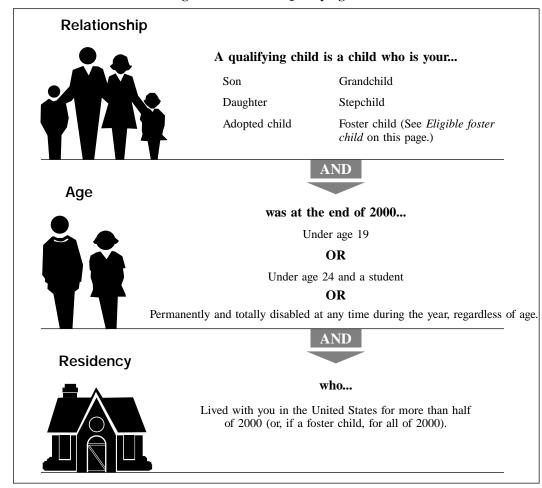
**Grandchild.** For the EIC, this means any descendant of your son, daughter, or adopted child. For example, a grandchild includes your great-grandchild, great-great-grandchild, etc.

**Child not a dependent.** Your child does not have to be your dependent to be a qualifying child, unless he or she is married.

**Married child.** If your child was married at the end of the year, he or she does not meet the relationship test unless either of these two situations applies to you:

- You can claim the child's exemption, or
- 2) The reason you cannot claim the child's exemption is that you gave that right to your child's other parent:
  - a) When you completed Form 8332 or a similar written statement, or
  - In a pre-1985 agreement (such as a separation agreement or divorce decree).

Figure 2. Tests for Qualifying Child



**Eligible foster child.** For the EIC, a person is your eligible foster child if all the following are true.

- 1) You cared for that child as you would your own child.
- 2) The child lived with you for the **whole** year, except for temporary absences (explained on page 14). (A child who was born or died during the year is considered to have lived with you for the whole year if your home was the child's home for the entire time he or she was alive during the year.)
- 3) The child is your brother, sister, stepbrother, or stepsister; a descendant (including a child or adopted child) of your brother, sister, stepbrother, or stepsister; or a child placed with you by an authorized placement agency. An authorized placement agency includes any person authorized by state law to place children for legal adoption.

**Example.** You and your sister live together. You are 30. Your sister is 15. When your parents died 2 years ago, you took over the care of your sister, but you did not adopt her. She is considered your eligible foster child because she lived with you all year and because you cared for her as you would your own child.

Example.
Eligible foster child



#### **Age Test**

Your child must be:

- 1) Under age 19 at the end of 2000,
- 2) A full-time student under age 24 at the end of 2000, or
- 3) Permanently and totally disabled at any time during 2000, regardless of age.

The following example and definitions clarify the age test.

**Example.** Your son turned 19 on December 10. Unless he was disabled or a full-time student, he is not a qualifying child because, at the end of the year, he was not *under* age 19.

**Full-time student.** A full-time student is a student who is enrolled for the number of hours or courses the school considers to be full-time attendance.

**Student defined.** To qualify as a student, your child must be, during some part of each of any 5 calendar months during the calendar year:

- 1) A full-time student at a school that has a regular teaching staff, course of study, and regular student body, or
- 2) A student taking a full-time, on-farm training course given by a school described in (1), or a state, county, or local government.

The 5 calendar months need not be consecutive.

**School defined.** A school can be an elementary school, junior or senior high school, college, university, or technical, trade, or mechanical school. However, on-the-job training courses, correspondence schools, and night schools do not count as schools for the EIC. (But, see *Night school*, later.)

**Vocational high school students.** Students who work in co-op jobs in private industry as a part of a school's regular course of classroom and practical training are considered full-time students.

**Night school.** Your child is not a full-time student if he or she attends school only at night. However, full-time attendance at a school may include some attendance at night as part of a full-time course of study.

**Permanently and totally disabled.** Your child is permanently and totally disabled if **both** of the following apply.

- He or she cannot engage in any substantial gainful activity because of a physical or mental condition.
- A doctor determines the condition has lasted or can be expected to last continuously for at least a year or can lead to death.



#### **Residency Test**

Your child must have lived with you in the United States for more than half of 2000 (all of 2000 if an eligible foster child). The following definitions clarify the residency test.

**Home.** Your home can be any location where you regularly live within one of the 50 states or the District of Columbia.

**Homeless shelter.** You do not need a traditional home. For example, if your child lived with you for more than half the year in one or more homeless shelters, your child meets the residency test.

**Military personnel stationed outside the United States.** U.S. military personnel stationed outside the United States on extended active duty are considered to live in the United States during that duty period for purposes of the EIC.

**Extended active duty.** Extended active duty means you are called or ordered to duty for an indefinite period or for a period of more than 90 days. Once you begin serving your extended active duty, you are still considered to have been on extended active duty even if you do not serve more than 90 days.

**Birth or death of child.** A child who was born or died in 2000 meets the residency test if your home was the child's home the entire time he or she was alive in 2000.

**Temporary absences.** Count time that you or your child is away from home on a temporary absence due to a special circumstance as time lived at home. Examples of a special circumstance include:

- Illness,
- · School attendance,
- · Detention in a juvenile facility,
- Business,
- · Vacation, and
- · Military service.



#### Social security number.

Your qualifying child must have a valid social security number (SSN), unless the child was born and died in 2000. You cannot claim the EIC if:

- 1) Your qualifying child's SSN is missing from your tax return or is incorrect,
- 2) Your qualifying child's SSN was issued only for use in applying for or receiving federally funded benefits,
- 3) Your qualifying child's social security card says "Not valid for employment," or
- 4) Instead of an SSN, your qualifying child has:
  - An individual taxpayer identification number (ITIN), which is issued to a noncitizen who cannot get an SSN, or
  - b) An adoption taxpayer identification number (ATIN), which is issued to adopting parents who cannot get an SSN for the child being adopted until the adoption is final.

If you have two qualifying children and only one has a valid SSN, you can claim the EIC only for that child. For more information about SSNs, see *Rule 1*.

Rule 8.

Qualifying Child of More
Than One Person

# Rule 8 Your Qualifying Child Cannot Be the Qualifying Child of Another Person With a Higher Modified AGI

Sometimes a child meets the rules to be a qualifying child of more than one person. However, only one person can claim the EIC using that child. The paragraphs that follow will help you decide who can claim the EIC when more than one person has the same qualifying child.

Which person can claim the EIC. If you and someone else have the same qualifying child, the person with the higher modified adjusted gross income (AGI) is the only one who may be able to claim the EIC using that child. The person with the lower modified AGI cannot use that child to claim the EIC. This is true even if the person with the higher

modified AGI does not claim the EIC or meet all of the rules to claim the EIC. If the other person is your spouse and you file a joint return, this rule does not apply. If three or more persons have the same qualifying child, the person with the highest modified AGI is the only one who may be able to claim the EIC using that child.

**Note.** For most people modified AGI is the same as AGI (line 34, Form 1040, line 20, Form 1040A, or line 4, Form 1040EZ). Modified AGI is explained in detail in chapter 4. If your qualifying child meets the tests to be a qualifying child of any other person for 2000 and you have the higher modified AGI, you meet this rule. If you do not have the higher modified AGI, **STOP**. You cannot claim the EIC either with or without a qualifying child. Put "No" beside line 60a (Form 1040) or line 38a (Form 1040A).

**Examples.** The following examples may help you in determining whether you can claim the EIC when you and someone else have the same qualifying child.

# **Example 1.** You and your son lived with your mother all year. You are 25 years old. Your only income was \$9,300 from a part-time job. Your mother's only income was \$15,000 from her job. Your son is a qualifying child of both you and your mother because he meets the relationship, age, and residency tests for both you and your mother. However, because you both have the same qualifying child, only one of you can claim the EIC. Because your mother's modified AGI (\$15,000) is more than your modified AGI (\$9,300), only your mother may be able to claim the EIC. You cannot claim the EIC for persons either with or without a qualifying child.

**Example 2.** The facts are the same as in *Example 1*, but your mother had investment income of \$3,000. Your mother cannot claim the EIC because her investment income is more than \$2,400. (See *Rule 5*.) Even though your mother cannot claim the EIC, you cannot claim it either because your mother's modified AGI is more than yours.

**Example 3.** You and your sister shared a household for the entire year. You have three young children who lived in the household. Your sister does not have any children. However, she cares for your children as if they were her own. You earned \$15,000 and she earned \$20,000. Neither of you had any other income.

The children meet the age and residency tests for both you and your sister. They meet the relationship test for you because they are your children. They also meet the relationship test for your sister because they lived with her the whole year, she cared for them as if they were her own, and they are her sister's children. Therefore, they qualify as her eligible foster children. Your children are qualifying children of both you and your sister. However, because your sister's modified AGI is higher than yours, she is the only one who may be able to claim the EIC.

You and your sister cannot split the three qualifying children between you. You cannot claim the EIC even though your sister enters the names of only two of the children on her Schedule EIC. (Schedule EIC has spaces for the names of only two qualifying children because the EIC is the same amount for two or more qualifying children.)

**Example 4.** The facts are the same as in *Example 3*, except that your oldest child is 20 years old and a full-time college student. Your sister does not care for this child as if the child were her own. Only the two younger children are qualifying children of both you and your sister. Your sister is the only one who may be able to claim the EIC using these two children because her modified AGI is higher than yours. Your oldest child is a qualifying child of you, but not your sister. Only you may be able to claim the EIC using this child.

**Example 5.** You, your spouse, and your 10-year-old son lived together until July 15, 2000, when your spouse moved out of the household. In November 2000, you and your spouse were divorced. Your modified AGI was \$13,000. Your former spouse's modified

#### Examples:

You and your child lived with your parent

#### Examples:

You and your child lived with another relative



AGI was \$18,000. Your son is a qualifying child of both you and your former spouse because your son lived with each of you for more than half the year and because he met the relationship and age tests for both of you. However, because your former spouse's modified AGI (\$18,000) was more than your modified AGI (\$13,000), your former spouse is the only one who may be able to claim the EIC for 2000. You cannot claim the EIC for persons either with or without a qualifying child.

**Example 6.** You and your sister lived together all year. You have a 22-year-old son who lives with you, but is currently away from home attending college full time. Your sister has a 4-year-old daughter who lives with you and your sister. You care for your niece as you would your own child. Your earned income and modified AGI were \$12,000. Your sister's earned income and modified AGI were \$10,000.

Both children meet the age and residency tests for both you and your sister. Your son meets the age test because he is under 24 and a full-time student. He meets the residency test because he is only temporarily away from home while attending college. Your niece meets the relationship test for both you and your sister. She meets the test for you as your eligible foster child because she is your sister's child, she lived with you all year, and you cared for her as your own child. Your son meets the relationship test for you but not for your sister because she does not care for him as her own child.

Your son is the qualifying child only of you. Your niece is the qualifying child of both you and your sister. Because your modified AGI was higher than your sister's, only you can claim the EIC using your niece. You can claim the EIC for two children. Your sister cannot claim any EIC.

If your sister's modified AGI were higher than yours, she could claim the EIC using your niece, and you could claim the credit using your son. This is so even though you and your sister have the same address and share the same household.

**Example 7.** You, your 2-year-old son, and your son's father lived together all year. You and your son's father are not married. Your modified AGI was \$18,000. Your son's father's modified AGI was \$20,000.

Your son is a qualifying child of both you and his father because he meets the relationship, age, and residency tests for both you and his father. Because the father's modified AGI was more than yours, only he may be able to claim the EIC. You cannot claim the EIC for persons either with or without a qualifying child.

**Example 8.** You have two sons, ages 3 and 5. In 1998, you and your sons moved in with your boyfriend. You are still living together. Your boyfriend cares for your children as he would his own. In 1999, you and your boyfriend had a baby girl. Your boyfriend's earned income and modified AGI were higher than yours in both 1999 and 2000.

**1999**—All three children were qualifying children for both you and your boyfriend. Your sons met the relationship test for your boyfriend as his eligible foster children because they lived with him all year, and he cared for them as his own. The law in 1999 did not impose any other requirements for them to be his eligible foster children.

Because your boyfriend had the higher modified AGI, only he could claim the EIC for 1999. He could claim the EIC using any two of the three qualifying children. You could not claim any EIC.

**2000**—All three children are your qualifying children. The baby is also your boyfriend's qualifying child. Your sons are not qualifying children of your boyfriend, because they do not qualify as his eligible foster children in 2000. See the definition of "eligible foster child" earlier.

Because your boyfriend has the higher modified AGI, only he can claim the EIC using the baby. You can claim the EIC using your two sons.

#### Examples:

You and you child lived with someone not related to you

#### Rule 9.

Qualifying Child of Another Person

# Rule 9 You Cannot Be a Qualifying Child of Another Person

You are a qualifying child of another person (your parent, guardian, foster parent, etc.) if all of the following statements are true.

- 1) You are that person's son, daughter, adopted child, stepchild, grandchild, or eligible foster child.
- At the end of the year you were under age 19, or under age 24 and a full-time student, or any age if you were permanently and totally disabled at anytime during the year.
- 3) You lived with that person in the United States for more than half of the year (all year if you were an eligible foster child).

For more details about the tests to be a qualifying child, see *Rule 7*.

If you (or your spouse if filing a joint return) are a qualifying child of another person, you cannot claim the EIC. This is true even if the person for whom you are a qualifying child does not claim the EIC or meet all of the rules to claim the EIC. Put "No" beside line 60a (Form 1040) or line 38a (Form 1040A).

**Example.** You and your daughter lived with your mother all year. You are 22 years old and attended a trade school full time. You had a part-time job and earned \$5,700. You had no other income. Because you meet the relationship, age, and residency tests, you are a qualifying child of your mother. She can claim the EIC if she meets all the other requirements. Because you are your mother's qualifying child, you cannot claim the EIC. This is so even if your mother cannot or does not claim the EIC.

#### Example:

Qualifying child of another person

# **Chapter 3.** Rules If You Do Not Have a Qualifying Child

A B

C,s

Use this chapter if you do not have a qualifying child and have met all the rules in chapter 1. This chapter discusses Rules 10 through 13. You must meet all four of those rules, in addition to the rules in chapters 1 and 4, to qualify for the earned income credit without a qualifying child.

**Note.** You can file Form 1040, Form 1040A, or Form 1040EZ to claim the EIC without a qualifying child. If you meet all the rules in chapter 1 and this chapter, read chapter 4 to find out what to do next.

#### Rule 10. Age

## Rule 10 You Must Be at Least Age 25 but Under Age 65

You must be at least age 25 but under age 65 at the end of 2000. If you are married filing a joint return, either you or your spouse must be at least age 25 but under age 65 at the end of 2000. It does not matter which spouse meets the age test, as long as one of the spouses does.

If neither you nor your spouse meets the age test, you cannot claim the EIC. Put "No" directly to the right of line 60a (Form 1040), line 38a (Form 1040A), or to the right of the word "below" on line 8b (Form 1040EZ).

#### Examples: Age

**Example 1.** You are age 28 and unmarried. You meet the age test.

**Example 2.** You are married and filing a joint return. You are age 23 and your spouse is age 27. You meet the age test because your spouse is at least age 25 but under age 65.

# Rule 11. Dependent of Another Person

## Rule 11 You Cannot Be the Dependent of Another Person

If you are **not** filing a joint return, you meet this rule if:

- You checked box 6a on Form 1040 or 1040A, or
- You checked the "No" box on line 5 of Form 1040EZ.

If you are filing a joint return, you meet this rule if:

- You checked both box 6a and box 6b on Form 1040 or 1040A. or
- You and your spouse checked the "No" box on line 5 of Form 1040EZ.

If you are not sure whether someone else can claim you (or your spouse if filing a joint return) as a dependent, get Publication 501 and read the rules for claiming a dependent. If someone else can claim you (or your spouse if filing a joint return) as a dependent on his or her return, but does not, you still cannot claim the credit.

Examples: Dependent of another person

**Example 1.** In 2000, you were age 25, single, and living at home with your parents. You worked and were not a student. You earned \$7,500. Your parents cannot claim you as a dependent. When you file your return, you claim an exemption for yourself by checking the "No" box on line 5 of your Form 1040EZ. You meet this rule.

**Example 2.** The facts are the same as in *Example 1*, except that you earned \$2,000. Your parents can claim you as a dependent but decide not to. You do not meet this rule. You cannot claim the credit because your parents could have claimed you as a dependent.

Rule 12. Qualifying Child of Another Person

# Rule 12 You Cannot Be a Qualifying Child of Another Person

You are a qualifying child of another person (your parent, guardian, foster parent, etc.) if all of the following statements are true.

- 1) You are that person's son, daughter, adopted child, stepchild, grandchild, or eligible foster child.
- 2) At the end of the year you were under age 19, or under age 24 and a full-time student, or any age if you were permanently and totally disabled at any time during the year.
- 3) You lived with that person in the United States for more than half of the year (all year if you were an eligible foster child). For more details about the test to be a qualifying child, see *Rule 7*.

If you (or your spouse if filing a joint return) are a qualifying child of another person, you cannot claim the EIC. This is true even if the person for whom you are a qualifying child does not claim the EIC or meet all of the rules to claim the EIC. Put "No" directly to the right of line 60a (Form 1040), line 38a (Form 1040A), or to the right of the word "below" on line 8b (Form 1040EZ).

#### Example:

Qualifying child of another person

**Example.** You lived with your mother all year. You are age 26 and permanently and totally disabled. Your only income was from a community center where you went twice a week to answer telephones. You earned \$1,500 for the year. Because you meet the relationship, age, and residency tests, you are a qualifying child of your mother. She can claim the EIC if she meets all the other requirements. Because you are a qualifying child of your mother, you cannot claim the EIC. This is so even if your mother cannot or does not claim the EIC.

#### Rule 13. Main Home

# Rule 13 You Must Have Lived in the United States More Than Half of the Year

Your home (and your spouse's if filing a joint return) must have been in the United States for more than half the year.

If it was not, put "No" directly to the right of line 60a (Form 1040), line 38a (Form 1040A), or to the right of the word "below" on line 8b (Form 1040EZ).

**Home.** Your home can be any location where you regularly live within one of the 50 states or the District of Columbia.

**Homeless shelter.** You do not need a traditional home. If you lived in one or more homeless shelters in the United States for more than half the year, you meet this rule.

**Military personnel stationed outside the United States.** U.S. military personnel stationed outside the United States on extended active duty (defined on page 14) are considered to live in the United States during that duty period for purposes of the EIC.

# **Chapter 4.** Figuring and Claiming the EIC



You must meet two more rules to be eligible to claim the EIC.

You must figure two amounts to see if you meet the rules in this chapter. You also need to know these amounts to figure the amount of your EIC.

- Total earned income.
- Modified adjusted gross income (AGI).

You can use the worksheets on the next few pages to figure these amounts.

Rule 14. Earned Income Limits

## Rule 14 Your Total Earned Income Must Be Less Than:

- \$31,152 if you have more than one qualifying child,
- \$27,413 if you have one qualifying child, or
- \$10,380 if you do not have a qualifying child.

Earned income is explained in *Rule 6* in chapter 1 and some examples are shown in *Table 3*, below. You figure your total earned income by adding together your taxable earned income and your nontaxable earned income. You can use *Worksheet 2* shown on the next page.

However, if you are self-employed, a statutory employee, or a church employee who files Schedule SE (Form 1040), you will not know your total earned income until you fill out Part 4 of *EIC Worksheet B* on page 29.

**Church employee.** In this publication, this term means an employee (other than a minister or member of a religious order) of a church or qualified church-controlled organization that is exempt from employer social security and Medicare taxes.

Table 3. Examples of Taxable and Nontaxable Earned Income

Taxable Earned Income	Nontaxable Earned Income
Wages and salaries	Salary deferrals and reductions
Union strike benefits	Meals and lodging provided for the convenience of your employer
Taxable long-term disability benefits re- ceived before minimum retirement age	Excludable dependent care benefits and excludable adoption benefits
Net earnings from self-employment	Excludable educational assistance benefits
Tips	Excluded combat pay
Gross income received as a statutory employee	Military basic housing and subsistence allowances.



#### Worksheet 2: Earned Income

<u>Taxa</u>	ble Earned Income			
1.	Enter the amount from line 7 (Form 1040 or Form 1040A) or line 1 (Form 1040EZ).		1.	
2.	Enter the amount of any taxable scholarship or fellowship grant not reported on a Form $W-2$ .	2.		
3.	<b>Inmates.</b> If you received any amount for work done while an inmate in a penal institution and that amount is included in the total on line 7 (Form 1040 or Form 1040A) or line 1		-	
4.	(Form 1040EZ), enter that amount.  Clergy. If you are a member of the clergy who files Schedule SE and the amount on line 2 of that schedule includes an amount that was also reported on line 7 (Form 1040),	3.	_	
5.	enter that amount. <b>Church employees.</b> If you received wages as a church employee (as defined on page 20), enter any amount you included on both line 5a of Schedule SE and line 7 (Form	4.	-	
6. 7.	Add the amounts on lines 2, 3, 4, and 5 of this worksheet. Subtract line 6 of this worksheet from line 1. <b>This is your taxable earned income.</b>	5.	6. 7.	
Nont	axable Earned Income			
8. 9.	Enter the amount of any salary deferrals and reductions.  Enter the value of any meals and lodging that were nontax-	8.	 _	
10.	able because they were provided for the convenience of your employer. (Do not include any amount included on line 2 of Schedule SE.)  Enter the total of any other nontaxable amounts you re-	9.	_	
	ceived from your employer for work you performed. (Do not include disability insurance payments for which you paid the premiums or any item listed under <i>Income That Is Not Earned Income</i> on page 10. If you are a member of the clergy, do not include any housing allowance or the rental value of a parsonage unless it does not have to be included on line 2 of Schedule SE.)	10.		
11.	Add the amounts on lines 8, 9, and 10 of this worksheet. <b>This is your nontaxable earned income.</b> Enter this amount and the type of income on the correct line for your tax return. (This is line 60b (Form 1040), line 38b (Form 1040A), or line 8b (Form 1040EZ).)	-	11.	
Tota	I Earned Income			
12.	Add the amounts on lines 7 and 11 of this worksheet. <b>This is earned income.</b> (If you fill out <i>EIC Worksheet A</i> , enter this line 1 of that worksheet.)		12.	

Your total earned income must be less than:

- \$31,152 if you have more than one qualifying child,
- \$27,413 if you have one qualifying child, or
- \$10,380 if you do not have a qualifying child.

If your total earned income is too great, you cannot claim the EIC. Put "No" directly to the right of line 60a (Form 1040), line 38a (Form 1040A), or to the right of the word "below" on line 8b (Form 1040EZ). You do not need to read the rest of this publication. You can go back and finish the rest of your tax return.



Rule 15. Modified AGI Limits

## Rule 15 Your Modified AGI Must Be Less Than:

- \$31,152 if you have more than one qualifying child,
- \$27,413 if you have one qualifying child, or
- \$10,380 if you do not have a qualifying child.

## **Modified Adjusted Gross Income (AGI)**

Modified AGI for most people is the same as AGI. AGI is the amount on line 34 (Form 1040), line 20 (Form 1040A), or line 4 (Form 1040EZ).

To find your modified AGI, you must add certain amounts to your AGI if you:

- Claim a loss on Schedule C, C-EZ, D, E, or F,
- Claim a loss from the rental of personal property not used in a trade or business,
- · Received any tax-exempt interest, or
- Received certain pension, annuity, or individual retirement arrangement (IRA) distributions that were partly nontaxable.

**Community property.** If you are married, but qualify to file as head of household under special rules for married taxpayers living apart (see *Rule 2*), and live in a state that has community property laws, your adjusted gross income (AGI) for the EIC includes that portion of both your and your spouse's wages that you are required to include in gross income. This is different from the community property rules that apply under *Rule 6*.

**Form 1040EZ.** If you file Form 1040EZ, your modified AGI is the amount on line 4 of that form plus the amount of any tax-exempt interest you wrote in the space to the right of the words "Form 1040EZ" on line 2.

**Form 1040A.** If you file Form 1040A, your AGI is the amount on line 20 of that form. To find your modified AGI, add to your AGI any amount on line 8b of Form 1040A. Also, add the nontaxable part of any pension, annuity, or individual retirement arrangement (IRA) distribution, except any amount that is nontaxable because it was a trustee-to-trustee transfer or a rollover distribution. This is any part of the distribution that you did **not** report on lines 11b or 12b of Form 1040A (except any part that was nontaxable because you rolled it over into another account within 60 days or transferred it from one trustee to another). See Publication 590, *Individual Retirement Arrangements (IRAs)*, for more information about IRAs, and Publication 575, *Pension and Annuity Income*, for more information about pensions and annuities.

**Form 1040.** If you file Form 1040, your AGI is the amount on line 34 of that form. To find your modified AGI, you must add certain amounts to your AGI, including all or part of certain losses (such as 75% of certain business losses) you are claiming on your return. Use *Worksheet 3*, next, to figure your modified AGI.

#### Worksheet 3: Modified AGI If You Are Filing Form 1040

Form 1040 Enter losses as positive amounts (except for lines 7, 8, and 9). For example, if your AGI (Form 1040, line 34) is \$10,000 and you have a \$1,000 capital loss from the sale of stock (Form 1040, line 13), you will enter \$10,000 on line 1 of this worksheet and \$1,000 on line 3. If you do not have to enter any other amounts, your modified AGI is \$11,000 (\$10,000 + \$1,000). Enter the amount from Form 1040, line 34. Enter any amount from Form 1040, line 8b, plus any amount on Form 8814, line 1b. Enter the amount of any loss claimed on Form 1040, line 13. (If the amount on Form 1040, line 13, is a gain, enter zero.) Enter the nontaxable part of a pension, annuity, or individual retirement arrangement (IRA) distribution (any part of the distribution that you did not report on lines 15b or 16b of Form 1040), except any amount that is nontaxable because it was a trustee-to-trustee transfer or a roll-over distribution. Enter the amount of any loss claimed on Form 1040, line

5. Enter the amount of any loss claimed on Form 1040, line 12. (If the amount on Form 1040, line 12, is a gain, enter zero.) (See instructions below for line 5.)
6. Enter the amount of any loss claimed on Form 1040, line 18. (If the amount on Form 1040, line 18 is a gain, enter.)

18. (If the amount on Form 1040, line 18, is a gain, enter zero.)7. Enter the amount of any rental real estate income (or loss)

included on Schedule E, line 26. (See instructions below for lines 7, 8, and 9.)

8. Enter the amount from Schedule E, line 31. (See instructions below for lines 7, 8, and 9.)

9. Enter the amount from Schedule E, line 39. (See instructions below for lines 7, 8, and 9.)0. Combine the amounts on lines 7, 8, and 9. If the result is a

10. Combine the amounts on lines 7, 8, and 9. If the result is loss, enter it here. If the result is a gain, enter zero. (See instructions below for line 10.)

11. Add the amounts on lines 5, 6, and 10 of this worksheet. Enter the result.

 Multiply the amount on line 11 of this worksheet by 75% (0.75). Enter the result.

 Enter the amount of any loss claimed on Schedule E, line 36.

14. Enter any income from the rental of personal property shown on Form 1040, line 21, plus any royalty income from Schedule E, line 4.

 Enter any expenses from the rental of personal property deducted on Form 1040, line 32, plus any expenses from Schedule E, line 21, related to royalty income.

16. Subtract the amount on line 15 of this worksheet from the amount on line 14. If the result is a loss, enter it here. If the result is a gain, enter zero.

 Add the amounts on lines 1, 2, 3, 4, 12, 13, and 16 of this worksheet. Enter the total. This is your Modified AGI.

worksheet. Enter the total. **This is your Modified AGI.**17. **Line 5 instructions.** If you have a business loss on line 12 of Form 1040, enter the amount of the loss on line 5 of this worksheet. Do this even if that loss amount is the result of combining gains and losses from more than one Schedule C.

**Example.** You have two Schedules C. One shows a \$2,000 gain. The other shows a \$10,000 loss. You enter the net loss of \$8,000 on line 12 of Form 1040 and on line 5 of this worksheet **Line 7, 8, and 9 instructions.** These lines are an exception to the rule that all amounts on the worksheet must be positive amounts. On these lines, enter any loss by enclosing it in parentheses. **Line 10 instructions.** Combine the amounts on lines 7, 8, and 9 to arrive at the amount on line 10. For example, if you enter \$2,000 on line 7, \$1,000 on line 8, and a loss of (\$3,500) on line 9, enter the loss of \$500 as a positive figure on line 10. But if the result of combining lines 7, 8, and 9 is a gain, enter zero. For example, if you enter \$2,000 on line 7, \$1,000 on line 8, and a loss of (\$2,500) on line 9, enter zero on line 10.



12.

13.

16.

Your modified AGI must be less than:

- \$31,152 if you have more than one qualifying child,
- \$27,413 if you have one qualifying child, or
- \$10,380 if you do not have a qualifying child.

If your modified AGI is too great, you cannot claim the EIC. You do not need to read the rest of this publication. You can go back and finish the rest of your tax return.

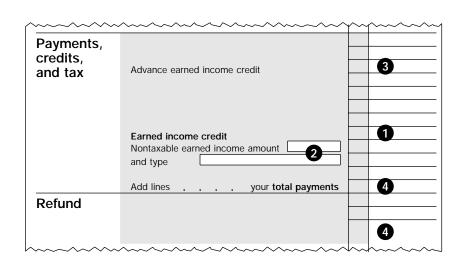
#### Tip:

If you want the IRS to figure your income tax, see Publication 967, The IRS Will Figure Your Tax.

## IRS Will Figure the EIC for You

The IRS will figure your EIC for you if you follow the instructions in Figure 3 below. If you have a qualifying child, complete and attach Schedule EIC. If you want to figure the credit yourself, use EIC Worksheet A or B, whichever applies.

Figure 3. Earned Income Credit On Your Tax Return



- 1 Print "EIC" directly to the right of the EIC line on your tax return. (This is line 60a (Form 1040), line 38a (Form 1040A), and the space to the right of the word "below" on line 8b (Form 1040EZ).) Then, if you have any of the situations listed later under Special instructions for clergy, household employees, and prison inmates, follow those instructions.
- 2 If you have any earned income that is not taxed, you should have entered that amount on Worksheet 2 on page 21. Also, enter the amount and type of that income on the correct line for your tax return. (This is line 60b (Form 1040), line 38b (Form 1040A), or line 8b (Form 1040EZ).)
- 3 Complete all other parts of your return that apply to you (including line 55 (Form 1040) or line 34 (Form 1040A) to report advance payments of the EIC).
- Do not fill in lines that relate to your total payments, overpayment, refund, or amount you owe (lines 65, 66, 67, and 69 (Form 1040), lines 40, 41, 42, and 44 (Form 1040A), or lines 9, 11, and 12 (Form 1040EZ)).



Please do not ask the IRS to figure your EIC unless you are eligible for it. To be eligible, you must meet the rules in this chapter as well as the rules in chapter 1 AUTION and either chapter 2 or chapter 3, whichever applies to you. If your credit was reduced or disallowed for any year after 1996, the rules in chapter 5 may apply as well.



You cannot report advance payments of EIC on Form 1040EZ. If you received advance payments of EIC during 2000, you must file Form 1040 or Form 1040A.

Note. If you do not have a qualifying child, STOP here and complete your Form 1040, Form 1040A, or Form 1040EZ and mail it to the IRS. If you do have a qualifying child, see Schedule EIC, later.

**Special instructions for clergy, household employees, and prison inmates.** Use the following special instructions if one of the following situations applies to you.

**Minister or member of a religious order.** If you are filing Schedule SE and line 2 of that schedule includes an amount that is also included on line 7 (Form 1040), print "Clergy" directly to the right of line 60a (Form 1040). Also show the amount included on both lines (for example, "Clergy \$800"). If you received a housing allowance or were provided housing and you were required to include the allowance or the rental value of the parsonage on Schedule SE, line 2, do not include it as nontaxable earned income on line 60b (Form 1040).

**Household employee.** If you were a household employee who did not receive a Form W-2 because your employer paid you less than \$1,200 in 2000, print "HSH" and the amount paid that was not reported on Form W-2 in the space on the dotted line next to line 7 (Form 1040), in the space to the left of line 7 (Form 1040A), or in the space to the right of the words "W-2 form(s)" on line 1 (Form 1040EZ). Also, be sure to include that amount in the total for line 7 of either Form 1040 or Form 1040A, or line 1 of Form 1040EZ.

**Inmates.** If you were an inmate in a penal institution and the total on line 7 (Form 1040 or Form 1040A) or line 1 (Form 1040EZ) includes an amount paid to you for work you performed while an inmate, print "PRI" and the amount paid on the dotted line next to line 7 (Form 1040), in the space to the left of line 7 (Form 1040A), or in the space to the right of the words "W-2 form(s)" on line 1 (Form 1040EZ).

## How To Figure the EIC Yourself

You may be able to use an EIC worksheet in your tax package instead of *EIC Worksheet A* or *B* at the end of this chapter. If you are filing Form 1040EZ, you can use the worksheet in your tax package. If you are filing Form 1040A, you can use the worksheet in your tax package if you answered "No" to the first two questions in *Step 3* of the instructions for lines 38a and b. If you are filing Form 1040, you can use a worksheet in your tax package if you got to *Step 3* of the instructions for lines 60a and 60b and answered "No" to the first five questions in that step.

## How To Use EIC Worksheets A and B

Use *EIC Worksheet A* (page 28) or *EIC Worksheet B* (page 29) to figure the amount of your EIC. This section explains how to use these worksheets and how to report the EIC on your return.

**EIC Worksheet A.** Use *EIC Worksheet A* if you are not self-employed, a church employee who files Schedule SE, or a statutory employee filing Schedule C or C–EZ. You will need the amounts you figured in the worksheets earlier in this chapter to complete *EIC Worksheet A*.

**EIC Worksheet B.** Use *EIC Worksheet B* if you are self-employed, a church employee who files Schedule SE, or a statutory employee filing Schedule C or C–EZ. You will need the amounts you figured in the worksheets earlier in this chapter to complete *EIC Worksheet B.* If any of the following situations apply to you, read the paragraph and then complete *EIC Worksheet B.* 

**Net earnings from self-employment.** If your net earnings from self-employment are \$400 or more, be sure to correctly fill out Schedule SE (Form 1040) and pay the proper amount of self-employment tax. If you do not, you may not get all the EIC you are entitled to.

Tip: Keep your tax return handy while you complete EIC Worksheet A or B.

When to use the optional methods of figuring net earnings. Using the optional methods on Schedule SE to figure your net earnings from self-employment may qualify you for the EIC or give you a larger credit. If your net earnings (without using the optional methods) are less than \$1,600, see Publication 533, *Self-Employment Tax*, and the instructions for Schedule SE, for details about the optional methods.

**When both spouses have self-employment income.** You must complete both Parts 1 and 2 of *EIC Worksheet B* if all of the following conditions apply to you.

- 1) You are married filing a joint return.
- 2) Both you and your spouse have income from self-employment.
- You or your spouse files a Schedule SE and the other spouse does not file Schedule SE.

**Statutory employees.** Statutory employees report wages and expenses on Schedule C or C–EZ. They do not file Schedule SE. If you are a statutory employee, enter amounts from Schedule C or C–EZ in Part 3 when you complete *EIC Worksheet B*.

# Special Instructions for Clergy, Household Employees, and Prison Inmates

Use the following special instructions if one of the following situations applies to you.

**Minister or member of a religious order.** If you are filing Schedule SE and line 2 of that schedule includes an amount that is also included on line 7 (Form 1040), print "Clergy" directly to the right of line 60a (Form 1040). Also show the amount included on both lines (for example, "Clergy \$800"). If you received a housing allowance or were provided housing and you were required to include the allowance or the rental value of the parsonage on Schedule SE, line 2, do not include it as nontaxable earned income on line 60b (Form 1040).

**Household employee.** If you were a household employee who did not receive a Form W–2 because your employer paid you less than \$1,200 in 2000, print "HSH" and the amount paid that was not reported on Form W–2 in the space on the dotted line next to line 7 (Form 1040), in the space to the left of line 7 (Form 1040A), or in the space to the right of the words "W–2 form(s)" on line 1 (Form 1040EZ). Also, be sure to include that amount in the total for line 7 of either Form 1040 or Form 1040A, or line 1 of Form 1040EZ.

**Inmates.** If you were an inmate in a penal institution and the total on line 7 (Form 1040 or Form 1040A) or line 1 (Form 1040EZ) includes an amount paid to you for work you performed while an inmate, print "PRI" and the amount paid on the dotted line next to line 7 (Form 1040), in the space to the left of line 7 (Form 1040A), or in the space to the right of the words "W-2 form(s)" on line 1 (Form 1040EZ).

## Schedule EIC

You must complete and attach Schedule EIC to your tax return if you have a qualifying child and are claiming the EIC. Schedule EIC provides IRS with information about your qualifying children, including their names, ages, SSNs, relationship to you, and the amount of time they lived with you during the year. An example of a filled-in Schedule EIC is shown on page 38.



If you are required to complete and attach Schedule EIC but do not, it will take longer to process your return and issue your refund.

EIC Worksheet	A—Earned Income Credit (EIC)	Keep for Your Records
	Do not use this worksheet if you are self-employed or a church emp filing Schedule SE or you are filing Schedule C or C-EZ as a statutor employee. Instead, use EIC Worksheet B.	
Part 1	1. Enter your total earned income from Worksheet 2.	
All Filers Using Worksheet A	2. Look up the amount on line 1 above in the EIC Table in the Appendix to find the credit. Enter the credit here.	2
	If line 2 is zero, You cannot take the credit.  Put "No" on Form 1040, line 60a; Form 1040A, line 38a; or Form 1040EZ, line 8a.	
	3. Enter your modified adjusted gross income. (If you filled out Worksheet 3 on page 23, this is the amount on line 17 of that worksheet.)	
	<b>4.</b> Are the amounts on lines 1 and 3 the same?	
	☐ <b>Yes.</b> Skip line 5; enter the amount from line 2 on line 6.	
	□ No. Go to line 5.	
Part 2  Filers Who Answered "No" On Line 4	<ul> <li>5. Is the amount on line 3 less than:</li> <li>\$5,800 if you do not have a qualifying child, or</li> <li>\$12,700 if you have one or more qualifying children?</li> <li>Yes. Leave line 5 blank; enter the amount from line 2 on line 6.</li> <li>No. Look up the amount on line 3 in the EIC Table in the</li> </ul>	5
	Appendix to find the credit. Enter the credit here.  Look at the amounts on lines 2 and 5.  Then, enter the smaller amount on line 6.	
Part 3	<b>6.</b> This is the amount from Part 1 or Part 2 above.	6
Your Earned	7. Enter the amount of alternative minimum tax from Form 1040, line 41, or included in the total on Form 1040A, line 26, if any.	7
Income Credit	8. Subtract line 7 from line 6. This is your earned income credit.	8
	Reminder—	Enter this amount on line 60a (Form 1040); line
	√ Be sure you entered the amount and the type of any nontaxable earned income (Worksheet 2, line 11) on Form 1040, line 60b; Form 1040A, line 38b; or Form 1040EZ, line 8b.	38a (Form 1040A); or line 8a (Form 1040EZ)
	√ If you have a qualifying child, complete and attach Schedule EIC. Tax Return	Tax Return
	If your EIC was reduced or disallowed for any year after 1996, chapter 5 to find out if you must file Form 8862 to take the cree for 2000.	



#### EIC Worksheet B—Earned Income Credit (EIC) Keep for Your Records Use this worksheet if you were self-employed or you are filing Schedule SE because you had TIP: You can tear this church employee income, or you are filing Schedule C or C-EZ as a statutory employee. worksheet from the Complete the parts below (Parts 1-3) that apply to you. Then, go to Part 4. booklet before you begin If you are married filing a joint return, include your spouse's amounts, if any, with yours to figure the amounts to enter in Parts 1 through 3. 1a. Enter the amount from Schedule SE, Section A, line 3, or Part 1 1a Section B, line 3, whichever applies. Self-Employed 1b b. Enter any amount from Schedule SE, Section B, line 4b or line 5a. and People 1c c. Add lines 1a and 1b. With Church d. Enter the amount from Schedule SE, Section A, line 6, or 1d **Employee** Section B, line 13, whichever applies. Income, Filing e. Subtract line 1d from 1c. Schedule SE 1e 2. Do not include on these lines any statutory employee income or any amount exempt from Part 2 self-employment tax as the result of the filing and approval of Form 4029 or Form 4361. a. Enter any net farm profit (or loss) from Schedule F, line 36, and from farm Self-Employed 2a partnerships, Schedule K-1 (Form 1065), line 15a. NOT Filing **b.** Enter any net profit (or loss) from Schedule C, line 31; Schedule C-EZ, Schedule SE line 3; Schedule K-1 (Form 1065), line 15a (other than farming); and 2b Schedule K-1 (Form 1065-B), box 9. For example, your net earnings from self-employment c. Combine lines 2a and 2b. **2**c were less than \$400. Enter the amount from Schedule C, line 1, or Schedule C-EZ, line 1, that Part 3 3 you are filing as a statutory employee. Statutory **Employees** Filing Schedule C or C-EZ Part 4 4a 4a. Combine lines 1e, 2c, and 3. 4b b. Enter your nontaxable earned income from Worksheet 2, line 11. All Self-Employed, **People With Church** 4c c. Enter your taxable earned income from Worksheet 2, line 7. Employee Income, and Statutory d. Combine lines 4a, 4b, and 4c. This is your total earned income. 4d **Employees** If line 4d includes If you have: income on which • 2 or more qualifying children, is line 4d less than \$31,152? you should have paid • 1 qualifying child, is line 4d less than \$27,413? self-employment tax • No qualifying children, is line 4d less than \$10,380? but did not, the IRS may reduce your Yes. If you want the IRS to figure your credit, see page 25. If you want to credit by the amount figure the credit yourself, enter the amount from line 4d on line 6 (page 31). of self-employment tax not paid. No. STOP You cannot take the credit. Put "No" on Form 1040, line 60a; Form 1040A, line 38a; or Form 1040EZ, line 8a.

EIC Worksheet B—Continued

Keep for Your Records

#### Part 5

#### All Filers Using Worksheet B

- **6.** Enter your total earned income from Part 4, line 4d, of this worksheet.
- 6
- Look up the amount on line 6 above in the EIC Table in the Appendix to find the credit. Enter the credit here.

7	
'	

If line 7 is zero, STOP You cannot take the credit. Put "No" on Form 1040, line 60a; Form 1040A, line 38a; or Form 1040EZ, line 8a.

**8.** Enter your modified adjusted gross income. (If you filled out Worksheet 3 on page 23, this is the amount on line 17 of that worksheet.)

_		
8		

**9.** Are the amounts on lines 8 and 6 the same?

Yes.	Skip	line	10;	enter	the	amount	from	line	7	on	line	11.
------	------	------	-----	-------	-----	--------	------	------	---	----	------	-----

- □ No. Go to line 10.
- **10.** Is the amount on line 8 less than:
  - \$5,800 if you do not have a qualifying child, or
  - \$12,700 if you have one or more qualifying children?
  - ☐ Yes. Leave line 10 blank; enter the amount from line 7 on line 11.
  - □ No. Look up the amount on line 8 in the EIC Table in the Appendix to find the credit. Enter the credit here.

    Look at the amounts on lines 10 and 7.

    Then, enter the smaller amount on line 11.

#### Part 6

# Your Earned Income Credit

- 11. This is the amount from Part 5 above.
- **12.** Enter the amount of alternative minimum tax from Form 1040, line 41, or included in the total on Form 1040A, line 26, if any.
- 13. Subtract line 12 from line 11. This is your earned income credit.

# 11 12

Enter this amount on line 60a (Form 1040); line 38a (Form 1040A); or

13

#### Reminder—

- √ Be sure you entered the amount and the type of any nontaxable earned income (Worksheet 2, line 11) on Form 1040, line 60b; Form 1040A, line 38b; or Form 1040EZ, line 8b.
- $\sqrt{}$  If you have a qualifying child, complete and attach Schedule EIC.







If your EIC was reduced or disallowed for any year after 1996, see chapter 5 to find out if you must file Form 8862 to take the credit for 2000.

# **Chapter 5.** Disallowance of the EIC



If your earned income credit (EIC) for any year after 1996 was denied (disallowed) or reduced by the IRS, you may need to complete an additional form to claim the credit for 2000.

This chapter is for people whose earned income credit (EIC) for any year after 1996 was denied or reduced by the IRS. If this applies to you and you want to claim the credit for 2000, you may need to complete and attach Form 8862, *Information To Claim Earned Income Credit After Disallowance*, to your 2000 return. This chapter explains when you need to attach Form 8862.

This chapter also explains the rules for certain people who cannot claim the EIC for a period of years because their EIC was denied or reduced.

#### Form 8862

If your EIC for any year after 1996 was denied or reduced for any reason other than a mathematical or clerical error, you must attach a completed Form 8862 to your next tax return if you wish to claim the EIC. The date on which your EIC was denied and the date on which you file your 2000 return affect whether you need to attach Form 8862 to your 2000 return or to a later return. The following examples demonstrate whether Form 8862 is required for 2000 or 2001.

Example: Form 8862 required for 2000

**Example 1.** You claimed the EIC on your 1999 tax return, which you filed in March 2000. The IRS questioned the EIC, you were unable to support your claim, and, in September 2000, you received a statutory notice of deficiency telling you that an adjustment would be assessed unless you filed a petition in the Tax Court within 90 days. You did not act on this notice within 90 days. Therefore, your EIC was denied in December 2000. If you wish to claim the EIC on your 2000 return, you must complete and attach Form 8862 to your return.

#### Example: Form 8862 required for 2001

**Example 2.** The facts are the same as in *Example 1*, except that you received the statutory notice of deficiency in February 2001. Because the 90-day period referred to in the statutory notice is not over when you are ready to file your return for 2000, you should not attach Form 8862 to your 2000 return. However, if you wish to claim the EIC for the year 2001, you must complete and attach Form 8862 to your return for that year.

**Exception for mathematical or clerical errors.** If your EIC was denied or reduced as a result of a mathematical or clerical error, do not attach Form 8862 to your next tax return. For example, if your arithmetic is incorrect, the IRS can correct it. If you do not provide a correct social security number, the IRS can deny the EIC. These kinds of errors are called mathematical or clerical errors.

**Omission of Form 8862.** If you are required to attach Form 8862 to your 2000 tax return, and you claim the EIC without attaching a completed Form 8862, your claim will be automatically denied. This is considered a mathematical or clerical error. You will not be permitted to claim the EIC without a completed Form 8862.

**Additional documentation may be required.** You may have to provide IRS with additional documentation before a refund relating to the EIC you claim is released to you even if you attach a properly completed Form 8862 to your return.

# Are You Prohibited From Claiming the EIC for a Period of Years?

If your EIC for any year after 1996 was denied and it was determined that your error was due to reckless or intentional disregard of the EIC rules, then you cannot claim the EIC for the next 2 years. If your error was due to fraud, then you cannot claim the EIC for the next 10 years. The date on which your EIC was denied and the date on which you file your 2000 return affect the years for which you are prohibited from claiming the EIC. The following examples demonstrate which years you are prohibited from claiming the EIC.

#### Examples:

Cannot claim EIC for 2 years

**Example 3.** You claimed the EIC on your 1999 tax return, which you filed in March 2000. In October 2000, the IRS denied your claim and determined that your error was due to reckless or intentional disregard of the EIC rules. You cannot claim the EIC for tax year 2000 or 2001. If you wish to claim the EIC on your return for 2002, you must complete and attach Form 8862 to your return for 2002.

**Example 4.** The facts are the same as in *Example 3,* except that the IRS did not disallow your 1999 EIC until after you filed your 2000 return. You cannot claim the EIC for tax year 2001 or 2002. If you wish to claim the EIC on your return for 2003, you must complete and attach Form 8862 to your return for 2003.

#### Example:

Cannot claim EIC for 10 years

**Example 5.** You claimed the EIC on your 1999 tax return, which you filed in February 2000. In December 2000, the IRS denied your claim and determined that your error was due to fraud. You cannot claim the EIC for tax years 2000 through 2009. If you wish to claim the EIC on your return for 2010, you must complete and attach Form 8862 to your return for 2010.

# **Chapter 6.** Advance Payment of EIC in 2001



You can receive part of your 2001 EIC in your paycheck by completing a form and giving it to your employer.

Do you expect to be eligible for the EIC this year (2001) and to have a qualifying child? If so, you can choose to get payments of the EIC in your paycheck now instead of waiting to get your EIC all at once in 2002 when you file your tax return for the year 2001. These payments are called advance EIC payments. This chapter explains how you may be able to get them this year and how to report them on your tax return.

**Example.** In March of 2001, John and Tom worked together. Tom told John that he gets \$40 added to his paycheck each month because of the earned income credit. John would like to get an extra amount every month too. John needs to find out if he can claim the EIC in 2001. He should answer the questions in *Step 1* below and then, if he is eligible for advance EIC payments, go to *Step 2*.

**Note.** Chapters 1 through 5 of this publication are about the EIC you claim on your 2000 tax return. This chapter is about the EIC you **expect** to claim on your 2001 tax return.

# Step 1 Find Out If You Are Eligible for Advance Payments of the EIC

Answer the following three questions to see if you are eligible for advance payments of EIC.

**Note.** When the question says "expect," you do not have to know that you will be able to answer "Yes" when you file your tax return. You can only make a best guess that you will be able to answer "Yes."

Question 1.-

Do you expect to have a qualifying child? (See the definition of qualifying child beginning on page 11.)

Yes. 
Go to Question 2.

You cannot get advance payments of EIC.

Ouestion 2. -

Do you expect that your earned income and modified adjusted gross income will each be less than about \$28,000?

☐ Yes. ☐ No. STOP You cannot get advance payments of EIC.

#### Example:

How advance payment of EIC works

#### Tin:

See the 2001 Form W-5 for the exact amount.
Earned income and modified AGI are explained on pages 8 and



#### Tip:

If you are a farm worker paid on a daily basis, your employer is not required to pay you advance EIC. Also, you cannot get advance EIC unless your wages are subject to federal income tax, social security tax, or Medicare tax withholding.

Question 3. -

Do you expect to be eligible for EIC in 2001 as explained in chapters 1, 2, 3, and 4?

Go to Step 2.

No. [STOP]
You cannot get advance payments of EIC.

Not Sure.


Read the rules in chapters 1, 2, 3, and 4 and/or the instructions for Form W-5. Then answer "Yes" or "No."

**Note.** The rules in chapters 1, 2, 3, and 4 are expected to be the same for 2001, except that you will be allowed to have more earned income, a higher modified AGI, and possibly more investment income. The correct amounts for 2001 are in the instructions for the 2001 Form W-5.

# Step 2 Complete Form W-5 and Give It to Your Employer

If you answered "Yes" to all the questions in *Step 1*, and you wish to get part of your EIC now, you must give your employer a Form W–5 for 2001.

After you have read the instructions and completed Form W-5, give the lower part of the form to your employer. Keep the top part for your records. A part of a blank Form W-5 is shown here.



You may get only part of your EIC during the year in advance payments. You will get the rest of the EIC you are entitled to when you file your tax return in 2002 and claim the EIC.

#### Frequently Asked Questions About Form W-5

- **1.** How do I get Form W-5? Ask your employer for the form. Or, see *How To Get Tax Help* on page 49.
- 2. What should I do if I have more than one employer? Give a Form W-5 to only one employer.
- 3. Can I give my employer a Form W-5 if my spouse has given her employer a Form W-5? Yes.
- **4.** How often do I have to file Form W-5? The year 2001 Form W-5 you give to your employer is valid until December 31, 2001. If you expect to be eligible for EIC in 2002 and you want to receive advance payments, you must give your employer a new Form W-5 in 2002. Do this each year you expect to be eligible for the EIC.
- 5. What should I do if my situation changes after I give Form W-5 to my employer? Give your employer a new Form W-5 if any situation shown in the following table applies to you for 2001.

Table 4. Changes to Advance EIC Status

IF	THEN you must give your employer a new Form W-5. To indicate your change, check
You no longer have a qualifying child	"No" on line 2.
You are no longer eligible for the EIC	"No" on line 1.
You no longer want advance payments	"No" on line 1.
Your spouse files Form W-5 with his or her employer	"Yes" on line 4.

#### Step 3 How To Report Advance Payments of EIC

If you received advance payments of EIC in 2000, see *Important Reminders* on page 3 for information on reporting these payments.

If you receive advance payments of EIC in 2001, you must file a 2001 tax return (even if you would not otherwise have to file) to report the payments and claim any additional EIC. Box 9 of your Form W-2 will show the amount you received. See the instructions for Form 1040 or Form 1040A for the line number on which you report advance payments of EIC.

If you receive advance payments of EIC in 2001, and you later find out that you are not eligible for some or all of them, you still must report them on your tax return.



You cannot use Form 1040EZ to report your advance payments. You must file Form 1040 or Form 1040A.

# **Chapter 7.** Detailed Examples



The next few pages contain four detailed examples (with a filled-in Schedule EIC and EIC Worksheets) that may be helpful if you have questions about claiming the EIC.

#### Example:

Cynthia and Jerry Grey have two children and are both employed.

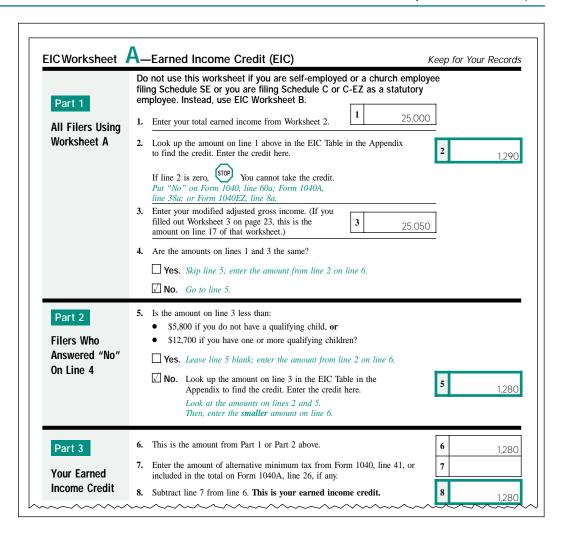
### **Example 1. Cynthia and Jerry Grey**

Cynthia and Jerry Grey have two children, Kirk, age 8, and Susanne, age 6. The children lived with Cynthia and Jerry for all of 2000. Cynthia earned wages of \$15,000 and Jerry had wages of \$10,000. The Greys received \$50 in interest on their savings account. They had no other income in 2000.

Cynthia and Jerry have the 2000 Form 1040A and instructions. They want to see if they qualify for the EIC, so they follow the steps for lines 38a and 38b in the instructions.

- **Step 1.** The amount Cynthia and Jerry entered on Form 1040A, line 20, was \$25,050. They both have valid social security numbers (SSNs) that allow them to work. They will file a joint return. Neither Cynthia nor Jerry is a nonresident alien. Therefore, the answers they give to the questions in *Step 1* allow them to proceed to *Step 2*.
- **Step 2.** The only investment income the Greys have is their \$50 interest income. That amount is not more than \$2,400, so they go to *Step 3*.
- **Step 3.** In *Step 3* of the instructions for lines 38a and 38b, the Greys find out that they do not have to use Publication 596. However, they decide to get and use the publication because they heard that it has information they want about advance EIC. When they read Publication 596, they find that they have already met *Rules 1 5* and can start with *Rule 6*.
- **Rule 6.** The Greys meet this rule because they have earned income (Cynthia's and Jerry's wages). They go to *Rule 7* in chapter 2 because they believe they have qualifying children.
- **Rule 7.** Cynthia and Jerry meet this rule because both Kirk and Susanne meet the relationship, residency, and age tests. In addition, both children have valid SSNs.
- **Rule 8.** The Greys meet this rule because Kirk and Susanne are not qualifying children of anyone else.
- **Rule 9.** Cynthia and Jerry meet this rule because they themselves are not qualifying children of anyone else. They meet all the rules so far so they go to chapter 4.
- **Rule 14.** Cynthia and Jerry complete *Worksheet 2* (not shown) and figure their total earned income to be \$25,000, the amount of their combined wages. They meet this rule.
- **Rule 15.** Cynthia and Jerry's AGI is \$25,050 (\$25,000 + \$50), the amount on line 19a of their Form 1040A. They have no tax-exempt income or partly nontaxable pensions or annuities, so their modified AGI is also \$25,050. They meet *Rule 15*.

**Completing EIC Worksheet A.** Cynthia and Jerry want to figure their EIC themselves, so they complete *EIC Worksheet A* (shown here). They complete *EIC Worksheet A*, rather than *EIC Worksheet B*, because they are *not* self-employed, church employees, or filing Schedule C or C–EZ as statutory employees.



- 1) Cynthia and Jerry enter their total earned income (\$25,000) on line 1.
- 2) They look up \$25,000 in the EIC Table in the *Appendix* for *Two children*. They enter the amount of \$1,290 on line 2.
- 3) They enter on line 3 their modified AGI (\$25,050) and see that it is different from the amount on line 1.
- 4) They look up \$25,050 in the EIC Table and enter the amount of \$1,280 on line 5.
- 5) They enter \$1,280 on line 6. This is the smaller of the line 2 amount (\$1,290) and the line 5 amount (\$1,280).
- 6) The Greys do not owe alternative minimum tax (line 7) so they enter their EIC of \$1,280 on line 8. They also enter that amount on line 38a of their Form 1040A. They will now complete Schedule EIC (shown here) and attach it to their return. They will keep *EIC Worksheet A* for their records.



#### SCHEDULE EIC (Form 1040A or 1040)

#### **Earned Income Credit**

Qualifying Child Information



OMB No. 1545-0074 2000

Attachment Sequence No. 43

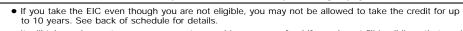
Complete and attach to Form 1040A or 1040 only if you have a qualifying child.

Your social security number 333 | 00| 5555

Name(s) shown on return

Cynthia and Jerry Grey

See the instructions for Form 1040A, lines 38a and 38b, or Form 1040, lines 60a and 60b, to make sure that (1) you can take the EIC and (2) you have a qualifying child. Before you begin:



- It will take us longer to process your return and issue your refund if you do not fill in all lines that apply for each qualifying child.
- Be sure the child's name on line 1 and social security number (SSN) on line 2 agree with the child's

2	ualifying Child Information	Ch	ild 1	C	Child 2	
1	Child's name  If you have more than two qualifying children, you only have to list two to get the maximum credit.	First name Kirk	Grey	First name Susar	Last name	
2	Child's social security number (SSN) The child must have an SSN as defined on page 43 of the Form 1040A instructions or page 43 of the Form 1040 instructions unless the child was born and died in 2000. If your child was born and died in 2000 and did not have an SSN, enter "Died" on this line and attach a copy of the child's birth certificate.	123 00	5678	987	00 4321	
3	Child's year of birth	Year 1 9 If born after 198 and 4b; go to lin		Year 1 9 9 5 If born after 1981, skip lines 4a and 4b; go to line 5.		
	If the child was born before 1982— Was the child under age 24 at the end of 2000 and a student?	Yes.  Go to line 5.	No. Continue	Yes.  Go to line 5.	No. Continue	
b	Was the child permanently and totally disabled during any part of 2000?	Yes.  Continue	No. The child is not a qualifying child.	Yes.  Continue	No. The child is not qualifying child.	
5	Child's relationship to you (for example, son, daughter, grandchild, foster child, etc.)	S	son	dau	ghter	
6	Number of months child lived with you in the United States during 2000					
	<ul> <li>If the child lived with you for more than half of 2000 but less than 7 months, enter "7".</li> <li>If the child was born or died in 2000 and your home was the child's home for the entire time he or she was alive during 2000, enter "12".</li> </ul>	Do not enter mo	12 months re than 12 months.	Do not enter more than 12 months		
	·	2001	ou want part of the EP To see if you qualif	y, get Form W-5	from your employe	

#### Example:

David and Judy Brown have three children, a business profit, a business loss, and nontaxable earned income.


#### **Example 2. David and Judy Brown**

David and Judy Brown have three children—Karl, age 4, and twins, Karin and Susan, age 2. David worked and earned \$17,200. He asked his employer to contribute \$1,200 of his pay to a 401(k) plan, so he will pay tax on only \$16,000 (\$17,200 – \$1,200). He received \$1,500 in unemployment compensation. David also began a consulting business. After expenses, David had a loss of \$1,000. Judy made crafts and sold them at a flea market. She had a profit of \$706. In addition, David and Judy received \$50 in interest from a savings account.

Judy completes Schedule C–EZ and reports the \$706 profit. She also completes Schedule SE and figures self-employment tax of \$100. She puts this figure on line 52 (Form 1040) and deducts \$50, one-half of her self-employment tax, on line 27 (Form 1040).

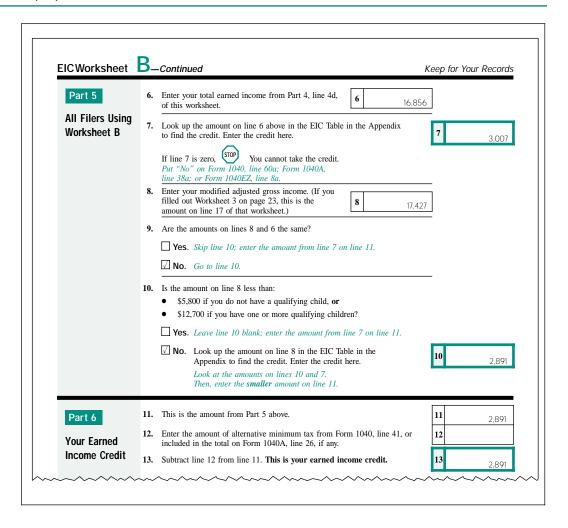
David completes Schedule C and reports his \$1,000 loss. David and Judy combine their Schedules C and C-EZ to report a loss of \$294 (\$706 – \$1,000) on line 12 of their Form 1040. David will not complete Schedule SE because he does not have any net earnings from self-employment.

David and Judy follow the steps in their Form 1040 instructions to claim the EIC. The only investment income they have is the \$50 interest from their savings account. They find out in Step 3 of the Form 1040 instructions that, because they are claiming a loss on line 12 of Form 1040, they must use Publication 596 to see if they can take the EIC. When they receive Publication 596, they read Table 2, *Where to begin if you were sent here from the instructions for Form 1040 or Form 1040A*, on page 2 and find that they can start with *Rule 6* on page 8. In *Rule 7*, they determine that all three children are qualifying children. In chapter 4, the Browns figure their nontaxable earned income to be \$1,200 (David's contribution to a 401(k) plan) and their taxable earned income to be \$16,000. They complete *Worksheet 3* (shown here) and figure their modified AGI to be \$17,427.



- **Completing EIC Worksheet B.** Because the Browns have self-employment income and want to figure their credit themselves, they complete *EIC Worksheet B* (shown here).
- **Part 1.** David and Judy begin *EIC Worksheet B* with Part 1 because Judy is self-employed and will file Schedule SE. They enter \$706 and \$50 from Judy's Schedule SE on lines 1a and 1d respectively. They figure line 1e to be \$656 (\$706 \$50).
- **Part 2.** Because David is not filing Schedule SE, the Browns enter David's \$1,000 loss on lines 2b and 2c. They skip **Part 3** because neither David nor Judy is a statutory employee.
- **Part 4.** The Browns combine lines 1e, 2c, and 3 and enter the result on line 4a. They enter their nontaxable earned income of \$1,200 on line 4b and their taxable earned income of \$16,000 on line 4c. They figure their total earned income on line 4d to be \$16,856. Because that amount is less than \$31,152, they qualify for the credit, so they enter their total earned income on line 6.
- **Part 5.** David and Judy look up the amount on line 6 (\$16,856) in the EIC Table for *Two children*. They enter the amount of \$3,007 on line 7. They enter their modified AGI amount (\$17,427 from *Worksheet 3*) on line 8 and see that it is different from the amount on line 6. They look up \$17,427 in the EIC Table and enter the amount of \$2,891 on line 10. They enter \$2,891 on line 11. This is the smaller of the line 7 amount (\$3,007) and the line 10 amount (\$2,891).
- **Part 6.** The Browns do not owe AMT (line 12) so they enter their EIC of \$2,891 on line 13. They also enter that amount on line 60a of their Form 1040. They enter "\$1,200" and "401(k) contribution" on line 60b to show their nontaxable earned income. They will now complete Schedule EIC (not shown), including information for two of their three children, and attach it to their return. They will keep *EIC Worksheet B* for their records.

ic worksneet	B—Earned Income Credit (EIC)	Keep foi	r Your Reco
	you were self-employed or you are filing Schedule SE because you had ome, or you are filing Schedule C or C-EZ as a statutory employee.	TIP: You can tea	
√ Complete the pa	rts below (Parts 1-3) that apply to you. Then, go to Part 4.	worksheet i booklet bef	from the fore you begin
	ed filing a joint return, include your spouse's amounts, if any, ure the amounts to enter in Parts 1 through 3.		
Part 1	1a. Enter the amount from Schedule SE, Section A, line 3, or Section B, line 3, whichever applies.	1a	700
Self-Employed	<b>b.</b> Enter any amount from Schedule SE, Section B, line 4b or line 5a.	+ 1b	
and People With Church	c. Add lines 1a and 1b.	= 1c	70
Employee	d. Enter the amount from Schedule SE, Section A, line 6, or Section B, line 13, whichever applies.	- 1d	50
Income, Filing Schedule SE	e. Subtract line 1d from 1c.	= 1e	65
Part 2	2. Do not include on these lines any statutory employee income or any amor self-employment tax as the result of the filing and approval of Form 4029		
Self-Employed	a. Enter any net farm profit (or loss) from Schedule F, line 36, and from far partnerships, Schedule K-1 (Form 1065), line 15a.	m 2a	
NOT Filing Schedule SE For example, your	b. Enter any net profit (or loss) from Schedule C, line 31; Schedule C-EZ, line 3; Schedule K-I (Form 1065), line 15a (other than farming); and Schedule K-I (Form 1065-B), box 9.	2b	(1,000
net earnings from self-employment were less than \$400.	c. Combine lines 2a and 2b.	= 2c	(1,000
Part 3	3. Enter the amount from Schedule C, line 1, or Schedule C-EZ, line 1, that you are filing as a statutory employee.	3	
Statutory	you are ming as a statutory employee.		
Employees Filing Schedule C or C-EZ			
Part 4	<b>4a.</b> Combine lines 1e, 2c, and 3.	4a	(344
All Self-Employed,	<b>b.</b> Enter your nontaxable earned income from Worksheet 2, line 11.	+ 4b	1,20
People With Church Employee Income,	c. Enter your taxable earned income from Worksheet 2, line 7.	+ 4c	16,00
and Statutory			



#### Example:

Sharon Rose does not have a qualifying child, and her modified AGI is too high for her to claim the EIC.

### **Example 3. Sharon Rose**

Sharon Rose is age 63 and retired. She received \$7,000 in social security benefits during the year and \$4,850 from a part-time job. She received pension payments of \$6,000. Only \$5,000 of those payments are taxable. Sharon had no other income. She lived alone in the United States for the entire year and cannot be claimed as a dependent on anyone else's return. She does not have any investment income and does not have a qualifying child.

Sharon reads the steps for eligibility in her Form 1040A instructions. In Step 3 she discovers that, because part of her pension is not taxable, she must use Publication 596 to find out if she can get the EIC.

To find her modified AGI, Sharon starts with her AGI of \$9,850 (\$4,850 + \$5,000), the amount on line 20 of her Form 1040A. To that amount, she adds \$1,000, the nontaxable part of her pension. The result is her modified AGI, \$10,850, which is not less than \$10,380 (the limit on modified AGI for people who do not have a qualifying child). She cannot take the EIC. She completes the rest of her Form 1040A and files it with the IRS.

#### Example:

Steve and Linda Green have two children, a loss from a dairy farm, and a net capital gain from selling cows.

#### **Example 4. Steve and Linda Green**

Steve and Linda Green have two children, Amy, age 8, and Carol, age 10, who lived with them all year.

Steve owns and operates a dairy farm that had a loss of \$2,000 in 2000. Steve reports this loss on Schedule F and on Form 1040, line 18. Steve qualifies and chooses to use the optional method to figure net earnings, so he uses Section B of Schedule SE. He enters \$1,600 on lines 15 and 4b of Section B of Schedule SE. Steve figures self-employment tax of \$244. He deducts one-half of it (\$122) on line 27 (Form 1040).

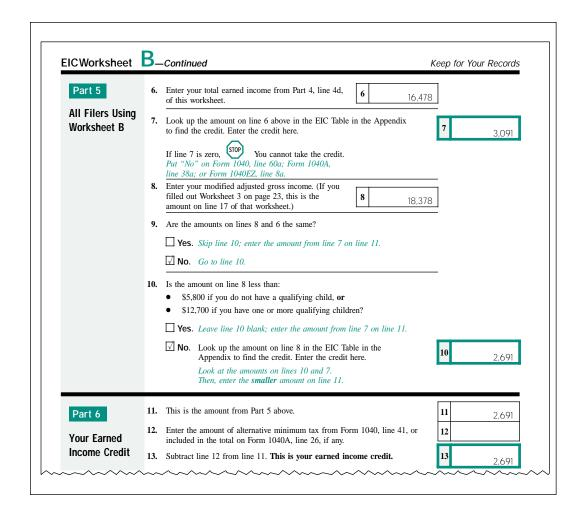
Linda had wages of \$15,000, which she reports on Form 1040, line 7. She also received advance EIC payments of \$1,140, which she reports on Form 1040, line 55.

Steve and Linda had a \$1,000 loss from the sale of stock and a \$5,000 gain from the sale of raised dairy cows they had held for 3 years. They report the \$5,000 gain on Form 4797, Sales of Business Property. They do not have any other sales to report on Form 4797, so they enter \$5,000 on line 7, column (g), of Form 4797 and on line 11, column (f), of Schedule D. (They have no prior year section 1231 losses.) They report their net capital gain of \$4,000 from Schedule D on Form 1040, line 13.

The Greens read Publication 596 to see if they can claim the EIC. They use *Worksheet 1* (shown here) to figure their investment income, which is zero. They use *Worksheet 3* (not shown) to figure their modified AGI. They start with their AGI of \$16,878 (\$15,000 + \$4,000 - \$2,000 - \$122). When they add 75% of their farm loss to their AGI, they find their modified AGI is \$18,378 (\$16,878 + \$1,500). They find that they are eligible to get the EIC. They use *EIC Worksheet B* (shown here) to figure their EIC of \$2,691. They also complete Schedule EIC (not shown) and attach it to their Form 1040.

	Interest and Dividends		
	1. Enter any amount from Form 1040, line 8a.		1.
orm	<ol><li>Enter any amount from Form 1040, line 8b, plus any amount on Form 8814, line 1b.</li></ol>		2.
040	3. Enter any amount from Form 1040, line 9.		3
	4. Enter the amount from Form 1040, line 21, that is from Form 8814 if you are filing that form to report your child's interest and dividend income on your return. (See instructions below for line 4 if your child received an Alaska Permanent Fund dividend.)		4
	Capital Gain Net Income		
	<ul><li>5. Enter the amount from Form 1040, line 13. If the amount on that line is a loss, enter zero.</li><li>6. Enter any gain from Form 4797, Sales of Business Property,</li></ul>	5. 4,000	_
	line 7, column (g). If the amount of that line is a loss, enter zero. (But, if you completed lines 8 and 9 of Form 4797, enter the amount from line 9, column (g) instead.)	6 5,000	_
~~~~	7. Subtract line 6 of this worksheet from line 5 of this worksheet. (If the result is less than zero, enter zero.)	~~~~	70
~~~	~~~~~~~~~~~~~~~~~~~~~~~~~~~~~~~~~~~~~~		·····
	14. Add the amounts on lines 1, 2, 3, 4, 7, 10, and 13. Enter the total. <b>This is your investment income.</b>		140

IC Worksheet	Keep for Your Records  TIP: You can tear this worksheet from the booklet before you begin				
Use this worksheet in church employee inc  √ Complete the pa  √ If you are marring with yours to fig					
Part 1	1a. Enter the amount from Schedule SE, Section A, line 3, or Section B, line 3, whichever applies.	1a			
Self-Employed	b. Enter any amount from Schedule SE, Section B, line 4b, or line 5a.	+ 1b	1,600		
and People With Church	c. Add lines 1a and 1b.	= 1c	1,600		
Employee Income, Filing	d. Enter the amount from Schedule SE, Section A, line 6, or Section B, line 13, whichever applies.	_ ld	122		
Schedule SE	e. Subtract line 1d from 1c.	= 1e	1,478		
~~~~~	^~~~~	^~~	~~~		
Part 4	<b>4a.</b> Combine lines 1e, 2c, and 3.	4a	1,478		
All Self-Employed.	<b>b.</b> Enter your nontaxable earned income from Worksheet 2, line 11.	+ 4b	0		
People With Church Employee Income,	c. Enter your taxable earned income from Worksheet 2, line 7.	+ 4c	15,000		
and Statutory Employees	d. Combine lines 4a, 4b, and 4c. This is your total earned income.	= 4d	16,478		



# **Appendix**

## 2000 Earned Income Credit (EIC) Table



This is **not** a tax table.

1. To find your credit, read down the "At least – But less than" columns and find the line that includes the amount you were told to look up from your EIC Worksheet.

**2.** Then, read across to the column that includes the number of qualifying children you have. Enter the credit from that column on your EIC Worksheet.

**Example.** If you have one qualifying child and the amount you are looking up from your EIC Worksheet is \$4,875, you would enter \$1,658.

\$1 \$50 \$2 \$9 \$10 2,200 2,250 170 757 890 4,400 4,450 339 1,505 1,770 6,600 6,650 287 50 100 6 26 30 2,250 2,300 174 774 910 4,450 4,500 342 1,522 1,790 6,650 6,700 283 100 150 10 43 50 2,300 2,350 178 791 930 4,500 4,550 346 1,539 1,810 6,700 6,750 280 150 200 13 60 70 2,350 2,400 182 808 950 4,550 4,600 350 1,556 1,830 6,750 6,800 276 120 120 120 120 120 120 120 120 120 120	2,270 2,670 2,287 2,690 2,304 2,710 2,321 2,730 2,338 2,750 2,353 2,770 2,353 2,790 2,353 2,810 2,353 2,830 2,353 2,850
\$1 \$50 \$2 \$9 \$10 2,200 2,250 170 757 890 4,400 4,450 339 1,505 1,770 6,600 6,650 287 : 50 100 6 26 30 2,250 2,300 174 774 910 4,450 4,500 342 1,522 1,790 6,650 6,700 283 : 100 150 10 43 50 2,300 2,350 178 791 930 4,500 4,550 346 1,539 1,810 6,700 6,750 280 : 150 200 13 60 70 2,350 2,400 182 808 950 4,550 4,600 350 1,556 1,830 6,750 6,800 276 : 200 250 17 77 90 2,400 2,450 186 825 970 4,600 4,650 353 1,573 1,850 6,800 276 : 250 300 21 94 110 2,450 2,500 189 842 990 4,650 4,700 353 1,590 1,870 6,850 6,900 268 : 300 350 25 111 130 2,500 2,550 193 859 1,010 4,700 4,750 353 1,607 1,890 6,900 6,950 264 : 350 400 29 128 150 2,550 2,600 197 876 1,030 4,750 4,800 353 1,624 1,910 6,950 7,000 260 : 400 450 33 145 170 2,600 2,650 201 893 1,050 4,800 4,850 353 1,641 1,930 7,000 7,050 257 : 400 450 33 145 170 2,600 2,650 201 893 1,050 4,800 4,850 353 1,641 1,930 7,000 7,050 257 : 400 450 33 145 170 2,600 2,650 201 893 1,050 4,800 4,850 353 1,641 1,930 7,000 7,050 257 : 400 450 33 145 170 2,600 2,650 201 893 1,050 4,800 4,850 353 1,641 1,930 7,000 7,050 257 : 400 450 33 145 170 2,600 2,650 201 893 1,050 4,800 4,850 353 1,641 1,930 7,000 7,050 257 : 400 450 33 145 170 2,600 2,650 201 893 1,050 4,800 4,850 353 1,641 1,930 7,000 7,050 257 : 400 450 350 450 450 450 450 450 450 450 450 450 4	2,270 2,670 2,287 2,690 2,304 2,710 2,321 2,730 2,338 2,750 2,353 2,770 2,353 2,790 2,353 2,810 2,353 2,830 2,353 2,850
250 300 21 94 110 2,450 2,500 189 842 990 4,650 4,700 353 1,590 1,870 6,850 6,900 268 2 300 350 25 111 130 2,500 2,550 193 859 1,010 4,700 4,750 353 1,607 1,890 6,900 6,950 264 2 350 400 29 128 150 2,550 2,600 197 876 1,030 4,750 4,800 353 1,624 1,910 6,950 7,000 260 2 400 450 33 145 170 2,600 2,650 201 893 1,050 4,800 4,850 353 1,641 1,930 7,000 7,050 257 2 400 400 450 33 145 170 2,600 2,650 201 893 1,050 4,800 4,850 353 1,641 1,930 7,000 7,050 257 2 400 400 400 400 400 400 400 400 400 4	2,338 2,750 2,353 2,770 2,353 2,790 2,353 2,810 2,353 2,830 2,353 2,850
	2,353 2,830 2,353 2,850
450       500       36       162       190       2,650       2,700       205       910       1,070       4,850       4,900       353       1,658       1,950       7,050       7,100       253       353         500       550       40       179       210       2,700       2,750       208       927       1,090       4,900       4,950       353       1,675       1,970       7,100       7,150       249       353         550       600       44       196       230       2,750       2,800       212       944       1,110       4,950       5,000       353       1,692       1,990       7,150       7,200       245	2,353 2,870
600       650       48       213       250       2,800       2,850       216       961       1,130       5,000       5,050       353       1,709       2,010       7,200       7,250       241       2,650       2,900       220       978       1,150       5,050       5,100       353       1,726       2,030       7,250       7,300       238       2,700       2,900       2,950       224       995       1,170       5,100       5,150       353       1,743       2,050       7,300       7,350       234       2,750       2,950       3,000       228       1,012       1,190       5,150       5,200       353       1,760       2,070       7,350       7,400       230         750       800       59       264       310       2,950       3,000       228       1,012       1,190       5,150       5,200       353       1,760       2,070       7,350       7,400       230       230	2,353 2,910 2,353 2,930
800       850       63       281       330       3,000       3,050       231       1,029       1,210       5,200       5,250       353       1,777       2,090       7,400       7,450       226       26         850       900       67       298       350       3,050       3,100       235       1,046       1,230       5,250       5,300       353       1,774       2,110       7,450       7,500       222       22         950       7,000       75       332       390       3,150       3,200       243       1,080       1,270       5,350       5,300       5,350       3,181       2,150       7,550       7,600       215	2,353 2,990 2,353 3,010
1,000       1,050       78       349       410       3,200       3,250       247       1,097       1,290       5,400       5,450       353       1,845       2,170       7,600       7,650       211       2,100       7,650       7,700       207       2,100       7,650       7,700       207       2,100       7,700       7,750       203       2,100       7,750       203       2,100       7,750       203       2,100       7,750       7,750       203       2,100       7,750       7,750       1,100       1,100       1,200       90       400       470       3,350       3,400       258       1,148       1,350       5,500       5,500       5,500       353       1,896       2,230       7,750       7,800       199       3,300       3,300       3,300       258       1,148       1,350       5,500       5,500       353       1,896       2,230       7,750       7,800       199       3,300       3,300       258       1,148       1,350       5,500       5,500       353       1,896       2,230       7,750       7,800       199       3,300       3,300       258       1,148       1,350       5,550       5,600       353       1,896	2,353 3,070 2,353 3,090
1,200       1,250       94       417       490       3,400       3,450       262       1,165       1,370       5,600       5,650       353       1,913       2,250       7,800       7,850       195       1,250       1,300       1,350       101       451       530       3,500       3,550       270       1,199       1,410       5,700       5,750       353       1,947       2,290       7,900       7,950       188       1,350         1,350       1,400       105       468       550       3,550       3,600       273       1,216       1,430       5,750       5,800       353       1,947       2,290       7,900       7,950       188       1,350         1,350       1,400       105       468       550       3,550       3,600       273       1,216       1,430       5,750       5,800       353       1,947       2,290       7,950       8,000       184       3,300	2,353 3,150 2,353 3,170
1,400       1,450       109       485       570       3,600       3,650       277       1,233       1,450       5,800       5,850       348       1,981       2,330       8,000       8,050       180       1,500       1,500       1,500       113       502       590       3,650       3,700       281       1,250       1,470       5,850       5,900       345       1,981       2,350       8,050       8,100       176       1,550       1,550       1,550       117       519       610       3,700       3,750       285       1,267       1,490       5,900       5,950       341       2,015       2,370       8,100       8,150       173       1,550       1,600       120       536       630       3,750       3,800       289       1,284       1,510       5,950       6,000       337       2,032       2,390       8,150       8,200       169       3,500       1,500       1,500       1,500       1,500       1,500       1,500       1,500       1,500       1,500       1,500       1,500       1,500       1,500       2,500       1,500       1,500       1,500       1,500       1,500       1,500       1,500       1,500       1,500       1,500	2,353 3,230 2,353 3,250
1,600       1,650       124       553       650       3,800       3,850       293       1,301       1,530       6,000       6,050       333       2,049       2,410       8,200       8,250       165       1,650       1,700       1,750       128       570       670       3,850       3,900       296       1,318       1,550       6,050       6,100       329       2,066       2,430       8,250       8,300       161       3,700       1,750       1,750       1,800       136       604       710       3,950       3,950       300       1,335       1,570       6,100       6,150       326       2,083       2,450       8,300       8,350       157       1,750       1,800       136       6,04       710       3,950       4,000       304       1,352       1,590       6,150       6,200       322       2,100       2,470       8,350       8,400       153       3,400       153       3,500       1,570       6,150       6,200       322       2,100       2,470       8,350       8,400       153       3,500       3,500       3,500       3,500       3,500       3,500       3,500       3,500       3,500       3,500       3,500       3,500	2,353 3,310 2,353 3,330
1,800       1,850       140       621       730       4,000       4,050       308       1,369       1,610       6,200       6,250       318       2,117       2,490       8,400       8,450       150       150         1,850       1,900       143       638       750       4,050       4,100       312       1,386       1,630       6,250       6,300       314       2,134       2,510       8,450       8,500       146       316         1,950       2,000       151       672       790       4,150       4,200       319       1,420       1,670       6,350       6,400       306       2,151       2,530       8,550       8,550       142	2,353 3,390 2,353 3,410
2,000       2,050       155       689       810       4,200       4,250       323       1,437       1,690       6,400       6,450       303       2,185       2,570       8,600       8,650       134         2,050       2,100       159       706       830       4,250       4,300       327       1,454       1,710       6,450       6,500       299       2,202       2,590       8,650       8,700       130         2,150       2,200       166       740       870       4,350       4,400       335       1,488       1,750       6,550       6,600       291       2,236       2,630       8,750       8,800       123	2,353 3,470 2,353 3,490

(Continued)

2000 Earned Income Credit (EIC) Table Continued (Caution. This is not a tax table.)																			
If the ar you are up from workshe	looking the	And No children	One child	Two children	If the are you are up from worksh	looking the	And No children	you ha One child	ve— Two children	up fron	looking the	And No childrer	One child	Two	up from	looking the	And No children	you had	Two children
At least	But less than	You	credit	is—	At least	But less than	You	r credit	is—	At least	But less than	You	r credit	is—	At least	But less than	Your	credit	is—
8,800 8,850 8,900 8,950	8,900 8,950	115	2,353 2,353 2,353 2,353	3,550 3,570	13,850 13,900 13,950 14,000	13,900 13,950 14,000 14,050	0	2,163 2,155 2,147 2,139	3,628 3,617	16,650 16,700 16,750 16,800	16,700 16,750 16,800 16,850	0	1,708 1,700	3,049 3,038 3,028 3,017	19,450 19,500 19,550 19,600	19,500 19,550 19,600 19,650	0	1,269 1,261 1,253 1,245	2,449 2,438
9,000 9,050 9,100 9,150		100	2,353 2,353 2,353 2,353	3,630	14,050 14,100 14,150 14,200	14,100 14,150 14,200 14,250	0	2,131 2,123 2,115 2,108	3,586 3,575	16,850 16,900 16,950 17,000	16,900 16,950 17,000 17,050	0	1,676 1,668	3,007 2,996 2,986 2,975	19,650 19,700 19,750 19,800	19,700 19,750 19,800 19,850	0	1,237 1,229 1,221 1,213	2,406 2,396
9,200 9,250 9,300 9,350	9,250 9,300 9,350 9,400	85 81	2,353 2,353 2,353 2,353	3,710 3,730	14,250 14,300 14,350 14,400	14,300 14,350 14,400 14,450	0	2,100 2,092 2,084 2,076	3,544 3,533	17,050 17,100 17,150 17,200	17,100 17,150 17,200 17,250	0	1,644 1,636	2,965 2,954 2,943 2,933	19,850 19,900 19,950 20,000	19,900 19,950 20,000 20,050	0	1,205 1,197 1,189 1,181	2,364 2,354
9,400 9,450 9,500 9,550	9,450 9,500 9,550 9,600	69 65	2,353 2,353 2,353 2,353	3,790 3,810	14,450 14,500 14,550 14,600	14,500 14,550 14,600 14,650	0	2,068 2,060 2,052 2,044	3,502 3,491	17,250 17,300 17,350 17,400	17,300 17,350 17,400 17,450	0	1,612 1,604	2,922 2,912 2,901 2,891	20,050 20,100 20,150 20,200	20,100 20,150 20,200 20,250	0	1,173 1,165 1,157 1,149	2,322
9,600 9,650 9,700 9,750	9,650 9,700 9,750 9,800	54 50	2,353 2,353 2,353 2,353	3,870 3,888	14,650 14,700 14,750 14,800	14,700 14,750 14,800 14,850	0	2,036 2,028 2,020 2,012	3,459 3,449	17,450 17,500 17,550 17,600	17,500 17,550 17,600 17,650	0	1,580 1,572	2,880 2,870 2,859 2,849	20,250 20,300 20,350 20,400	20,300 20,350 20,400 20,450	0	1,141 1,133 1,125 1,117	2,280 2,270
9,800 9,850 9,900 9,950	9,850 9,900 9,950 10,000	39 35	2,353 2,353 2,353 2,353	3,888 3,888	14,850 14,900 14,950 15,000	14,900 14,950 15,000 15,050	0	2,004 1,996 1,988 1,980	3,417 3,407	17,650 17,700 17,750 17,800	17,700 17,750 17,800 17,850	0	1,548 1,540	2,838 2,828 2,817 2,807	20,450 20,500 20,550 20,600	20,500 20,550 20,600 20,650	0	1,109 1,101 1,093 1,085	2,238 2,227
10,000 10,050 10,100 10,150	10,050 10,100 10,150 10,200	23 20	2,353 2,353 2,353 2,353	3,888 3,888	15,050 15,100 15,150 15,200	15,100 15,150 15,200 15,250	0	1,972 1,964 1,956 1,948	3,375 3,365	17,850 17,900 17,950 18,000	17,900 17,950 18,000 18,050	0	1,516 1,508	2,796 2,786 2,775 2,764	20,650 20,700 20,750 20,800	20,700 20,750 20,800 20,850	0	1,077 1,069 1,061 1,053	2,196 2,185
10,200 10,250 10,300 10,350	10,250 10,300 10,350 10,400	8	2,353 2,353 2,353 2,353	3,888 3,888	15,250 15,300 15,350 15,400	15,300 15,350 15,400 15,450	0	1,940 1,932 1,924 1,916	3,333 3,323	18,050 18,100 18,150 18,200	18,100 18,150 18,200 18,250	0	1,484 1,476		20,850 20,900 20,950 21,000	20,900 20,950 21,000 21,050	0 0	1,045 1,037 1,029 1,021	2,154 2,143
10,400 12,700 12,750 12,800	12,700 12,750 12,800 12,850	0	2,353 2,347 2,339 2,331	3,881 3,870	15,450 15,500 15,550 15,600	15,500 15,550 15,600 15,650	0	1,908 1,900 1,892 1,884	3,291 3,280	18,250 18,300 18,350 18,400	18,300 18,350 18,400 18,450	0	1,452 1,444	2,701 2,691	21,050 21,100 21,150 21,200	21,100 21,150 21,200 21,250			
12,850 12,900 12,950 13,000	12,900 12,950 13,000 13,050	0		3,839	15,650 15,700 15,750 15,800	15,700 15,750 15,800 15,850	0	1,876 1,868 1,860 1,852	3,249 3,238	18,450 18,500 18,550 18,600	18,500 18,550 18,600 18,650	0	1,420 1,412	2,649	21,250 21,300 21,350 21,400	21,300 21,350 21,400 21,450	0 0 0 0	973 965	2,080 2,069 2,059 2,048
13,050 13,100 13,150 13,200	13,100 13,150 13,200 13,250	0	2,291 2,283 2,275 2,267	3,796 3,786	15,850 15,900 15,950 16,000	15,900 15,950 16,000 16,050	0	1,844 1,836 1,828 1,820	3,207 3,196	18,650 18,700 18,750 18,800	18,700 18,750 18,800 18,850	0	1,388 1,380	2,617 2,606	21,450 21,500 21,550 21,600	21,500 21,550 21,600 21,650	0 0 0 0	941 933	2,038 2,027 2,017 2,006
13,250 13,300 13,350 13,400	13,300 13,350 13,400 13,450	0		3,754 3,744	16,050 16,100 16,150 16,200	16,100 16,150 16,200 16,250	0	1,812 1,804 1,796 1,788	3,165 3,154	18,850 18,900 18,950 19,000	18,900 18,950 19,000 19,050	0	1,356 1,348		21,650 21,700 21,750 21,800	21,700 21,750 21,800 21,850	0 0 0 0	909 901	1,996 1,985 1,975 1,964
13,450 13,500 13,550 13,600	13,500 13,550 13,600 13,650	0	2,227 2,219 2,211 2,203	3,712 3,702	16,250 16,300 16,350 16,400	16,300 16,350 16,400 16,450	0	1,780 1,772 1,764 1,756	3,122 3,112	19,050 19,100 19,150 19,200	19,100 19,150 19,200 19,250	0	1,324 1,316	2,533 2,522	21,850 21,900 21,950 22,000	21,900 21,950 22,000 22,050	0 0 0 0	877 869	1,954 1,943 1,933 1,922
13,650 13,700 13,750 13,800	13,700 13,750 13,800 13,850	0 0		3,670 3,659 3,649	16,450 16,500 16,550 16,600	16,500 16,550 16,600 16,650	0 0 0	1,748 1,740 1,732 1,724	3,080 3,070 3,059	19,250 19,300 19,350 19,400	19,300 19,350 19,400 19,450	0 0 0	1,293 1,285 1,277	2,480 2,470	22,050 22,100 22,150 22,200	22,100 22,150 22,200 22,250	0 0 0 0	845 837 829	1,912 1,901 1,890 1,880

<sup>\*</sup>If the amount you are looking up from the worksheet is at least \$10,350 but less than \$10,380, your credit is \$1. Otherwise, you cannot take the credit. (Continued)

2000 Earned Income Credit (EIC) Table Continued (Caution. This is not a tax table.)																			
	looking		you ha	1	If the an	looking	Ιí	ou hav		If the an	looking	lι	you ha	1	If the ar	looking	Ιí	ou hav	
up from worksh		No children	One child	Two children	up from workshe		No children	One child	Two children	up from workshe		No children	One child	Two children	up from worksh		No children	One child	Two children
At least	But less than	Your	credit	is—	At least	But less than	Your	credit i	s—	At least	But less than	Your	credit i	s—	At least	But less than	Your	credit i	s—
22,250 22,300	22,300 22,350			1,869 1,859	24,650 24,700	24,700 24,750	0	438 430	1,364 1,353		27,100 27,150	0	54 46	859 848	29,450 29,500		0	0	353 343
22,350 22,400	22,400 22,450	0	805	1,848 1,838	24,750		0	422	1,343 1,332	27,150		0	38 30	837 827	29,550		0	0	332 321
22,450	22,500			1,827	24,850	24,900	0		1,322	•	27,300	0	22	816		•			
22,500	22,550 22,600	0	781	1,817 1,806	24,900 24,950	24,950	0	398	1,311 1,301	27,300	27,350 27,400	0	14	806 795	29,650 29,700	29,750	0	0	311 300
22,550 22,600	22,650			1,796	25,000		0		1,290	27,400		0	**	785	29,750 29,800		0 0	0 0	290 279
22,650	22,700			1,785	25,050	25,100	0		1,280		27,500	0	0	774	29,850	29,900	0	0	269
22,700 22,750	22,750 22,800		749 741	1,775 1,764	25,100 25,150	25,150 25,200	0 0		1,269 1,259		27,550 27,600	0 0	0	764 753	29,900 29,950	,	0	0	258 248
22,800	22,850	0	733	1,754	25,200	25,250	0	350	1,248	27,600	27,650	0	0	743	30,000	30,050	0	0	237
22,850 22,900	22,900 22,950			1,743 1,733	25,250 25,300	25,300 25,350	0		1,238 1,227		27,700 27,750	0	0	732 722	30,050 30,100		0	0	227 216
22,950 23,000	23,000 23,050			1,722 1,711	25,350 25,400	25,400 25,450	0		1,217 1,206	,	27,800 27,850	0	0	711 701	30,150 30,200	30,200	0	0	206
23,050	23,100			1,701	25,450	25,500	0		1,195	•	27,900	0	0	690			0	0	195 185
23,100 23,150	23,150	0	685	1,690 1,680	25,500 25,550	25,550 25,600	0	302	1,185 1,174	27,900	27,950 28,000	0	0	680 669	30,250 30,300	30,350	0	0	174
23,200	23,250			1,669	25,600	25,650	0		1,164		28,050	0	0	658	30,350 30,400		0	0	164 153
23,250	23,300			1,659	25,650	25,700	0		1,153		28,100	0	0	648	30,450		0	0	142
23,300 23,350	23,350 23,400	0	645	1,648 1,638	25,700 25,750	25,750 25,800	0	262	1,143 1,132	28,150		0	0	637 627	30,500 30,550		0 0	0	132 121
23,400	23,450			1,627	25,800	25,850	0		1,122		28,250	0	0	616	30,600		0	0	111
23,450 23,500	23,500 23,550			1,617 1,606	25,850 25,900	25,900 25,950	0 0		1,111 1,101		28,300 28,350	0	0	606 595	30,650 30,700		0	0	100 90
23,550 23,600	23,600 23,650		613 605	1,596 1,585	25,950 26,000	26,000 26,050	0 0		1,090 1,080		28,400 28,450	0 0	0	585 574	30,750 30,800		0 0	0	79 69
23,650	23,700	0	597	1,575	26,050	26,100	0	214	1,069	28,450	28,500	0	0	564	30,850	30,900	0	0	58
23,700 23,750	23,750 23,800			1,564 1,553	26,100 26,150	26,150 26,200	0		1,059 1,048		28,550 28,600	0	0	553 543	30,900 30,950		0	0	48 37
23,800	23,850			1,543	26,200	26,250	0		1,038		28,650	0	0	532	31,000		0	0	27
23,850 23,900	23,900 23,950		565 557	1,532 1,522	26,250 26,300	26,300 26,350	0		1,027 1,016		28,700 28,750	0	0	522 511		31,100 31,150	0	0	16 6
23,950 24,000	24,000 24,050	0	549	1,511	26,350	26,400	0	166	1,006	28,750	28,800	0	0	500	31,150	31,152	0	0	1
	,			1,501	26,400	26,450	0	158	995		28,850	0	0	490	31,152	or more	0	0	0
24,050 24,100	24,100 24,150	0		1,490 1,480	26,450 26,500		0	150 142	985 974	28,900	28,900 28,950	0	0	479 469					
24,150 24,200	24,200 24,250			1,469 1,459	26,550 26,600	26,600 26,650	0 0	134 126	964 953		29,000 29,050	0	0	458 448					
24,250	24,300			1,448	26,650	26,700	0	118	943		29,100	0	0	437					
24,300 24,350	24,350 24,400			1,438 1,427	26,700 26,750		0 0	110 102	932 922		29,150 29,200	0 0	0	427 416					
24,400	24,450			1,417		26,850	0	94	911		29,250	0	0	406					
24,450 24,500	24,500 24,550			1,406 1,396	26,850 26,900	26,900 26,950	0	86 78	901 890		29,300 29,350	0	0	395 385					
24,550	24,600	0	454	1,385	26,950	27,000	0	70	880	29,350	29,400	0	0	374					
24,600	24,650	0	446	1,374	27,000	27,050	0	62	869	29,400	29,450	0	0	364					

<sup>\*\*</sup>If the amount you are looking up from the worksheet is at least \$27,400 but less than \$27,413, your credit is \$1. Otherwise, you cannot take the credit.

# How To Get Tax Help

You can get help with unresolved tax issues, order free publications and forms, ask tax questions, and get more information from the IRS in several ways. By selecting the method that is best for you, you will have quick and easy access to tax help.

**Contacting your Taxpayer Advocate.** If you have attempted to deal with an IRS problem unsuccessfully, you should contact your Taxpayer Advocate.

The Taxpayer Advocate represents your interests and concerns within the IRS by protecting your rights and resolving problems that have not been fixed through normal channels. While Taxpayer Advocates cannot change the tax law or make a technical tax decision, they can clear up problems that resulted from previous contacts and ensure that your case is given a complete and impartial review.

To contact your Taxpayer Advocate:

- Call the Taxpayer Advocate at 1–877–777–4778.
- Call the IRS at 1-800-829-1040.
- Call, write, or fax the Taxpayer Advocate office in your area.
- Call 1-800-829-4059 if you are a TTY/TDD user.

For more information, see Publication 1546, The Taxpayer Advocate Service of the IRS.

**Free tax services.** To find out what services are available, get Publication 910, *Guide to Free Tax Services*. It contains a list of free tax publications and an index of tax topics. It also describes other free tax information services, including tax education and assistance programs and a list of TeleTax topics.

**Personal computer.** With your personal computer and modem, you can access the IRS on the Internet at **www.irs.gov**. While visiting our web site, you can select:

- Frequently Asked Tax Questions (located under Taxpayer Help & Ed) to find answers to questions you may have.
- Forms & Pubs to download forms and publications or search for forms and publications by topic or keyword.
- Fill-in Forms (located under Forms & Pubs) to enter information while the form is displayed and then print the completed form.
- Tax Info For You to view Internal Revenue Bulletins published in the last few years.
- Tax Regs in English to search regulations and the Internal Revenue Code (under United States Code (USC)).
- Digital Dispatch and IRS Local News Net (both located under Tax Info For Business) to receive our electronic newsletters on hot tax issues and news.
- Small Business Corner (located under Tax Info For Business) to get information on starting and operating a small business.

You can also reach us with your computer using File Transfer Protocol at ftp.irs.gov.

**TaxFax Service.** Using the phone attached to your fax machine, you can receive forms and instructions by calling **703–368–9694.** Follow the directions from the prompts. When you order forms, enter the catalog number for the form you need. The items you request will be faxed to you.

**Phone.** Many services are available by phone.

- Ordering forms, instructions, and publications. Call **1-800-829-3676** to order current and prior year forms, instructions, and publications.
- Asking tax questions. Call the IRS with your tax questions at 1-800-829-1040.

- TTY/TDD equipment. If you have access to TTY/TDD equipment, call 1-800-829-4059 to ask tax questions or to order forms and publications.
- TeleTax topics. Call 1-800-829-4477 to listen to pre-recorded messages covering various tax topics.

**Evaluating the quality of our telephone services.** To ensure that IRS representatives give accurate, courteous, and professional answers, we evaluate the quality of our telephone services in several ways.

- A second IRS representative sometimes monitors live telephone calls. That person only
  evaluates the IRS assistor and does not keep a record of any taxpayer's name or tax
  identification number.
- We sometimes record telephone calls to evaluate IRS assistors objectively. We hold
  these recordings no longer than one week and use them only to measure the quality of
  assistance.
- We value our customers' opinions. Throughout this year, we will be surveying our customers for their opinions on our service.

**Walk-in.** You can walk in to many post offices, libraries, and IRS offices to pick up certain forms, instructions, and publications. Also, some libraries and IRS offices have:

- An extensive collection of products available to print from a CD-ROM or photocopy from reproducible proofs.
- The Internal Revenue Code, regulations, Internal Revenue Bulletins, and Cumulative Bulletins available for research purposes.

**Mail.** You can send your order for forms, instructions, and publications to the Distribution Center nearest to you and receive a response within 10 workdays after your request is received. Find the address that applies to your part of the country.

Western part of U.S.:

Western Area Distribution Center Rancho Cordova, CA 95743-0001

Central part of U.S.:

Central Area Distribution Center P.O. Box 8903 Bloomington, IL 61702–8903

· Eastern part of U.S. and foreign addresses:

Eastern Area Distribution Center P.O. Box 85074 Richmond, VA 23261–5074

**CD-ROM.** You can order IRS Publication 1796, *Federal Tax Products on CD-ROM*, and obtain:

- Current tax forms, instructions, and publications.
- Prior-year tax forms, instructions, and publications.
- Popular tax forms which may be filled in electronically, printed out for submission, and saved for recordkeeping.
- · Internal Revenue Bulletins.

The CD-ROM can be purchased from National Technical Information Service (NTIS) by calling **1–877–233–6767** or on the Internet at **www.irs.gov/cdorders**. The first release is available in mid-December and the final release is available in late January.

IRS Publication 3207, *The Business Resource Guide*, is an interactive CD-ROM that contains information important to small businesses. It is available in mid-February. You can get one free copy by calling **1–800–829–3676**.

### **Index**

#### A

Adopted child (11)
Adoption benefits (9, 20)
Adoption taxpayer identification number (ATIN) (14)
Advance EIC (3, 33)
Age test
See: Qualifying child
Alaska Permanent Fund dividends (7)
Alimony (10)
Annuities (10)
Annuity (23)
Armed forces (8, 14, 19)

#### B

Basic quarters and subsistence allowances (20) Business loss (23)

#### C

Cafeteria plan (8)
Child support (10)
Child:
Birth or death of (14)
Foster child (11-12, 17, 19)
Married child (11)
Church employee (20-21)
Clergy (9, 21, 26-27)
Combat zone pay (20)
Comments (4)
Community property (10, 22)

## D

Dependent care benefits (9, 20) Disability benefits (9, 20) Disallowance of the EIC (31) Dividend income (10)

Extended active duty (14, 19)

#### E

Earned Income Credit (EIC) Table (46)
Earned income:
Income that is not earned income (10)
Nontaxable (8)
Taxable (8)
Total earned income (20)
Educational assistance benefits (9, 20)

## F

Federal Thrift Savings Plan (8) Figuring: EIC yourself (20, 26) Modified AGI (23, 39) Filing status: Head of household (6) Married filing a joint return (6) Forms: 1040 (7) 1040X (5) 2441 (9) 2555 (6) 2555-EZ (6) 4029 (9) 4361 (9) 4797 (7) 4868 (5) 8839 (9) 8862 (31) W-5 (34-35) Foster care payments (10) Foster child (3, 11-12, 17, 19) Fraud (32)

## H

Head of household (6) Home (19) Homeless (13, 19) Household employee (26-27) Housing allowance (9, 20)

#### I

Individual taxpayer identification number (ITIN) (5, 14)
Inmate (10, 21, 26-27)
Interest income (10)
Investment income (6)
IRS can figure EIC for you (25)
IRS:
Help from (49)

#### M

Married filing a joint return (6) Meals and lodging (9, 20) Military (8, 14, 19) Minister (8-9, 21, 26-27) Modified AGI (14, 22)

#### N

Native American (9)
Net earnings self-employment (8, 20)
Nonresident alien married to a U.S. citizen or resident alien (6)
Nontaxable earned income (8)

#### P

Passive activity (7) Pensions (10, 23) Prisoner (10, 21, 26-27)

# Q

Qualifying child: (11)
Age test (11, 13)
Home (13)
Of another person (17)
Of any other person (15)
Of more than one person (14)
Permanently and totally disabled (13)
Relationship test (11)
Residency test (11, 13)

## R

Railroad retirement benefits (10)
Relationship test
See: Qualifying child
Residency test
See: Qualifying child
Retirement plan, 401(k) (8)

## S

School (13)

Salaries, wages, and tips (8)
Salary deferrals and reduction (8, 20)
Schedules:
C or C-EZ (8, 23)
E (7, 23)
EIC (27, 38)
SE (27)

Self-employed persons (26)
Self-employment income (8)
Self-employment tax (26)
Social security benefits (10)
Social security number (SSN) (5, 14)
SSN that allows you to work (5)
State or local retirement plan (8)
Statutory employee (8, 20, 27)
Student (13)
Suggestions (4)

#### T

Table 1. Earned Income Credit in a
Nutshell (1)

Table 3. Examples of Taxable and
Nontaxable Earned Income (20)

Table 4. Changes to Advance EIC
Status (35)

Taxable earned income (8)

Taxpayer Advocate (49)

Taxpayer identification number:
Adoption taxpayer identification number
(ATIN) (14)
Individual taxpayer identification
number (ITIN) (5, 14)
Social security number (SSN) (5, 14)

Tips, wages, and salaries (8)

## U

Unemployment compensation (10) Union strike benefits (20)



Veterans' benefits (10)



Wages, salaries, and tips (8)
Welfare benefits (10)
Workers' compensation benefits (10)
Workfare payments (10)

# **EIC Eligibility Checklist**

	You may claim the EIC if you answer YES to all the following questions.*							
1.	Do you, your spouse, and your qualifying child each have a valid SSN that allows you to work? (See <i>Rule 1.</i> )	YES	NO					
2.	Is your filing status married filing jointly, head of household, qualifying widow(er), or single? (See <i>Rule 2</i> .) <b>Caution:</b> If you are a nonresident alien, answer <b>YES</b> only if your filing status is married filing jointly and you are married to a U.S. citizen or resident alien. (See <i>Rule 3</i> .)							
3.	Answer <b>YES</b> if you are not filing Form 2555 or Form 2555–EZ. Otherwise, answer <b>NO</b> . (See <i>Rule 4</i> .)							
4.	Is your investment income \$2,400 or less? (See Rule 5.)							
5.	Is your total earned income at least \$1 but less than:							
	<ul> <li>\$10,380 if you do not have a qualifying child,</li> <li>\$27,413 if you have one qualifying child, or</li> <li>\$31,152 if you have more than one qualifying child?</li> <li>(See <i>Rules 6</i> and <i>14</i>.)</li> </ul>							
6.	Is your modified AGI less than:							
	<ul> <li>\$10,380 if you do not have a qualifying child,</li> <li>\$27,413 if you have one qualifying child, or</li> <li>\$31,152 if you have more than one qualifying child?</li> <li>(See <i>Rule 15.</i>)</li> </ul>							
7.	Answer <b>YES</b> if you (and your spouse if filing a joint return) are not a qualifying child of another person. Otherwise, answer <b>NO</b> . (See <i>Rules 9</i> and <i>12</i> .)							
	STOP: If you have a qualifying child, answer questions 8 and 9 and skip $10-12$ . If you do not have a qualifying child, skip questions 8 and 9 and answer $10-12$ .*							
8.	Does your child meet the age, residency, and relationship tests for a qualifying child? (See <i>Rule 7.</i> )							
9.	Is your child a qualifying child only for you? Answer <b>YES</b> if your qualifying child is also a qualifying child for another person but your modified AGI is higher than the other person's. (See <i>Rule 8</i> .)							
10.	Was your main home (and your spouse's if filing a joint return) in the United States for more than half the year? (See <i>Rule 13</i> .)							
11.	Were you (or your spouse if filing a joint return) at least age 25 but under age 65 at the end of 2000? (See <i>Rule 10</i> .)							
12.	Answer <b>YES</b> if you (and your spouse if filing a joint return) cannot be claimed as a dependent on anyone else's return. Answer <b>NO</b> if you (or your spouse if filing a joint return) can be claimed as a dependent on someone else's return. (See <i>Rule 11</i> .)							
*PERSONS WITH A QUALIFYING CHILD: If you answered YES to questions 1 through 9, you can claim the EIC. Remember to fill out Schedule EIC and attach it to your Form 1040 or Form 1040A. You cannot use Form 1040EZ.								
	<b>PERSONS WITHOUT A QUALIFYING CHILD:</b> If you answered <b>YES</b> to questions 1 through 7, and 10 through 12, you can claim the EIC.							
If you answered NO to any question that applies to you: You cannot claim the EIC.								