

Department of the Treasury

Internal Revenue Service Publication 508 Cat. No. 15012M

# Tax Benefits for Work-Related Education

For use in preparing **1999** Returns



Get forms and other information faster and easier by: COMPUTER

- World Wide Web
   www.irs.gov
- FTP ftp.irs.gov
- FAX

• From your FAX machine, dial • (703) 368-9694 See *How To Get More Information* in this publication.

## Contents

Important Changes	1
Introduction	2
Qualifying Education Education Required by Employer or	2
By Law Education To Maintain or Improve	2
Skills	2
Nonqualifying Education Education To Meet Minimum	2
Requirements Education That Qualifies You for a	2
New Trade or Business	3
What Educational Expenses Are	
Deductible? Transportation Expenses	4
Travel Expenses	4
Student Loan Interest Expense Expenses Relating to Tax-Exempt	5
and Excluded Income	5
How To Treat Reimbursements Accountable Plans	5 6
Nonaccountable Plans	6
Where To Deduct Expenses	6
Employer-Provided Educational	_
Assistance Possible Refund	6 7
	'
Recordkeeping	7
Illustrated Example Using Form 2106–EZ	7
How To Get More Information	7
Index	10

## **Important Changes**

**Standard mileage rate.** Generally, if you drive your car to and from school, you can deduct 32½ cents per mile before April 1, 1999, and 31 cents per mile after March 31. See *Transportation Expenses* under *What Educational Expenses Are Deductible*?

Limit on itemized deductions. If your adjusted gross income for 1999 is more than \$126,600 (\$63,300 if you are married filing separately), your itemized deductions may be limited. See the instructions for line 28 of Schedule A (Form 1040).

Photographs of missing children. The Internal Revenue Service is a proud partner with the National Center for Missing and Exploited Children. Photographs of missing children selected by the Center may appear in this publication on pages that would otherwise be blank. You can help bring these children home by looking at the photographs and calling 1–800–THE–LOST (1–800–843– 5678) if you recognize a child.

## Introduction

This publication discusses work-related educational expenses that you may be able to deduct as business expenses. It also discusses the exclusion from income of employer-provided educational assistance benefits.

To be able to deduct work-related educational expenses, you must:

- 1) Be working,
- 2) Itemize your deductions on Schedule A (Form 1040) if you are an employee, and
- 3) Have expenses for education that meets the requirements discussed under *Qualifying Education.*

Educational expenses that are not work related, such as the costs of sending your children to college, are personal expenses that you cannot deduct. However, you may be eligible for a deduction of interest you pay on a qualified student loan, and for other tax benefits explained in Publication 970.

#### **Useful Items**

You may want to see:

#### Publication

- □ **463** Travel, Entertainment, Gift, and Car Expenses
- □ **520** Scholarships and Fellowships
- □ **535** Business Expenses
- □ 970 Tax Benefits for Higher Education

#### Form (and Instructions)

- □ 2106 Employee Business Expenses
- 2106–EZ Unreimbursed Employee Business Expenses
- Schedule A (Form 1040) Itemized Deductions

See *How To Get More Information*, near the end of this publication, for information about getting these publications and forms.

## **Qualifying Education**

You can deduct the costs of qualifying education. This is education that meets **at least one** of the following two tests.

- The education is required by your employer or the law to keep your present salary, status, or job. The required education must serve a bona fide business purpose of your employer.
- 2) The education maintains or improves skills needed in your present work.

You can deduct the expenses for qualifying education even if the education could lead to a degree.

Education that does not qualify. Even if the education meets both of the tests above, it does not qualify if it:

 Is needed to meet the minimum educational requirements of your present trade or business, or 2) Is part of a program of study that can qualify you for a new trade or business.

See *Nonqualifying Education*, later, for more information.

You can use *Figure A* as a quick check to see if your education qualifies.

## Education Required by Employer or by Law

Once you have met the minimum educational requirements for your job, your employer or the law may require you to get more education. This additional education is qualifying education if it is required for you to keep your present salary, status, or job, and the requirement serves a business purpose of your employer. The education must not be part of a program that will qualify you for a new trade or business.

When you get more education than your employer or the law requires, the additional education is qualifying only if it maintains or improves skills required in your present work. See Education To Maintain or Improve Skills.

**Example.** You are a teacher who has satisfied the minimum requirements for teaching. Your employer requires you to take an additional college course each year to keep your teaching job. This is qualifying education even if you eventually receive a master's degree and an increase in salary because of this extra education.

## Education To Maintain or Improve Skills

If your education is not required by your employer or a law, it is qualifying education only if it maintains or improves skills needed in your present work. This could include refresher courses, courses on current developments, and academic or vocational courses.

**Example.** You repair televisions, radios, and stereo systems for XYZ Store. To keep up with the latest changes, you take special courses in radio and stereo service. These courses maintain and improve skills required in your work.

If the courses you take are needed to meet the minimum educational requirements for your work or are part of a program of study that can qualify you for a new trade or business, they are **not** qualifying education.

**Present work.** Unless required by your employer or the law, education that relates to work you may enter or return to in the future is not qualifying education. Education that prepares you for a future occupation includes any education that keeps you up-to-date for a return to work or that qualifies you to reenter a job you had in the past.

**Temporary absence.** If you stop work for a year or less and then go back to the same kind of work, your absence is ordinarily considered temporary. Education during a vacation, temporary leave, or other temporary absence from your job is considered related to your present job.

**Example.** You quit your biology research job to become a full-time biology graduate student for one year. If you return to work in biology research after completing the courses, the education is related to your

present work even if you do not go back to work with the same employer.

## Nonqualifying Education

You cannot deduct the costs of nonqualifying education, even if it meets both of the tests described earlier for qualifying education. Nonqualifying education is education that:

- Is needed to meet the minimum educational requirements of your present trade or business, or
- Is part of a program of study that can qualify you for a new trade or business.

## Education To Meet Minimum Requirements

Education needed to meet the minimum educational requirements for your present trade or business is nonqualifying education. The minimum education necessary is determined by:

- 1) Laws and regulations,
- Standards of your profession, trade, or business, and
- 3) Your employer's requirements.

Once you have met the minimum educational requirements that were in effect when you were hired, you do not have to meet minimum educational requirements again. This means that if the minimum requirements change after you were hired, any education you need to meet the new requirements is qualifying education.

You have not necessarily met the minimum educational requirements of your trade or business simply because you are already doing the work.

**Example 1.** You are a full-time engineering student. You work part time as an engineer for a firm that will employ you as a full-time engineer after you finish college. Although your college engineering courses improve your skills in your present job, you have not met the minimum job requirements for a full-time engineer. The education is nonqualifying education.

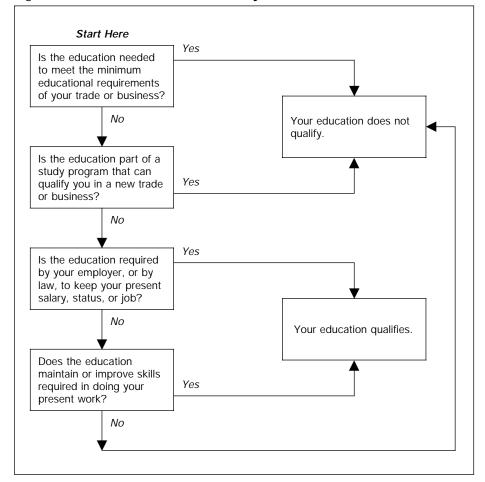
**Example 2.** You are an accountant and you have met the minimum educational requirements of your employer. Your employer later changes the minimum educational requirements and requires you to take college courses to keep your job. These additional courses are not minimum requirements because you have already satisfied the initial minimum requirements. The education is qualifying education.

However, education that a new accountant coming into the firm needs to satisfy the new minimum requirements would be nonqualifying education for the new accountant.

#### **Requirements for Teachers**

This discussion applies to teachers and others employed by educational organizations.

The state or school district usually sets the minimum educational requirements for teachers. The requirement is the college de-



gree or the minimum number of college hours usually required of a person hired for that position.

If no requirements exist, you will have met the minimum educational requirements when you become a faculty member. You generally will be considered a faculty member when **one or more** of the following occurs.

- 1) You have tenure.
- 2) Your years of service count toward obtaining tenure.
- 3) You have a vote in faculty decisions.
- Your school makes contributions for you to a retirement plan other than social security or a similar program.

**Example 1.** The law in your state requires beginning secondary school teachers to have a bachelor's degree, including ten professional education courses. In addition, to keep the job, a teacher must complete a fifth year of training within 10 years from the date of hire. If the employing school certifies to the state Department of Education that qualified teachers cannot be found, the school can hire persons with only 3 years of college. However, to keep their job, these teachers must get a bachelor's degree and the required professional education courses within 3 years.

Under these facts, the bachelor's degree, whether or not it includes the ten professional education courses, is considered the minimum educational requirement for qualification as a teacher in your state. If you have all the required education except the fifth year, you have met the minimum educational requirements. The fifth year of training is qualifying education unless it is part of a program of study that will qualify you for a new trade or business.

**Example 2.** Assume the same facts as in *Example 1* except that you have a bachelor's degree and only six professional education courses. The additional four education courses are qualifying education. Although you do not have all the required courses, you have already met the minimum educational requirements.

**Example 3.** Assume the same facts as in *Example 1* except that you are hired with only 3 years of college. The courses you take that lead to a bachelor's degree (including those in education) are nonqualifying education. They are needed to meet the minimum educational requirements for employment as a teacher.

**Example 4.** You have a bachelor's degree and you work as a temporary instructor at a university. At the same time, you take graduate courses toward an advanced degree. The rules of the university state that you can become a faculty member only if you get a graduate degree. Also, you can keep your job as an instructor only as long as you show satisfactory progress toward getting this degree. You have not met the minimum educational requirements to qualify you as a faculty member. The graduate courses are nonqualifying education.

Certification in a new state. Once you have met the minimum educational requirements for teachers for your state, you are considered to have met the minimum educational requirements in all states. This is true even if you must get additional education to be certified in another state. Any additional education you need is qualifying education. You have already met the minimum requirements for teaching and teaching in another state is not a new trade or business.

**Example.** You hold a permanent teaching certificate in State A and are employed as a teacher in that state for several years. You move to State B and are promptly hired as a teacher. You are required, however, to complete certain prescribed courses to get a permanent teaching certificate in State B. These additional courses are qualifying education because the teaching position in State B involves the same general kind of work for which you were qualified in State A.

## Education That Qualifies You for a New Trade or Business

Education that is part of a program of study that can qualify you for a new trade or business is nonqualifying education. This is true even if you do not plan to enter that trade or business.

If you are an employee, a change of duties that involves the same general kind of work is not a new trade or business.

**Example 1.** You are an accountant. Your employer requires you to get a law degree at your own expense. You register at a law school for the regular curriculum that leads to a law degree. Even if you do not intend to become a lawyer, the education is nonqualifying because the law degree will qualify you for a new trade or business.

**Example 2.** You are a general practitioner of medicine. You take a 2-week course to review developments in several specialized fields of medicine. The course does not qualify you for a new profession. It is qualifying education because it maintains or improves skills required in your present profession.

**Example 3.** While working in the private practice of psychiatry, you enter a program to study and train at an accredited psychoanalytic institute. The program will lead to qualifying you to practice psychoanalysis. The psychoanalytic training does not qualify you for a new profession. It is qualifying education because it maintains or improves skills required in your present profession.

#### Bar or CPA Review Course

Review courses to prepare for the bar examination or the certified public accountant (CPA) examination are nonqualifying education. They are part of a program of study that can qualify you for a new profession.

#### **Teaching and Related Duties**

All teaching and related duties are considered the same general kind of work. A change in duties in any of the following ways is not considered a change to a new business.

- 1) Elementary school teacher to secondary school teacher.
- 2) Teacher of one subject, such as biology, to teacher of another subject, such as art.
- Classroom teacher to guidance counselor.
- 4) Classroom teacher to school administrator.

# What Educational Expenses Are Deductible?

If your education meets the requirements described earlier under *Qualifying Education*, you can generally deduct your educational expenses. If you are not self-employed, you can deduct educational expenses only if you itemize your deductions.

You cannot deduct expenses related to tax-exempt and excluded income.

**Deductible expenses.** The following educational expenses can be deducted.

- 1) Tuition, books, supplies, lab fees, and similar items.
- 2) Certain transportation and travel costs.
- Other educational expenses, such as costs of research and typing when writing a paper as part of an educational program.

**Nondeductible expenses.** Educational expenses do not include personal or capital expenses. For example, you cannot deduct the dollar value of vacation time or annual leave you take to attend classes. This amount is a personal expense.

**Unclaimed reimbursement.** If you do not claim reimbursement that you are entitled to receive from your employer, you cannot deduct the expenses that apply to the reimbursement.

**Example.** Your employer agrees to pay your educational expenses if you file a voucher showing your expenses. You do not file a voucher, and you do not get reimbursed. Because you did not file a voucher, you cannot deduct the expenses on your tax return.

## **Transportation Expenses**

If your education qualifies, you can deduct local transportation costs of going directly from work to school. If you are regularly employed and go to school on a *temporary basis*, you can also deduct the costs of returning from school to home.

If your attendance at school is realistically expected to last (and does in fact last) for 1 year or less, you go to school on a temporary basis unless there are facts and circumstances that would indicate otherwise. If your attendance at school is realistically expected to last for more than 1 year or if there is no realistic expectation that the attendance will last for 1 year or less, the attendance is not temporary, regardless of whether it actually lasts for more than 1 year. If your attendance at school initially is realistically expected to last for 1 year or less, but at some later date the attendance is realistically expected to last more than 1 year, that attendance will be treated as temporary (unless there are facts and circumstances that would indicate otherwise) until your expectation changes. It will not be treated as temporary after the date you determine it will last more than 1 year.

The above explanation of attendance on a temporary basis is the result of a recent change. Under the former definition, "temporary" meant an irregular or short-term basis (generally a matter of days or weeks).

You can file an amended return on Form 1040X, Amended U.S. Individual Income Tax Return, for any year that is affected by this change. However, you generally must file the amended return within 3 years from the time you filed the original return or within 2 years from the time you paid the tax, whichever is later.

If you are regularly employed and go directly from home to school on a temporary basis, you can deduct the round-trip costs of transportation between your home and school. This is true regardless of the location of the school, the distance traveled, or whether you attend school on nonwork days.

Transportation expenses include the actual costs of bus, subway, cab, or other fares, as well as the costs of using your car. Transportation expenses do not include amounts spent for travel, meals, or lodging while you are away from home overnight.

**Example 1.** You regularly work in Camden, New Jersey, and go directly from work to home. You also attend school every night for 3 months to take a course that improves your job skills. Since you are attending school on a temporary basis, you can deduct your daily round-trip transportation expenses in going between home and school. This is true regardless of the distance traveled.

**Example 2.** Assume the same facts as in *Example 1* except that on certain nights you go directly from work to school and then home. You can deduct your transportation expenses from your regular work site to school and then home.

**Example 3.** Assume the same facts as in *Example 1* except that you attend the school for 9 months on Saturdays, nonwork days. Since you are attending school on a temporary basis, you can deduct your round-trip transportation expenses in going between home and school.

**Example 4.** Assume the same facts as in *Example 1* except that you attend classes twice a week for 15 months. Since your attendance in school is not considered temporary, you cannot deduct your transportation expenses in going between home and school. If you go directly from work to school, you can deduct the one-way transportation expenses of going from work to school. If you go from work to home to school and return home, your transportation expenses cannot be more than if you had gone directly from work to school.

**Using your car.** If you use your car (whether you own or lease it) for transportation to school, you can deduct your actual expenses or use the standard mileage rate to figure the amount you can deduct. The standard mileage rate for 1999 is 32<sup>1</sup>/<sub>2</sub> cents per mile before

April 1 and 31 cents per mile after March 31. Whichever method you use, you can also deduct parking fees and tolls. See Publication 463 for information on deducting your actual expenses of using a car.

#### **Travel Expenses**

You can deduct expenses for travel, meals (subject to the 50% limit), and lodging if:

- 1) You travel overnight to obtain qualified education, and
- 2) The main purpose of the trip is to attend a work-related course or seminar.

Travel expenses for qualifying education are treated the same as travel expenses for other employee business purposes. For more information, see Publication 463.



You cannot deduct expenses for personal activities, such as sightseeing, visiting, or entertaining.

**Mainly personal travel.** If your travel away from home is mainly personal, you cannot deduct all of your expenses for travel, meals, and lodging. You can deduct only your expenses for lodging and 50% of your expenses for meals during the time you attend the qualified educational activities.

Whether a trip's purpose is mainly personal or educational depends upon the facts and circumstances. An important factor is the comparison of time spent on personal activities with time spent on educational activities. If you spend more time on personal activities, the trip is considered mainly educational only if you can show a substantial nonpersonal reason for traveling to a particular location.

**Example 1.** John works in Newark, New Jersey. He traveled to Chicago to take a deductible 1-week course at the request of his employer. While there, he took a sightseeing trip, entertained some friends, and took a side trip to Pleasantville for a day. Since the trip was mainly for business, he can deduct his round-trip airfare to Chicago, but he cannot deduct his transportation expenses of going to Pleasantville. He can deduct only the meals (subject to the 50% limit) and lodging connected with his educational activities.

**Example 2.** Sue works in Boston. She went to a university in Michigan to take a qualifying course for work. She took one course, which is one-fourth of a full course load of study. She spent the rest of the time on personal activities. Her trip is mainly personal because three-fourths of her time is considered personal time and her reasons for taking the course in Michigan were all personal. She cannot deduct the cost of her round-trip train ticket to Michigan. She can deduct one-fourth of the meals (subject to the 50% limit) and lodging costs for the time she attended the university.

**Example 3.** Dave works in Nashville and recently traveled to California to take a deductible 2-week seminar. While there, he spent an extra 8 weeks on personal activities. The facts, including the extra 8-week stay, show that his main purpose was to take a vacation. He cannot deduct his round-trip airfare or his meals and lodging for the 8 weeks. He can deduct only his expenses for meals (subject to the 50% limit) and lodging for the 2 weeks he attended the seminar.

**Cruises and conventions.** Certain cruises and conventions offer seminars or courses as part of their itinerary. Even if these are work related, your deduction for travel may be limited. This applies to:

- Travel by ocean liner, cruise ship, or other form of luxury water transportation, and
- 2) Conventions outside the North American area.

For a discussion of the limits on travel expense deductions that apply to cruises and conventions, see *Luxury Water Travel* and *Conventions* in Publication 463.

#### Meal Expenses

If your educational expenses qualify for deduction, you can deduct the cost of meals that qualify as travel expenses.

**50% limit.** You can deduct only 50% of your qualifying business-related meals if you were not reimbursed by your employer. This includes meals while traveling away from home to obtain your education.

Employees must use Form 2106 or Form 2106–EZ to apply the 50% limit.

#### **Travel as Education**

You cannot deduct the cost of travel that is a form of education, even if it is directly related to your duties in your work or business.

**Example.** You are a French language teacher. While on sabbatical leave granted for travel, you traveled through France to improve your knowledge of the French language. You chose your itinerary and most of your activities to improve your French language skills. You cannot deduct your travel expenses as educational expenses. This is true even if you spent most of your time learning French by visiting French schools and families, attending movies or plays, and engaging in similar activities.

## Student Loan Interest Expense

You may be able to deduct interest you pay on a qualified student loan. This deduction is available whether or not the education is work-related, and even if you do not itemize deductions on Schedule A (Form 1040). For more information on the deduction of student loan interest, see Publication 970.

## Expenses Relating to Tax-Exempt and Excluded Income

Some educational assistance you receive may be tax-exempt or excluded from your income. This is income you receive that you are not required to report on your tax return.

The following discussions explain how to treat qualified educational expenses that are related to tax-exempt or excluded income from scholarships, veterans' educational assistance, and the Education Savings Bond Program.

#### Scholarships

If you receive a tax-exempt scholarship, you must subtract the amount of the scholarship from your qualified educational expenses.

**Example.** Your tuition for qualifying education is \$8,000. You receive a tax-exempt scholarship of \$6,000 to help pay the tuition. You can include only \$2,000 (\$8,000 – \$6,000) as qualified educational expenses.

**Part of scholarship is tax exempt.** If only part of your scholarship is tax exempt, you subtract only the tax-exempt part from your qualified educational expenses.

**Example.** Your tuition for qualifying education is \$8,000. You receive a \$6,000 scholarship of which \$4,000 is tax exempt and \$2,000 is taxable. You can include only \$4,000 (\$8,000 - \$4,000) as qualified educational expenses.

**Part of tuition qualifies.** If only part of your tuition is for qualifying education, you subtract only part of the tax-exempt scholarship from the qualified educational expenses.

**Example.** Your total tuition is \$8,000. The tuition for the courses that are qualifying education is \$3,200. Your tax-exempt scholarship is \$6,000. To determine the part of the scholarship that must be subtracted from the qualified educational expenses, multiply the scholarship (\$6,000) by a fraction. The numerator (top number) of the fraction is the tuition for qualifying education (\$3,200), and the denominator (bottom number) is the total tuition (\$8,000).

$$(5,000 \times \frac{33,200}{88,000} = 2,400)$$

The result, \$2,400, is the amount of the scholarship you must subtract from your qualified educational expenses. You can include only \$800 (\$3,200 - \$2,400) as qualified educational expenses.

**More information.** For more information on scholarships, see Publication 520.

#### Veterans

Any educational assistance payment you receive from the Department of Veterans Affairs (VA) is tax exempt. This includes payments for living expenses.

VA programs that pay educational expenses only. If you receive payments under a VA program that pays only for educational expenses, such as tuition, books, and similar expenses, you must subtract the part of the VA payment that applies to qualifying education from your qualified educational expenses.

**Example.** Your tuition is \$1,000 and all classes are qualifying education. You receive a \$780 educational assistance payment from the VA that is solely for educational expenses. You can include only \$220 (\$1,000 – \$780) as qualified educational expenses.

VA programs that pay living expenses and educational expenses. If you receive payments under a VA program that pays for both living expenses and educational expenses, you must subtract from your qualified educational expenses only the part of the VA payment that applies to educational expenses for qualifying education.

Generally, 50% of the VA payments are for subsistence or living expenses. For married veterans, the percentage is higher.

**Example.** Your tuition is \$1,000 and all classes are qualifying education. You receive a \$780 educational assistance payment from the VA. Under this program, \$390 of the payment is for living expenses and \$390 is for educational expenses. You can include only \$610 (\$1,000 - \$390) as qualified educational expenses.

VA payments used for both qualifying and nonqualifying education. If you use a VA payment for educational expenses to pay for both qualifying and nonqualifying education, you must subtract only part of the payment from qualified educational expenses.

Example. Your tuition and fees for three courses are \$1,500. Only two of the three courses are qualifying education. The two courses cost \$1,000. You receive a \$780 educational assistance payment from the VA under a program that covers tuition and fees only. The payment does not include any amount for living expenses. To determine the part of the VA payment to subtract, multiply the payment (\$780) by a fraction. The numerator (top number) is the cost of the qualifying education (\$1,000) and the denominator (bottom number) is the total cost of your qualifying and nonqualifying education (\$1,500).

$$780 \times \frac{1,000}{1,500} = 520$$

The result (\$520) is the amount you must subtract from the cost of your qualified educational expenses. You can include \$480 (\$1,000 - \$520) as qualified educational expenses.

#### Education Savings Bond Program

You may be able to exclude from your gross income all or part of the interest you received on the redemption of qualified U.S. savings bonds if you pay qualified higher educational expenses during the same year. This exclusion is known as the *Education Savings Bond Program*.

If you exclude interest under the Education Savings Bond Program, you must subtract the excluded interest from your qualified educational expenses.

See chapter 1 of Publication 550, *Investment Income and Expenses,* for more information on the Education Savings Bond Program.

## How To Treat Reimbursements

How you treat reimbursements depends on the arrangement you have with your employer.

There are two basic types of reimbursement arrangements — accountable plans and **nonaccountable plans**. You can tell the type of plan you are reimbursed under by the way the reimbursement is reported on your Form W–2.

## **Accountable Plans**

If you are reimbursed under an accountable plan, your employer should not include any reimbursement in your income in box 1 of your Form W–2. To be an accountable plan, your employer's reimbursement arrangement must require you to meet all three of the following rules.

- Your expenses must have a business connection — that is, your expenses must be deductible under the rules for qualifying education explained earlier.
- You must adequately account to your employer for your expenses within a reasonable period of time.
- You must return any reimbursement or allowance in excess of the expenses accounted for within a reasonable period of time.

Any part of your reimbursement that does not meet all three rules is considered paid under a nonaccountable plan.

**Expenses equal reimbursement.** If your expenses equal your reimbursement, you do not complete Form 2106 or 2106–EZ. Because your expenses and reimbursements are equal, you do not have a deduction.

**Excess expenses.** If your expenses are more than your reimbursement, you can deduct your excess expenses. This is discussed later under *Where To Deduct Expenses*.

Allocating your reimbursements for meals. Because your excess meal expenses are subject to the 50% limit, you must figure them separately from your other expenses. If your employer paid you a single amount to cover both meals and other expenses, you must allocate the reimbursement so that you can figure your excess meal expenses separately. You make the allocation as follows:

- 1) Divide your meal expenses by your total expenses.
- Multiply your total reimbursement by the result from (1). This is the allocated reimbursement for your meal expenses.
- Subtract the amount figured in (2) from your total reimbursement. The difference is the allocated reimbursement for your other qualified educational expenses.

**Example.** Your employer paid you an expense allowance of \$2,000 under an accountable plan. The allowance was to cover all of your expenses of traveling away from home to take a 2-week training course for work. There was no indication of how much of the reimbursement was for each type of expense. Your actual expenses equal \$2,500 (\$425 for meals + \$700 lodging + \$150 transportation expenses + \$1,225 for books and tuition).

You must allocate the reimbursement between the \$425 meal expenses and the \$2,075 other expenses. The allocated reimbursement for meals is \$340 and the allocated reimbursement for other expenses is \$1,660, figured in the following steps.

- 1) You divide \$425 (your meal expenses) by \$2,500 (your total expenses). The result is .17.
- 2) You multiply \$2,000 (your reimbursement) by .17. The \$340 result is the al-

located reimbursement for your meal expenses.

 You subtract \$340 from \$2,000. The \$1,660 difference is the allocated reimbursement for your other qualified educational expenses.

Your excess meal expenses are \$85 (\$425 – \$340) and your excess other expenses are \$415 (\$2,075 - \$1,660). After you apply the 50% limit to your meals, you have an educational expense deduction of \$457.50 [( $$85 \times 50\%$ ) + \$415].

## **Nonaccountable Plans**

Your employer will combine the amount of any reimbursement or other expense allowance paid to you under a nonaccountable plan with your wages, salary, or other pay and report the total in box 1 of your Form W–2.

You can deduct your expenses regardless of whether they are more than, less than, or equal to your reimbursement. This is discussed later under *Where To Deduct Expenses*. An illustrated example of a nonaccountable plan, using Form 2106–EZ, is shown at the end of this publication.

Reimbursements for nondeductible expenses. Reimbursements you received for nondeductible expenses are treated as paid under a nonaccountable plan. You must include them in your income. For example, you must include in your income reimbursements your employer gave you for expenses of education that:

- 1) You need to meet the minimum educational requirements for your job, or
- Are part of a program of study that can qualify you for a new trade or business.

## Where To Deduct Expenses

Self-employed persons and employees report their educational expenses differently.

The following information explains what forms you must use to deduct your qualified educational expenses.

#### Self-Employed Persons

If you are self-employed, you must report your qualified educational expenses on the appropriate form used to report your business income and expenses (Schedule C, C–EZ, or F). If your educational expenses include expenses for a car or truck, travel, or meals, report them the same way you report other business expenses for those items. See the instructions for the form you file for information on how to complete it.

#### **Employees**

If you are an employee, you can deduct qualified educational expenses only if they were not reimbursed by your employer or if they exceeded your reimbursement. (Amounts your employer paid under a nonaccountable plan and included in box 1 of your Form W-2 are not considered reimbursements.)

Include your qualified educational expenses with your deduction for any other employee business expenses on line 20 of Schedule A (Form 1040). (Special rules for expenses of certain performing artists and fee-basis officials and for impairment-related work expenses are explained later.) This deduction is subject to the 2%-of-adjustedgross-income limit that applies to most miscellaneous itemized deductions.

Form 2106 or 2106-EZ. To figure your deduction for employee business expenses, including qualified educational expenses, you generally must complete Form 2106 or 2106–EZ.

*Form not required.* Do not complete either Form 2106 or 2106–EZ if:

- You were not reimbursed for any of your expenses, and
- You are not claiming travel, transportation, or meal expenses.

If you meet both of these requirements, enter the expenses directly on line 20 of Schedule A (Form 1040). (Special rules for expenses of certain performing artists and fee-basis officials and for impairment-related work expenses are explained later.)

**Using Form 2106–EZ.** This form is shorter and easier to use than Form 2106. Generally, you can use this form if:

- You were not reimbursed for any of your expenses, and
- You are using the standard mileage rate if you are claiming vehicle expenses.

If you do not meet both of these requirements, use Form 2106.

Performing artists and fee-basis officials. If you are a qualified performing artist, or a state (or local) government official who is paid in whole or in part on a fee basis, you can deduct your qualified educational expenses as an adjustment to gross income rather than as an itemized deduction. Include your qualified educational expenses with any other employee business expenses on line 32 of Form 1040. You do not have to itemize your deductions on Schedule A (Form 1040), and the deduction is not subject to the 2%-of-adjusted-gross-income limit. You must complete Form 2106 or 2106-EZ to figure your deduction even if you meet the requirements described earlier under Form not required.

For more information on qualified performing artists, see Publication 463.

Impairment-related work expenses. If you are disabled and have impairment-related work expenses that enable you to get qualifying education, you can deduct them on line 27 of Schedule A (Form 1040). They are not subject to the 2%-of-adjusted-gross-income limit. To deduct these expenses, you must complete Form 2106 or 2106–EZ even if you meet the requirements described earlier under *Form not required*.

For more information on impairmentrelated work expenses, see Publication 463.

## Employer-Provided Educational Assistance

If you receive educational assistance benefits from your employer under an educational assistance program, you can exclude up to \$5,250 of those benefits each year. This means your employer should not include the benefits with your wages, tips, and other compensation shown in box 1 of your Form W-2. This also means that you do not have to include the benefits on your income tax return.



You must reduce your deductible educational expenses by the amount of any tax-free educational assistance benefits you received for those expenses.

Educational assistance program. To qualify as an educational assistance program, the plan must be written and must meet certain other requirements. Your employer can tell you whether there is a qualified program where you work.

Educational assistance. Tax-free educational assistance benefits include payments for tuition, fees and similar expenses, books, supplies, and equipment. The payments must be for undergraduate-level courses that begin before June 1, 2000. The payments do not have to be for work-related courses.

Educational assistance benefits do not include payments for the following items.

- 1) Meals, lodging, transportation, or tools or supplies (other than textbooks) that you can keep after completing the course of instruction.
- 2) Education involving sports, games, or hobbies unless the education has a reasonable relationship to the business of your employer, or is required as part of a degree program.
- Graduate-level courses that are normally 3) taken under a program leading to a law, business, medical, or other advanced academic or professional degree.

Benefit over \$5,250. If your employer gives you more than \$5,250 of educational assistance benefits during the year, the amount over \$5,250 is generally taxable. Your employer should include the taxable amount in your wages (box 1 of your Form W-2).

However, if the payments also qualify as a working condition fringe benefit, your employer can exclude all of the payments from your wages. A working condition fringe benefit is a benefit which, had you paid for it, you could deduct as an employee business expense.

## **Possible Refund**

The \$5,250 annual exclusion for employerprovided educational assistance benefits expired for tax years beginning after 1994. However, the exclusion was reinstated retroactively and extended to benefits received for courses beginning before June 1, 2000. Therefore, you may be entitled to a refund of any social security and Medicare taxes you paid on excludable benefits for 1996 or 1997.

You are entitled to a refund of any social security and Medicare taxes withheld by your employer on excludable benefits in 1996 and 1997. Ask your employer to refund these taxes.

If you are not able to get a refund of these taxes from your employer, you can file Form 843, Claim for Refund and Request for Abatement, with the IRS. To speed up processing of the form, print "IRC 127" in the top margin. Attach a statement from your employer listing any taxes the employer refunded to you and any taxes the employer claimed as a refund, or was authorized by you to claim as a refund. If you cannot get this statement, you must make the same statement (to the best of your knowledge and belief) and explain why you could not get it from your employer.

## Recordkeeping

You must keep records as proof of any deduction claimed on your tax corps return. Generally, you should keep your records for 3 years from the date of filing the tax return and claiming the deduction.

If you are an employee who is reimbursed for expenses and you give your records and documentation to your employer, you do not have to keep duplicate copies of this information. However, you should keep your records for a 3-year period if:

- 1) You claim deductions for expenses that are more than your reimbursement,
- Your employer does not use adequate 2) accounting procedures to verify expense accounts.
- 3) You are related to your employer, or
- 4) Your expenses are reimbursed under a nonaccountable plan.

Examples of records to keep. If any of the above cases apply to you, you must be able to prove that your expenses are deductible. You should keep adequate records or have sufficient evidence that will support your expenses. Estimates or approximations do not qualify as proof of an expense. Some examples of what can be used to help prove your expenses are:

- · Documents such as transcripts, course descriptions, catalogs, etc., showing periods of enrollment in educational institutions, principal subjects studied, and descriptions of educational activity.
- · Canceled checks and receipts to verify amounts you spent for tuition and books, meals and lodging while away from home overnight for educational purposes, travel and transportation, and other educational expenses.
- · Statements from your employer explaining whether the education was necessary for you to keep your job, salary, or status; how the education helped maintain or improve skills needed in your job; how much educational expense reimbursement you received, identified by kind of expense; and the type of certificate and subjects taught, if you are a teacher.
- · Complete information about any scholarship or fellowship grants, including amounts you received during the year.

## **Illustrated Example** Using Form 2106–EZ

Victor Jones teaches math at a private high school in North Carolina. He was selected to attend a 3-week math seminar at a university in California. The seminar will improve his skills in his current job and is qualifying education. He was reimbursed for his expenses under his employer's nonaccountable plan, so his reimbursement of \$2,100 is included in the wages shown on his Form W-2. Victor will file Form 1040.

His actual expenses for the seminar are as follows:

Lodging Meals	\$1,050 526
Airfare	550
Taxi fares	
Tuition and books	400
Total Expenses	\$2,576
	-

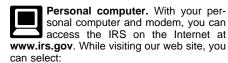
Because Victor's reimbursement was included in his income, he files Form 2106-EZ with his tax return. He shows his expenses for the seminar in Part I of the form. He enters \$1,650 (\$1,050 + \$550 + \$50) on line 3 to account for his lodging, airfare, and taxi fares. He enters \$400 on line 4 for his tuition and books. On the line to the left of line 5, Victor enters \$526 for meal expenses. He multiplies that amount by 50% and enters the result, \$263, on line 5. On line 6, Victor totals the amounts from lines 3 through 5. He carries the total, \$2,313, to line 20 of Schedule A (Form 1040).

Since he does not claim any vehicle expenses, Victor leaves Part II blank. His filled-in form is shown on the next page.

## How To Get More Information

You can order free publications and forms, ask tax questions, and get more information from the IRS in several ways. By selecting the method that is best for you, you will have quick and easy access to tax help.

Free tax services. To find out what services are available, get Publication 910, Guide to Free Tax Services. It contains a list of free tax publications and an index of tax topics. It also describes other free tax information services, including tax education and assistance programs and a list of TeleTax topics.



- Frequently Asked Tax Questions (located under Taxpayer Help & Ed) to find answers to questions you may have.
- Forms & Pubs to download forms and publications or search for forms and publications by topic or keyword.
- Fill-in Forms (located under Forms & Pubs) to enter information while the form is displayed and then print the completed form.

Form <b>2106-EZ</b>
---------------------

Department of the Treasury Internal Revenue Service

## Unreimbursed Employee Business Expenses

1	OMB No. 1545-1441
	1999
	Attachment Sequence No. 54A
ci	al security number

Internal Revenue Service Attach to Form 1040.		Sequence No. 54A	
Your name		Occupation in which you incurred expenses	Social security number
Victor J	ones	Teaching	123 00 4321

#### You May Use This Form ONLY if ALL of the Following Apply:

• You are an employee deducting expenses attributable to your job.

- You **do not** get reimbursed by your employer for any expenses (amounts your employer included in box 1 of your Form W-2 are not considered reimbursements).
- If you are claiming vehicle expense, you are using the standard mileage rate for 1999.

Caution: You can use the standard mileage rate for 1999 only if: (a) you owned the vehicle and used the standard mileage rate for the first year you placed the vehicle in service, OR (b) you leased the vehicle and used the standard mileage rate for the portion of the lease period after 1997.

Pa	rt I Figure Your Expenses			
1	Vehicle expense using the standard mileage rate. Complete Part II and then go to line 1a below.			
а	Multiply business miles driven <b>before</b> April 1, 1999, by 32½¢ (.325)	-		
b	Multiply business miles driven after March 31, 1999, by 31¢ (.31)			
с	Add lines 1a and 1b	1c		
2	Parking fees, tolls, and transportation, including train, bus, etc., that <b>did not</b> involve overnight travel or commuting to and from work	2		
3	Travel expense while away from home overnight, including lodging, airplane, car rental, etc. <b>Do not</b> include meals and entertainment	3	1,650	
4	Business expenses not included on lines 1 through 3. Do not include meals and entertainment	4	400	
5	Meals and entertainment expenses: $\frac{526}{2}$ x 50% (.50) (Employees subject to Department of Transportation (DOT) hours of service limits: Multiply meal expenses by 55% (.55) instead of 50%. For more details, see instructions.)	5	263	
6	<b>Total expenses.</b> Add lines 1c through 5. Enter here and <b>on line 20 of Schedule A (Form 1040)</b> . (Fee-basis state or local government officials, qualified performing artists, and individuals with disabilities: See the instructions for special rules on where to enter this amount.)	6	2,313	

Part II Information on Your Vehicle. Complete this part ONLY if you are claiming vehicle expense on line 1.

7	When did you place	your vehicle in service for business use? (i	month, day, year)	▶	
			month, duy, your,		

8 Of the total number of miles you drove your vehicle during 1999, enter the number of miles you used your vehicle for:

а	Business	<b>b</b> Commuting	c Other
9	Do you (or your spouse) have another	r vehicle available for personal use?	Yes 🗆 No
10	Was your vehicle available for use dur	ring off-duty hours?	Yes 🗆 No
11a	Do you have evidence to support your	ur deduction?	
b	If "Yes," is the evidence written?		🗌 Yes 🗌 No

## **General Instructions**

Section references are to the Internal Revenue Code.

#### A Change To Note

The standard mileage rate has decreased to 31 cents for each mile of business use **after** March 31, 1999. See line 1 above.

#### Purpose of Form

You may use Form 2106-EZ instead of Form 2106 to claim your unreimbursed employee business expenses if you meet all the requirements listed above Part I.

For Paperwork Reduction Act Notice, see back of form.

## Recordkeeping

You cannot deduct expenses for travel (including meals, unless you used the standard meal allowance), entertainment, gifts, or use of a car or other listed property, unless you keep records to prove the time, place, business purpose, business relationship (for entertainment and gifts), and amounts of these expenses. Generally, you must also have receipts for all lodging expenses (regardless of the amount) and any other expense of \$75 or more.

#### Additional Information

If you need more information about employee business expenses, you will find the following publications helpful:

**Pub. 463**, Travel, Entertainment, Gift, and Car Expenses

Pub. 529, Miscellaneous DeductionsPub. 587, Business Use of Your Home (Including Use by Day-Care Providers)Pub. 946, How To Depreciate Property

- Tax Info For You to view Internal Revenue Bulletins published in the last few years.
- Tax Regs in English to search regulations and the Internal Revenue Code (under United States Code (USC)).
- Digital Dispatch and IRS Local News Net (both located under Tax Info For Business) to receive our electronic newsletters on hot tax issues and news.
- · Small Business Corner (located under Tax Info For Business) to get information on starting and operating a small business.

You can also reach us with your computer using File Transfer Protocol at ftp.irs.gov.



TaxFax Service. Using the phone attached to your fax machine, you can receive forms and instructions by calling 703-368-9694. Follow the directions

from the prompts. When you order forms, enter the catalog number for the form you need. The items you request will be faxed to you.



Phone. Many services are available by phone.

- Ordering forms, instructions, and publications. Call 1-800-829-3676 to order current and prior year forms, instructions, and publications.
- Asking tax questions. Call the IRS with your tax questions at 1-800-829-1040.
- TTY/TDD equipment. If you have access to TTY/TDD equipment, call 1-800-829-4059 to ask tax questions or to order forms and publications.

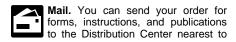
TeleTax topics. Call 1-800-829-4477 to listen to pre-recorded messages covering various tax topics.

Evaluating the quality of our telephone services. To ensure that IRS representatives give accurate, courteous, and professional answers, we evaluate the quality of our telephone services in several ways.

- A second IRS representative sometimes monitors live telephone calls. That person only evaluates the IRS assistor and does not keep a record of any taxpayer's name or tax identification number.
- · We sometimes record telephone calls to evaluate IRS assistors objectively. We hold these recordings no longer than one week and use them only to measure the quality of assistance.
- · We value our customers' opinions. Throughout this year, we will be surveying our customers for their opinions on our service.

Walk-in. You can walk in to many post offices, libraries, and IRS offices to pick up certain forms, instructions, and publications. Also, some libraries and IRS offices have:

- · An extensive collection of products available to print from a CD-ROM or photocopy from reproducible proofs.
- The Internal Revenue Code, regulations, Internal Revenue Bulletins, and Cumulative Bulletins available for research purposes.



you and receive a response within 10 workdays after your request is received. Find the address that applies to your part of the country.

- Western part of U.S.: Western Area Distribution Center Rancho Cordova, CA 95743-0001
- Central part of U.S.: Central Area Distribution Center P.O. Box 8903 Bloomington, IL 61702-8903
- · Eastern part of U.S. and foreign addresses: Eastern Area Distribution Center P.O. Box 85074 Richmond, VA 23261-5074

CD-ROM. You can order IRS Publication 1796, Federal Tax Products on CD-ROM, and obtain:

- · Current tax forms, instructions, and publications.
- · Prior-year tax forms, instructions, and publications.
- · Popular tax forms which may be filled in electronically, printed out for submission, and saved for recordkeeping.
- · Internal Revenue Bulletins.

The CD-ROM can be purchased from National Technical Information Service (NTIS) by calling 1-877-233-6767 or on the Internet at www.irs.gov/cdorders. The first release is available in mid-December and the final release is available in late January.

IRS Publication 3207, Small Business Resource Guide, is an interactive CD-ROM that contains information important to small businesses. It is available in mid-February. You can get one free copy by calling 1-800-829-3676.

## Index

## Α

Accountable plans	6
Assistance (See More information)	
Assistance from employer	6
Attendance, temporary	4

## В

Bar review course ..... 3

## С

Claiming expenses 6,	7
Costs, deductible	4
CPA review course	3

## D

Deductible costs	
Deductible expenses	
Deducting expenses	6,

## Ε

By law	2
Education Savings Bond Program	5
Education to maintain or improve skills Employer-provided assistance Expenses, deductible	6

## F

Fee-basis officials	-
Form 2106	6
Form 2106–EZ 6,	
Free tax services	7

## н

4 4 7

Help (See More information)

1		
Impairment-related expenses	6	ŝ
Improve skills	2	2

Κ Keeping records ...... 7

## Μ Maintain skills 2 Meal costs 5 Meal expenses 5 Minimum job requirements 2 More information 7

#### Ν

New trade or business	3
Nonaccountable plans	
Nonqualifying education	2

## Ρ

## Q Qualifying education ...... 2

## R

#### Required education ..... 2

## S

Savings bonds	5
Scholarships	5
Student loan interest	5

#### Т

Tax help (See More information) Tax-free income		5
Teachers		
Temporary attendance		
Transportation costs		
Transportation expenses		
Travel costs		
Travel expenses		
TTY/TDD information	•••	'

## U

Unclaimed reimbursements ...... 4

## V

Veterans benefit payments ...... 5

## Tax Publications for Individual Taxpayers

**General Guides** 

- 1 Your Rights as a Taxpayer
- 17 Your Federal Income Tax (For Individuals)
- 225 Farmer's Tax Guide
- 334 Tax Guide for Small Business
- 509 Tax Calendars for 2000
- 553 Highlights of 1999 Tax Changes 595 Tax Highlights for Commercial
- Fishermen
- 910 Guide to Free Tax Services

#### **Specialized Publications**

- 3 Armed Forces' Tax Guide
- 378 Fuel Tax Credits and Refunds
- 463 Travel, Entertainment, Gift, and Car Expenses
- 501 Exemptions, Standard Deduction, and Filing Information
- 502 Medical and Dental Expenses
- 503 Child and Dependent Care Expenses
- 504 Divorced or Separated Individuals
- 505 Tax Withholding and Estimated Tax
- 508 Tax Benefits for Work-Related
- Education 514 Foreign Tax Credit for Individuals
- 516 U.S. Government Civilian Employees Stationed Abroad
- Social Security and Other Information for Members of the Clergy and Religious Workers
- 519 U.S. Tax Guide for Aliens
- 520 Scholarships and Fellowships
- 521 Moving Expenses
- 523 Selling Your Home
- 524 Credit for the Elderly or the Disabled
- 525 Taxable and Nontaxable Income
- 526 Charitable Contributions
- 527 Residential Rental Property
- 529 Miscellaneous Deductions

## Commonly Used Tax Forms

530 Tax Information for First-Time Homeowners

- 531 Reporting Tip Income
- Self-Employment Tax 533
- 534 Depreciating Property Placed in
- Service Before 1987
- 537 Installment Sales
- 541 Partnerships
- Sales and Other Dispositions of 544 Assets
- Casualties, Disasters, and Thefts 547 (Business and Nonbusiness)
- 550 Investment Income and Expenses 551 Basis of Assets
- 552 Recordkeeping for Individuals 554 Older Americans' Tax Guide
- 555 Community Property
- Examination of Returns, Appeal 556 Rights, and Claims for Refund 559 Survivors, Executors, and
- Administrators 561 Determining the Value of Donated
- Property
- 564 Mutual Fund Distributions
- Tax Guide for Individuals With 570 Income From U.S. Possessions
- Pension and Annuity Income
- Casualty, Disaster, and Theft Loss Workbook (Personal-Use Property) 584
- 587 Business Use of Your Home (Including Use by Day-Care Providers)
- 590 Individual Retirement Arrangements (IRAs) (Including Roth IRAs and Education IRAs)
- Tax Highlights for U.S. Citizens and 593 Residents Going Abroad
- 594 Understanding the Collection Process
- Tax Guide to U.S. Civil Service 721 **Retirement Benefits**

- See How To Get More Information for a variety of ways to get publications, including by computer, phone, and mail.
  - 901 U.S. Tax Treaties
  - 907 Tax Highlights for Persons with Disabilities
  - 908 Bankruptcy Tax Guide
  - 911 Direct Sellers
  - Social Security and Equivalent 915
  - Railroad Retirement Benefits
  - 919 How Do I Adjust My Tax Withholding?
  - 925 Passive Activity and At-Risk Rules
  - 926 Household Employer's Tax Guide Tax Rules for Children and 929
  - Dependents 936 Home Mortgage Interest Deduction
  - 946 How To Depreciate Property
  - Practice Before the IRS and Power 947 of Attorney
  - 950 Introduction to Estate and Gift Taxes
  - 967 IRS Will Figure Your Tax
  - 968 Tax Benefits for Adoption
  - 970 Tax Benefits for Higher Education
  - 971 Innocent Spouse Relief
  - 972 Child Tax Credit
  - 1542 Per Diem Rates
  - 1544 Reporting Cash Payments of Over \$10.000
  - 1546 The Taxpayer Advocate Service of the IRS

#### Spanish Language Publications

	Derechos del Contribuyente Cómo Preparar la Declaración de Impuesto Federal
594SP	Comprendiendo el Proceso de Cobro
596SP	Crédito por Ingreso del Trabajo
850	English-Spanish Glossary of Words and Phrases Used in Publications Issued by the Internal Revenue Service
1544SP	Informe de Pagos en Efectivo en Exceso de \$10,000 (Recibidos en una Ocupación o Negocio)

See How To Get More Information for a variety of ways to get forms, including by computer, fax, phone, and mail. For fax orders only, use the catalog numbers when ordering.

Form Number and Title	Catalog Number	Form Number and Title	Catalog Number
1040 U.S. Individual Income Tax Return	11320	2106 Employee Business Expenses	11700
Sch A & B Itemized Deductions & Interest and Ordinary Dividends	11330	2106-EZ Unreimbursed Employee Business Expenses	20604
Sch C Profit or Loss From Business	11334	2210 Underpayment of Estimated Tax by Individuals, Estates, and Trusts	11744
Sch C-EZ Net Profit From Business	14374	2441 Child and Dependent Care Expenses	11862
Sch D Capital Gains and Losses Sch D-1 Continuation Sheet for Schedule D	11338 10424 11244	2848 Power of Attorney and Declaration of Representative	11980
Sch E Supplemental Income and Loss Sch EIC Earned Income Credit	11344 13339	3903 Moving Expenses	12490
Sch F Profit or Loss From Farming	11346	4562 Depreciation and Amortization	12906
Sch H Household Employment Taxes	12187	4868 Application for Automatic Extension of Time To File U.S. Individual Income Tax Return	13141
Sch J Farm Income Averaging	25513	4952 Investment Interest Expense Deduction	13177
Sch R Credit for the Elderly or the Disabled	11359	5329 Additional Taxes Attributable to IRAs, Other	13329
Sch SE Self-Employment Tax 1040A U.S. Individual Income Tax Return	11358 11327	Qualified Retirement Plans, Annuities, Modified Endowment Contracts, and MSAs	
Sch 1 Interest and Ordinary Dividends for Form 1040A Filers	12075	6251 Alternative Minimum Tax–Individuals	13600
Sch 2 Child and Dependent Care	10749	8283 Noncash Charitable Contributions	62299
Expenses for Form 1040A Filers		8582 Passive Activity Loss Limitations	63704
Sch 3 Credit for the Elderly or the	12064	8606 Nondeductible IRAs	63966
Disabled for Form 1040A Filers		8812 Additional Child Tax Credit	10644
<b>1040EZ</b> Income Tax Return for Single and	11329	8822 Change of Address	12081
Joint Filers With No Dependents		8829 Expenses for Business Use of Your Home	13232
1040-ES Estimated Tax for Individuals	11340	8863 Education Credits	25379
<b>1040X</b> Amended U.S. Individual Income Tax Return	11360		

- 596 Earned Income Credit (EIC)