

Departmen of the Treasury

Internal Revenue Service


Publication 501

Cat. No. 15000U

Exemptions, Standard Deduction, and Filing Information

For use in preparing

1998 Returns



Get forms and other information faster and easier by: COMPUTER

- World Wide Web
 www.irs.ustreas.gov
- FTP ftp.irs.ustreas.gov
- IRIS at FedWorld (703) 321-8020 **FAX**
- From your FAX machine, dial (703) 368-9694 See *How To Get More Information* in this publication.

Contents

| Important Changes | |
|-----------------------------|----|
| Important Reminders | : |
| Introduction | : |
| Who Must File? | : |
| Who Should File? | |
| Filing Status | |
| Exemptions | ; |
| Standard Deduction | |
| How To Get More Information | 18 |
| Index | 19 |

Important Changes

Who must file? Generally, the amount of income you can receive before you must file a return has increased. Table 1 shows the filing requirements for most taxpayers.

Social security numbers—protecting your privacy. If you received your tax package in the mail, the peel-off label that came with the package no longer has your SSN(s) printed on it. Therefore, be sure to enter your SSN(s) in the space provided on your tax form.

If you filed a joint return last year and are filing a joint return this year with the same spouse, be sure to enter your names and SSNs in the same order as on your last year's return.

Exemption amount. The amount you can deduct for each exemption has increased from \$2,650 in 1997 to \$2,700 in 1998.

Exemption phaseout. You will lose all or part of the benefit of your exemptions if your adjusted gross income is above a certain amount. The amount at which this phaseout begins depends on your filling status. For 1998, the phaseout begins at \$93,400 for married persons filling separately; \$124,500 for unmarried individuals; \$155,650 for heads of household; and at \$186,800 for married persons filling jointly. See *Phaseout of Exemptions*, later.

Standard deduction. The standard deduction for taxpayers who do not itemize deductions on Schedule A of Form 1040 is higher in 1998 than it was in 1997. The amount depends upon your filing status. The 1998 Standard Deduction Tables are shown later as Tables 7, 8, and 9.

Standard deduction for dependents. The minimum standard deduction for dependents has increased from \$650 for 1997 to \$700 for 1998. Also, the standard deduction for many dependents with earned income has increased. Table 9 is used to figure this deduction.

Itemized deductions. The amount you can deduct for itemized deductions is limited if your adjusted gross income is more than \$124,500 (\$62,250 if you are married filing separately). See *Who Should Itemize*, later.

Innocent spouse relief. Recent legislation changed the innocent spouse relief rules and provided two other ways to obtain relief from joint liability. For details see *Joint responsibility* under *Married Filing Jointly*.

Important Reminders

Social security number for dependents. You must list either the social security number (SSN), individual taxpayer identification number (ITIN), or adoption taxpayer identification number (ATIN) of every person for whom you claim an exemption.

If you do not list the dependents SSN, ITIN, or ATIN, the exemption may be disallowed. See *Social Security Numbers for Dependents*, later.

Election to claim child's unearned income on parent's return. You may be able to include your child's interest and dividend income on your tax return by using Form 8814, Parents' Election To Report Child's Interest and Dividends. If you choose to do this, your child will not file a return.

Introduction

This publication discusses some tax rules that affect every person who may have to file a federal income tax return. It answers some basic questions: who must file; who should file; what filing status to use; how many exemptions to claim; and the amount of the standard deduction.

The first section of this publication explains **who must file** an income tax return. If you have little or no gross income, reading this section will help you decide if you have to file a return.

The second section is about **who should file** a return. Reading this section will help you decide if you should file a return, even if you are not required to do so.

The third section helps you determine which **filing status** to use. Filing status is important in determining whether you must file a return, your standard deduction, and your tax rate. It also helps determine what credits you may be entitled to.

The fourth section discusses **exemptions**, which reduce your taxable income. The discussions include the **social security number requirement** for dependents, the rules for multiple support agreements, and the rules for divorced or separated parents.

The fifth section gives the rules and dollar amounts for the **standard deduction** — a benefit for taxpayers who do not itemize their deductions. This section also discusses the standard deduction for taxpayers who are blind or age 65 or older, and special rules for dependents. In addition, this section should help you decide whether you would be better off taking the standard deduction or itemizing your deductions.

The last section explains how to get help from the IRS.

This publication is for U.S. citizens and resident aliens only. If you are a resident alien for the entire year, you must follow the same tax rules that apply to U.S. citizens. The rules to determine if you are a resident or nonresident alien are discussed in chapter 1 of Publication 519, *U.S. Tax Guide for Aliens.*

Nonresident aliens. If you were a nonresident alien at any time during the year, the rules and tax forms that apply to you may be different from those that apply to U.S. citizens. See Publication 519.

Useful Items

You may want to see:

Publication

- ☐ **559** Survivors, Executors, and Administrators
- ☐ **929** Tax Rules for Children and Dependents

Form (and Instructions)

- ☐ **1040X** Amended U.S. Individual Income Tax Return
- ☐ **2848** Power of Attorney and Declaration of Representative
- □ 8332 Release of Claim to Exemption for Child of Divorced or Separated Parents
- □ 8814 Parents' Election To Report Child's Interest and Dividends

wilfully fail to file a return, you may be subject to criminal prosecution.

For information on what form to use — Form 1040EZ, Form 1040A, or Form 1040 — see the instructions in your tax package.

Gross income. Gross income is all income you receive in the form of money, goods, property, and services that is not exempt from tax. If you are married and live with your spouse in a community property state, half of any income defined by state law as community income may be considered yours. For a list of community property states, see *Community property states* under *Separate Returns*, later.

Self-employed persons. If you are self-employed in a business that provides services (where products are not a factor), gross income is gross receipts from that business. If you are self-employed in a business involving manufacturing, merchandising, or mining, gross income is total sales from that business minus the cost of goods sold. To this figure, you add any income from investments and from incidental or outside operations or sources.



You must file Form 1040 if you owe any self-employment tax.

Who Must File?

If you are a U.S. citizen or resident, whether you must file a federal income tax return depends upon your gross income, your filing status, your age, and whether you are a dependent. You must also file if one of the situations described under *Other Situations* applies. The filing requirements apply even if you owe no tax.

You may have to pay a penalty if you are required to file a return but fail to. If you

Filing status. Your filing status generally depends on whether you are single or married. In some cases, it depends on other factors as well. Whether you are single or married is determined as of the last day of your tax year, which is December 31 for most tax-payers. Filing status is discussed in detail later in this publication.

Age. Age is a factor in determining if you must file a return only if you are 65 or older at the end of your tax year. You are consid-

Table 1. 1998 Filing Requirements Chart for Most Taxpayers

| If your Filing Status is: | And at the end of 1998 you were:* | Then file a return if your Gross income was at least:** |
|----------------------------|-----------------------------------|---|
| Single | under 65 | \$6,950 |
| | 65 or older | \$8,000 |
| Head of household | under 65 | \$8,950 |
| | 65 or older | \$10,000 |
| | under 65 (both spouses) | \$12,500 |
| Married, filing jointly*** | 65 or older (one spouse) | \$13,350 |
| | 65 or older (both spouses) | \$14,200 |
| Married, filing separately | any age | \$2,700 |
| Qualifying widow(er) with | under 65 | \$9,800 |
| dependent child | 65 or older | \$10,650 |

- * If you turned age 65 on January 1, 1999, you are considered to be age 65 at the end of 1998.
- Gross income means all income you received in the form of money, goods, property, and services that is not exempt from tax, including any income from sources outside the United States (even if you may exclude part or all of it). Do not include social security benefits unless you are married filing a separate return and you lived with your spouse at any time in 1998.
- *** If you didn't live with your spouse at the end of 1998 (or on the date your spouse died) and your gross income was at least \$2,700, you must file a return regardless of your age.

ered to be age 65 for 1998 if your 65th birthday is on or before January 1, 1999.

Filing Requirements for Most Taxpayers

You must file a return if your gross income for the year was at least the amount shown on the appropriate line in *Table 1*. Dependents should see *Dependents*, later.

Deceased Persons

You must file an income tax return for a decedent (a person who died) if:

- You are the surviving spouse, executor, administrator, or legal representative, and
- 2) The decedent met the filing requirements at the time of his or her death.

For more information, see *Final Return for Decedent* in Publication 559.

U.S. Citizens or Residents Living Abroad

For purposes of determining whether you must file a return, you must include in your gross income all of the income you earned abroad, including any income you can exclude under the foreign earned income exclusion. For more information on special tax rules that may apply to you, see Publication 54, Tax Guide for U.S. Citizens and Resident Aliens Abroad.

Residents of Puerto Rico

Generally, if you are a U.S. citizen and a resident of Puerto Rico, you must file a U.S. income tax return if you meet the income requirements. This is in addition to any legal requirement you may have to file an income tax return with Puerto Rico.

If you are a resident of Puerto Rico for the whole year, your U.S. gross income does not include income from sources within Puerto Rico. However, include in your U.S. gross income any income you received for your services as an employee of the United States or any U.S. agency. If you receive income from Puerto Rican sources that is not subject to U.S. tax, you must make a special adjustment for your standard deduction to arrive at the income level for your requirement to file a U.S. income tax return.

For more information, see Publication 570, Tax Guide for Individuals With Income From U.S. Possessions.

Dependents

A person who is a dependent may still have to file a return. This depends on whether the dependent has earned income, unearned income, or both. A dependent may also have to file if one of the situations described in *Table 3* applies.

Earned income. This is salaries, wages, professional fees, and other amounts received as pay for work you actually perform. Earned income (only for purposes of filing requirements and the standard deduction) also includes any part of a scholarship that you must include in your gross income. See Publication 520, Scholarships and Fellow-

Table 2. 1998 Filing Requirements for Dependents

See Exemptions for Dependents to find out if you are a dependent.

If your parent (or someone else) can claim you as a dependent, use this table to see if you must file a return.

In this table, **unearned income** includes taxable interest and dividends. **Earned income** includes wages, tips, and taxable scholarship and fellowship grants.

Caution: If your gross income was \$2,700 or more, you usually cannot be claimed as a dependent unless you were under age 19 or a student under age 24. For details, see Gross Income Test under Exemption Tests.

Single dependents—Were you either age 65 or older or blind?

No. You must file a return if any of the following apply.

- Your earned income was more than \$4,250.
- Your unearned income was more than \$700.
- Your gross income was more than the larger of—
 - \$700. c
 - Your earned income (up to \$4,000) plus \$250.

Yes. You must file a return if any of the following apply.

- Your earned income was over \$5,300 (\$6,350 if 65 or older and blind),
- Your unearned income was over \$1,750 (\$2,800 if 65 or over and blind),
- Your gross income was more than-

The larger of:

PLUS \$

This amount: \$1,050 (\$2,100 if 65

\$700 orYour earned income (up to \$4,000) plus \$250

or older and blind)

Married dependents—Were you either age 65 or older or blind?

No. You must file a return if any of the following apply.

- Your gross income was at least \$5 and your spouse files a separate return and itemizes deductions.
- Your earned income was more than \$3,550.
- Your unearned income was more than \$700.
- Your gross income was more than the larger of—
 - \$700, or
- Your earned income (up to \$3,300) plus \$250.

Yes. You must file a return if any of the following apply.

- Your earned income was over \$4,400 (\$5,250 if 65 or older **and** blind),
- Your unearned income was over \$1,550 (\$2,400 if 65 or over and blind),
- Your gross income was at least \$5 and your spouse files a separate return and itemizes deductions.
- Your gross income was more than—

The larger of:

PLUS S

This amount:

\$700 orYour earned income (up to \$3,300) plus \$250

\$850 (\$1,700 if 65 or older **and** blind)

ships, for more information on taxable and nontaxable scholarships.

Unearned income. This is income such as interest, dividends, and capital gains. Trust distributions of interest, dividends, capital gains, and survivor annuities are considered unearned income also.

Election to report child's unearned income on parents' return. You may be able to include your child's interest and dividend income on your tax return. If you choose to do this, your child will not have to file a return. However, all of the following conditions must be met.

- 1) Your child was under age 14 on January 1, 1999.
- Your child had gross income only from interest and dividends (including Alaska Permanent Fund Dividends).
- 3) The interest and dividend income was less than \$7,000.

- No estimated tax payment was made for 1998 and no 1997 overpayment was applied to 1998 under your child's name and social security number.
- No federal income tax was withheld from your child's income under the backup withholding rules.
- 6) You are the parent whose return must be used when making the election to report your child's unearned income.

For more information, see *Parent's Election To Report Child's Interest and Dividends* in Publication 929, and Form 8814.

Other Situations

You may have to file a tax return even if your gross income is less than the amount shown earlier for your filing status. See *Table 3* for other situations when you must file.

If you are a U.S. citizen who lived in a U.S. possession or had income from a U.S. possession, different rules apply. Get Publication 570.

Table 3. Other Situations When You Must File a 1998 Return

If any of the four conditions listed below applied to you for 1998, you must file a return.

- 1. You owe any special taxes, such as:
 - Social security and Medicare tax on tips you did not report to your employer.
 - Uncollected social security and Medicare or RRTA tax on tips you reported to your employer.
 - Uncollected social security and Medicare or RRTA tax on group-term life insurance.
 - Alternative minimum tax.
 - Tax on a qualified retirement plan, including an individual retirement arrangement (IRA), or on a medical savings account (MSA).
 - Recapture taxes (See the Form 1040 instructions for line 56).
- 2. You received any advance earned income credit (AEIC) payments from your employer. These payments should be shown in box 9 of your Form W-2.
- 3. You had net earnings from self-employment of at least \$400.
- You had wages of \$108.28 or more from a church or qualified church-controlled organization that is exempt from employer social security and Medicare taxes.

Who Should File?

Even if you do not meet any of the filing requirements discussed earlier, you **should** file a tax return if one of the following applies.

- You had income tax withheld from your pay. By filing a return, you can get a refund, even if you are the dependent of another taxpayer.
- You qualify for the earned income credit. See Publication 596, Earned Income Credit, for more information.
- You qualify for the additional child tax credit. See the instructions in your tax forms package for more information on this credit.

Filing Status

You use your filing status in determining your filing requirements, standard deduction (discussed later), and correct tax. You figure your correct tax by using the Tax Rate Schedule or the column in the Tax Table that applies to your filing status.

You also use your filing status in determining whether you are eligible to claim certain other deductions and credits.

There are five filing statuses:

- Single,
- · Married Filing Jointly,
- Married Filing Separately,
- · Head of Household, and
- Qualifying Widow(er) With Dependent Child.

If more than one filing status applies to you, choose the one that will give you the lowest tax.

Marital Status

In general, your filing status depends on whether you are considered unmarried or married. A marriage means only a legal union between a man and a woman as husband and wife.

Unmarried persons. You are considered unmarried for the whole year if, on the last day of your tax year, you are unmarried or legally separated, according to your state law, from your spouse under a divorce or a separate maintenance decree.

Divorced persons. State law governs whether you are married, divorced, or legally separated under a decree of separate maintenance. If you are divorced under a final decree by the last day of the year, you are considered unmarried for the whole year.

Divorce and remarriage. If you obtain a divorce in one year for the sole purpose of filing tax returns as unmarried individuals, and at the time of divorce you intended to and did remarry each other in the next tax year, you and your spouse must file as married individuals.

Annulled marriages. If you obtain a court decree of annulment, which holds that no valid marriage ever existed, you are considered unmarried even if you filed joint returns for earlier years. You must file amended returns (Form 1040X, Amended U.S. Individual Income Tax Return) claiming single or head of household status for all tax years affected by the annulment that are not closed by the statute of limitations for filing a tax return. The statute of limitations generally does not expire until 3 years after your original return was filed.

Head of household or qualifying widow(er) with dependent child. If you are considered unmarried, you may be able to file as a head of household or as a qualifying widow(er) with a dependent child. See Head of Household and Qualifying Widow(er) With Dependent Child to see if you qualify.

Married persons. If you are considered married for the whole year, you and your spouse can file a joint return, or you can file separate returns.

Considered married. You are considered married for the whole year if on the last day of your tax year you and your spouse meet any one of the following tests.

- You are married and living together as husband and wife.
- You are living together in a common law marriage that is recognized in the state where you now live or in the state where the common law marriage began.
- You are married and living apart, but not legally separated under a decree of divorce or separate maintenance.
- You are separated under an interlocutory (not final) decree of divorce. For purposes of filing a joint return, you are not considered divorced.

Spouse died during the year. If your spouse died during the year, you are considered married for the whole year for filing status purposes.

If you did not remarry before the end of the tax year, you can file a joint return for yourself and your deceased spouse. For the next 2 years, you may be entitled to the special benefits described later under *Qualifying Widow(er) With Dependent Child*.

If you remarried before the end of the tax year, you can file a joint return with your new spouse. Your deceased spouse's filing status is married filing separately for that year.

Married persons living apart. If you live apart from your spouse and meet certain tests, you may be considered unmarried. If this applies to you, you can file as head of household even though you are not divorced or legally separated. If you qualify to file as head of household instead of as married filing separately, your standard deduction will be higher. Also, your tax may be lower, and you may be able to claim the earned income credit. See Head of Household, later.

Single

Your filing status is *single* if you are unmarried or considered unmarried on the last day of the year, and you do not qualify for another filing status. To determine your marital status on the last day of the year, see *Marital Status*, earlier.

Your filing status may be single if you were widowed before January 1, 1998, and did not remarry in 1998. However, you might be able to use another filing status that will give you a lower tax. See Head of Household and Qualifying Widow(er) With Dependent Child, later, to see if you qualify.

How to file. You can file Form 1040EZ (if you have no dependents, are under 65 and not blind, and meet other requirements), Form 1040A, or Form 1040. If you file Form 1040A or Form 1040, show your filing status as single by checking the box on line 1. Use the Single column of the Tax Table, or Schedule X of the Tax Rate Schedules, to figure your tax.

Married Filing Jointly

You can choose *married filing jointly* as your filing status if you are married and both you and your spouse agree to file a joint return. On a joint return, you report your combined income and deduct your combined allowable expenses.

If you and your spouse decide to file a joint return, your tax may be lower than your combined tax for the other filing statuses. Also, your standard deduction (if you do not itemize deductions) may be higher, and you may qualify for tax benefits that do not apply to other filing statuses. You can file a joint return even if one of you had no income or deductions.



If you and your spouse each have income, you may want to figure your tax both on a joint return and on separate

returns (using the filing status of married filing separately). Choose the method that gives the two of you the lower combined tax.

How to file. If you file as married filing jointly, you can use Form 1040EZ (if you have no dependents, are under 65 and not blind, and meet other requirements), Form 1040A, or Form 1040. If you file Form 1040A or Form 1040, show this filing status by checking the box on line 2. Use the *Married filing jointly* column of the Tax Table, or *Schedule Y-1* of the Tax Rate Schedules, to figure your tax.

Spouse died during the year. If your spouse died during the year, you are considered married for the whole year and can choose married filing jointly as your filing status.

Divorced persons. If you are divorced under a final decree by the last day of the year, you are considered unmarried for the whole year and you cannot choose married filing jointly as your filing status.

Filing a Joint Return

Both you and your spouse must include all of your income, exemptions, and deductions on your joint return.

Accounting period. Both of you must use the same accounting period, but you can use different accounting methods.

Joint responsibility. Both of you may be held responsible, jointly and individually, for the tax and any interest or penalty due on your joint return. One spouse may be held responsible for all the tax due even if all the income was earned by the other spouse.

Divorced taxpayer. You may be held jointly and individually responsible for any tax, interest, and penalties due on a joint return filed before your divorce. This responsibility may apply even if your divorce decree states that your former spouse will be responsible for any amounts due on previously filed joint returns.

Relief from joint responsibility. In some cases, one spouse may be relieved of joint liability for tax, interest, and penalties on a joint return for items of the other spouse which were incorrectly reported on the joint return. You can ask for relief no matter how small the liability.

There are three types of relief available.

- Innocent spouse relief, which applies to all joint filers.
- An election to allocate a deficiency, which applies to joint filers who are divorced, widowed, legally separated, or

- who have not lived together for the past 12 months.
- Equitable relief, which applies to all joint filers and married couples filing separate returns in community property states.

You must file Form 8857 to request any of these kinds of relief. Publication 971 explains these kinds of relief and who may qualify for them.

Signing a joint return. For a return to be considered a joint return, both husband and wife must generally sign the return.

Spouse died before signing. If your spouse died before signing the return, the executor or administrator must sign the return for your spouse. If neither you nor anyone else has yet been appointed as executor or administrator, you can sign the return for your spouse and write "Filing as surviving spouse" in the area where you sign the return.

Spouse away from home. If your spouse is away from home, you should prepare the return, sign it, and send it to your spouse to sign so that it can be filed on time.

Injury or disease prevents signing. If your spouse cannot sign because of disease or injury and tells you to sign, you can sign your spouse's name in the proper space on the return followed by the words "By (your name), Husband (or Wife)." Be sure to also sign in the space provided for your signature. Attach a dated statement, signed by you, to the return. The statement should include the form number of the return you are filing, the tax year, the reason your spouse cannot sign, and that your spouse has agreed to your signing for him or her.

Signing as guardian of spouse. If you are the guardian of your spouse who is mentally incompetent, you can sign the return for your spouse as guardian.

Spouse in combat zone. If your spouse is unable to sign the return because he or she is serving in a combat zone, such as the Persian Gulf Area, or a qualified hazardous duty area (Bosnia and Herzegovina, Croatia, and Macedonia), and you do not have a power of attorney or other statement, you can sign for your spouse. Attach a signed statement to your return that explains that your spouse is serving in a combat zone. For more information on special tax rules for persons who are serving in a combat zone, get Publication 3, Armed Forces' Tax Guide.

Other reasons spouse cannot sign. If your spouse cannot sign the joint return for any other reason, you can sign for your spouse only if you are given a valid power of attorney (a legal document giving you permission to act for your spouse). Attach the power of attorney (or a copy of it) to your tax return. You can use Form 2848.

Nonresident alien or dual-status alien. A joint return generally cannot be made if either spouse is a nonresident alien at any time during the tax year. However, if one spouse was a nonresident alien or dual-status alien who was married to a U.S. citizen or resident at the end of the year, the spouses can choose to file a joint return. If you do file a joint return, you and your spouse are both treated as U.S. citizens or residents for the entire tax year. See chapter 1 of Publication 519.

Married Filing Separately

You can choose *married filing separately* as your filing status if you are married. This method may benefit you if you want to be responsible only for your own tax or if this method results in less tax than a joint return. If you and your spouse do not agree to file a joint return, you may have to use this filing status

If you live apart from your spouse and meet certain tests, you may be *considered unmarried* and may be able to file as head of household. This can apply to you even if you are not divorced or legally separated. If you qualify to file as head of household, instead of as married filing separately, your tax may be lower, you may be able to claim the earned income credit and certain other credits, and your standard deduction will be higher. The head of household filing status allows you to choose the standard deduction even if your spouse chooses to itemize deductions. See *Head of Household*, later, for more information.



Unless you are required to file separately, you should figure your tax both ways (on a joint return and on sepa-

rate returns). This way you can make sure you are using the method that results in the lowest combined tax. However, you will generally pay more combined tax on separate returns than you would on a joint return because the tax rate is higher for married persons filing separately.

How to file. If you file a separate return, you generally report only your own income, exemptions, credits, and deductions on your individual return. You can claim an exemption for your spouse if your spouse had no gross income and was not the dependent of another person. However, if your spouse had any gross income or was the dependent of someone else, you cannot claim an exemption for him or her on your separate return

If you file as married filing separately, you can use Form 1040A or Form 1040. Select this filing status by checking the box on line 3 of either form. You must also write your spouse's social security number and full name in the spaces provided. Use the *Married filing separately* column of the Tax Table or *Schedule Y-2* of the Tax Rate Schedules to figure your tax.

Separate Returns

Special rules apply if you file a separate return.

Community property states. If you live in Arizona, California, Idaho, Louisiana, Nevada, New Mexico, Texas, Washington, or Wisconsin and file separately, your income may be considered separate income or community income for income tax purposes. See Publication 555, Community Property.

Deductions, credits, and certain income. If you file a separate return:

- You should itemize deductions if your spouse itemizes deductions, because you cannot claim the standard deduction.
- You cannot deduct interest paid on a qualified student loan,

- 3) You cannot take the credit for child and dependent care expenses in most instances.
- You cannot take the earned income credit,
- 5) You cannot exclude any interest income from Series EE U.S. savings bonds that you used for higher education expenses,
- 6) You cannot take the credit for the elderly or the disabled unless you lived apart from your spouse for the entire year,
- You cannot take the education credits (the Hope credit and the lifetime learning credit).
- 8) You cannot take the credit for adoption expenses in most instances,
- 9) You may have a smaller child tax credit than you would on a joint return.
- 10) You may have to include in income more of your social security benefits (or any equivalent railroad retirement benefits) than you would on a joint return. For information on social security and railroad retirement benefits, see Publication 915, Social Security and Equivalent Railroad Retirement Benefits.

Individual retirement arrangements (IRAs).

You may not be able to deduct all or part of your contributions to an individual retirement arrangement (IRA) that is a traditional IRA if you or your spouse were covered by an employee retirement plan at work during the year. Your deduction is reduced or eliminated if your income is more than a certain amount. This amount is lower for married individuals who file separately and lived together at any time during the year. For more information, see How Much Can I Deduct? in Publication 590, Individual Retirement Arrangements (IRAs).

Rental activity losses. If your rental of real estate is a passive activity, you can generally offset a loss of up to \$25,000 against your nonpassive income if you actively participate in the activity. However, married persons filing separate returns who lived together at any time during the year cannot claim this offset. Married persons filing separate returns who lived apart at all times during the year are each allowed a \$12,500 maximum offset for passive real estate activities. See Rental Activities in Publication 925, Passive Activity and At-Risk Rules.

Joint Return After Separate Returns

You can change your filing status by filing an amended return using Form 1040X.

If you or your spouse (or each of you) file a separate return, you can change to a joint return any time within 3 years from the due date of the separate return or returns. This does not include any extensions. A separate return includes a return filed by you or your spouse claiming married filing separately, single, or head of household filing status.

Separate Returns After Joint Return

Once you file a joint return, you cannot choose to file separate returns for that year after the due date of the return.

Exception. A personal representative for a decedent can change from a joint return elected by the surviving spouse to a separate return for the decedent. The personal representative has one year from the due date of the return to make the change. See Publication 559 for more information on filing income tax returns for a decedent.

Head of Household

You may be able to file as head of household if you are unmarried or considered unmarried on the last day of the year. In addition, you must have paid more than half the cost of keeping up a home for the year. In most cases a qualifying person must have lived with you in the home for more than half the year.

If you qualify to file as head of household, your tax rate usually will be lower than the rates for single or married filing separately. You will also receive a higher standard deduction than if you file as single or married filing separately.

How to file. If you file as head of household, you can use either Form 1040A or Form 1040. Indicate your choice of this filing status by checking the box on line 4 of either form. Use the Head of a household column of the Tax Table or Schedule Z of the Tax Rate Schedules, to figure your tax.

Considered unmarried. You are considered unmarried on the last day of the tax year if you meet all of the following tests.

- 1) You file a separate return.
- You paid more than half the cost of keeping up your home for the tax year.
- Your spouse did not live in your home during the last 6 months of the tax year. Your spouse is considered to live with you if he or she is temporarily absent due to special circumstances. See Temporary absences, later.
- 4) Your home was, for more than half the year, the main home of your child, stepchild, adopted child, or foster child for whom you can claim an exemption. (See Home of qualifying person, later.) However, you can still meet this test if you cannot claim an exemption for your child only because:
 - You state in writing to the noncustodial parent that he or she may claim an exemption for the child, or
 - The noncustodial parent provides b) at least \$600 support for the dependent and claims an exemption for the dependent under a pre-1985 divorce or separation agreement.

The rules to claim an exemption for a dependent are explained later under Exemptions for Dependents.

If you were considered married for part of the year and lived in a community property state (listed earlier under Separate Returns), special rules may apply in determining your income and expenses. See Publication 555 for more information.

Nonresident alien spouse. You are considered unmarried for head of household purposes if your spouse was a nonresident

alien at any time during the year and you do not choose to treat your nonresident spouse as a resident alien. However, your spouse is not a qualifying person for head of household purposes. You must have another qualifying person and meet the other tests to be eligible to file as a head of household.

You are considered married if you choose to treat your spouse as a resident alien. See chapter 1 of Publication 519.

Qualifying Person

See Table 4 to see who is a qualifying person.

Home of qualifying person. Generally, the relative must live with you for more than half of the year to be a qualifying person.

Special rule for parent. You may be eligible to file as head of household even if the parent for whom you can claim an exemption does not live with you. You must pay more than half the cost of keeping up a home that was the main home for the entire year for your father or mother. You are keeping up a main home for your father or mother if you pay more than half the cost of keeping your parent in a rest home or home for the elderly.

Death or birth. You may be eligible to file as head of household if the individual who qualifies you for this filing status is born or dies during the year. You must have provided more than half of the cost of keeping up a home that was the individual's main home for more than half of the year, or, if less, the period during which the individual lived.

You are unmarried. Your Example. mother, for whom you can claim an exemption, lived in an apartment by herself. She died on September 2. The cost of the upkeep of her apartment for the year until her death was \$6,000. You paid \$4,000 and your brother paid \$2,000. Your brother made no other payments towards your mother's support. Your mother had no income. Because you paid more than half of the cost of keeping up your mother's apartment from January 1 until her death, and you can claim an exemption for her, you can file as a head of household.

Temporary absences. You and your relative are considered to live together even if one or both of you are temporarily absent from your household due to special circumstances such as illness, education, business, vacation, and military service. It must be reasonable to assume that the absent person will return to the household after the temporary absence. You must continue to maintain the household during the absence.

Keeping Up a Home

To qualify for head of household status, you must pay more than half of the cost of keeping up a home for the year. You can determine whether you paid more than half of the cost of keeping up a home by using the Cost of Maintaining a Household worksheet, later.

Costs you include. Include in the cost of upkeep expenses such as rent, mortgage interest, real estate taxes, insurance on the home, repairs, utilities, and food eaten in the home.

Costs you do not include. Do not include in the cost of upkeep expenses such as clothing, education, medical treatment, vacations, life insurance, or transportation. Also,

Table 4. Who Is a Qualifying Person For Filing as Head of Household?¹

| IF the person is your | AND | THEN that person is |
|--|---|--------------------------------------|
| Parent, Grandparent, Brother, Sister, Stepbrother, Stepsister, Stepmother, Stepfather, Mother-in-law, Father-in-law, | You can claim an exemption for him or her | A qualifying person |
| Half brother, Half sister, Brother-in-law, Sister-in-law, Son-in-law, or Daughter-in-law | You cannot claim an exemption for him or her | NOT a qualifying person |
| Uncle, Aunt, Nephew, or Niece | He or she is related to you by blood and you can claim an exemption for him or her ² | A qualifying person |
| | He or she is not related to you by blood ² | NOT a sualifying a source |
| | You cannot claim an exemption for him or her | NOT a qualifying person |
| Child, Grandchild, Stepchild, or Adopted | He or she is single | A qualifying person |
| child | He or she is married, <u>and</u> you can claim an exemption for him or her | A qualifying person |
| | He or she is married, <u>and</u> you cannot claim an exemption for him or her | NOT a qualifying person ³ |
| Foster child | You can claim an exemption for him or her | A qualifying person |
| | You cannot claim an exemption for him or her | NOT a qualifying person |

A person cannot qualify more than one taxpayer to use the head of household filing status for the year.

If you can claim an exemption for a person only because of a multiple support agreement, that person cannot be a qualifying person. See *Multiple Support Agreement*.

- You are related by blood to an uncle or aunt if he or she is the brother or sister of your mother or father. You are related by blood to a nephew or niece if he or she is the child of your brother or sister.
- This child is a qualifying person if you could claim an exemption for the child except that the child's other parent claims the exemption under the special rules for a noncustodial parent discussed under Support Test for Divorced or Separated Parents.

do not include the rental value of a home you own or the value of your services or those of a member of your household.



Cost of Maintaining a Household

| | You Total Paid Cost |
|---------------------------------|-----------------------|
| Property taxes | \$ \$ |
| Mortgage interest expense | |
| Rent | |
| Utility charges | · |
| Upkeep and repairs | |
| Property insurance | |
| Food consumed | |
| on the premises | |
| Other household expenses | |
| Totals | \$ \$ |
| Minus total amount you paid | () |
| Amount others paid | \$ |
| If the total amount you held in | mara than tha amaiint |

If the total amount you paid is more than the amount others paid, you meet the requirement of paying more than half the cost of keeping up the home.

Qualifying Widow(er) With Dependent Child

If your spouse died in 1998, you can use married filing jointly as your filing status for 1998 if you would otherwise qualify to use that status. The year of death is the last year for which you can file jointly with your deceased spouse. See *Married Filing Jointly*, earlier.

You may be eligible to use *qualifying* widow(er) with dependent child as your filing status for 2 years following the year of death of your spouse. For example, if your spouse died in 1997 and you have not remarried, you may be able to use this filing status for 1998 and 1999. The rules for filing as a qualifying widow(er) with dependent child are explained in more detail later.

This filing status entitles you to use joint return tax rates and the highest standard deduction amount (if you do not itemize deductions). This status does not entitle you to file a joint return.

How to file. If you file as a qualifying widow(er) with dependent child, you can use either Form 1040A or Form 1040. Indicate your filing status by checking the box on line 5 of either form. Write the year your spouse died in the space provided on line 5. Use the Married filing jointly column of the Tax Table or Schedule Y-1 of the Tax Rate Schedules to figure your tax.

Eligibility rules. You are eligible to file as a qualifying widow(er) with dependent child if you meet all of the following tests.

- You were entitled to file a joint return with your spouse for the year your spouse died. It does not matter whether you actually filed a joint return.
- You did not remarry before the end of the tax year for which you are filing the return.

- You have a child, stepchild, adopted child, or foster child for whom you can claim an exemption.
- 4) You paid more than half of the cost of keeping up a home that is the main home for you and that child for the entire year, except for temporary absences. See Temporary absences and Keeping Up a Home, discussed earlier, under Head of Household.



As mentioned earlier, this filing status is only available for 2 years following the year of death of your spouse.

Example. John Reed's wife died in 1996. John has not remarried. He has continued during 1997 and 1998 to keep up a home for himself and his child for whom he can claim an exemption. For 1996 he was entitled to file a joint return for himself and his deceased wife. For 1997 and 1998 he can file as a qualifying widower with a dependent child. After 1998 he can file as head of household if he qualifies.

Death or birth. You may be eligible to file as a qualifying widow(er) with dependent child if the child who qualifies you for this filing status is born or dies during the year. You must have provided more than half of the cost of keeping up a home that was the child's main home during the entire part of the year he or she was alive.

Exemptions

Exemptions reduce your taxable income. Generally, you can deduct \$2,700 for each exemption you claim in 1998. If you are entitled to two exemptions for 1998, you would deduct $$5,400 ($2,700 \times 2)$. But you may lose the benefit of part or all of your exemptions if you have a high adjusted gross income. See *Phaseout of Exemptions*, later.

There are two types of exemptions: personal exemptions and exemptions for dependents. While these are both worth the same amount, different rules, discussed later, apply to each type.

You usually can claim exemptions for yourself, your spouse, and each person you can claim as a dependent. If you are entitled to claim an exemption for a dependent (such as your child), that dependent cannot claim a personal exemption on his or her own tax return.

How to claim exemptions. How you claim an exemption on your tax return depends on which form you file.

Form 1040EZ filers. If you file Form 1040EZ, the exemption amount is combined with the standard deduction and entered on line 5.

Form 1040A filers. If you file Form 1040A, complete lines 6a through 6d. Follow the Form 1040A instructions. The total number of exemptions you can claim is the total in the box on line 6d. Also complete line 23 by multiplying the number in the box on line 6d by \$2,700.

Form 1040 filers. If you file Form 1040, complete lines 6a through 6d. Follow the Form 1040 instructions. On line 38, multiply the total exemptions shown in the box on line 6d by \$2,700 and enter the result. If your adjusted gross income is \$93,400 or more, see Phaseout of Exemptions, later.

U.S. citizen or resident. If you are a U.S. citizen or resident, or a resident of Canada or Mexico, you may qualify for any of the exemptions discussed here.

Nonresident aliens. Generally, if you are a nonresident alien (other than a resident of Canada or Mexico, or certain residents of India, Japan, or Korea), you can qualify for only one personal exemption for yourself. You cannot claim exemptions for a spouse or dependents.

These restrictions do not apply if you are a nonresident alien married to a citizen or resident of the United States and have chosen to be treated as a resident of the United States.

For information on exemptions if you are a nonresident alien, see chapter 5 in Publication 519.

Dual-status taxpayers. If you have been both a nonresident alien and a resident alien in the same tax year, you should get Publication 519 for information on determining your exemptions.

Personal Exemptions

You are generally allowed one exemption for yourself and, if you are married, one exemption for your spouse. These are called personal exemptions.

Your Own Exemption

You can take one exemption for yourself unless you can be claimed as a dependent by another taxpayer.

Single persons. If another taxpayer is entitled to claim you as a dependent, you cannot take an exemption for yourself. This is true even if the other taxpayer does not actually claim your exemption.

Married persons. If you file a joint return, you can take your own exemption. If you file a separate return, you can take your own exemption only if another taxpayer is not entitled to claim you as a dependent.

Your Spouse's Exemption

Your spouse is never considered your dependent. You may be able to take one exemption for your spouse only because you are married.

Joint return. On a joint return, you can claim one exemption for yourself and one for your spouse.

If your spouse had **any gross income**, you can claim his or her exemption only if you file a joint return.

Separate return. If you file a separate return, you can claim the exemption for your spouse only if your spouse had *no gross income* and was not the dependent of another tax-payer. This is true even if the other tax-payer does not actually claim your spouse's exemption. This is also true if your spouse is a nonresident alien.

Death of spouse. If your spouse died during the year, you can generally claim your spouse's exemption under the rules just explained in *Joint return* and *Separate return*.

If you remarried during the year, you cannot take an exemption for your deceased spouse.

If you are a surviving spouse without gross income and you remarry, you can be claimed as an exemption on both the final separate return of your deceased spouse and the separate return of your new spouse whom you married in the same year. If you file a joint return with your new spouse, you can be claimed as an exemption only on that return.

Divorced or separated spouse. If you obtained a final decree of divorce or separate maintenance by the end of the year, you cannot take your former spouse's exemption. This rule applies even if you provided all of your former spouse's support.

Exemptions for Dependents

You are allowed one exemption for each person you can claim as a dependent.

You can claim an exemption for a person if *all five* of the exemption tests, discussed later, are met. You can take an exemption for

your dependent even if your dependent files a return. But that dependent cannot claim his or her personal exemption if you are entitled to do so. However, see *Joint Return Test*, later

Child tax credit. Beginning in 1998, you may be entitled to a child tax credit for each of your qualifying children for whom you can claim an exemption. For more information, see the instructions in your tax forms package.

Child born alive. If your child was born alive during the year, and the exemption tests are met, you can take the full exemption. This is true even if the child lived only for a moment. Whether your child was born alive depends on state or local law. There must be proof of a live birth shown by an official document, such as a birth certificate.

Stillborn child. You cannot claim an exemption for a stillborn child.

Death of dependent. If your dependent died during the year and otherwise met the exemption tests, you can take an exemption for your dependent.

Example. Your dependent mother died on January 15. The five exemption tests are met. You can take a full exemption for her on your return.

Housekeepers, maids, or servants. If these people work for you, you cannot claim exemptions for them.

Exemption Tests

The following five tests must be met for you to claim an exemption for a dependent:

- 1. Member of Household or Relationship Test,
- 2. Citizenship Test,
- 3. Joint Return Test,
- 4. Gross Income Test, and
- 5. Support Test.

1. Member of Household or Relationship Test

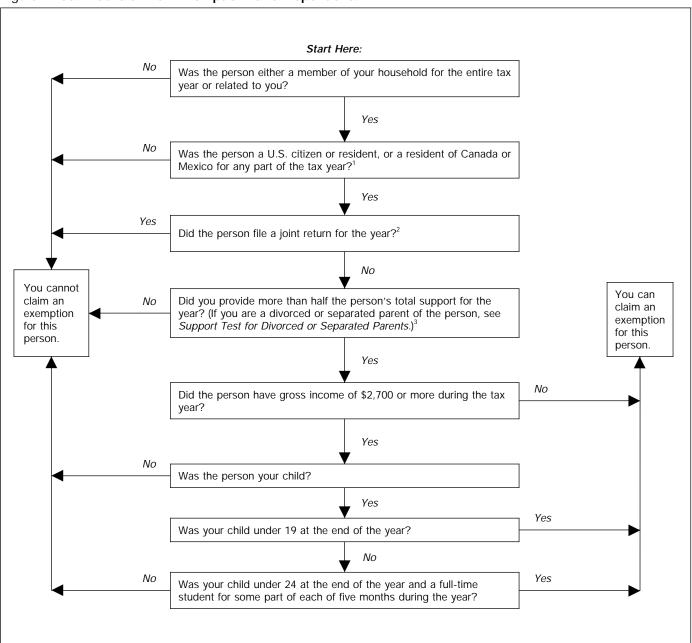
To meet this test, a person must live with you for the entire year as a member of your household or be related to you. If at any time during the year the person was your spouse, that person cannot be your dependent. However, see *Personal Exemptions*, earlier.

Temporary absences. A person lives with you as a member of your household even if either (or both) of you are temporarily absent due to special circumstances. Temporary absences due to special circumstances include absences because of illness, education, business, vacation, and military service.

If the person is placed in a nursing home for an indefinite period of time to receive constant medical care, the absence is considered temporary.

Death or birth. A person who died during the year, but was a member of your household until death, will meet the member of household test. The same is true for a child who was born during the year and was a member of your household for the rest of the year. The test is also met if a child would have been a member except for any required hospital stay following birth.

Figure A. Can You Claim an Exemption for a Dependent?



¹If the person was your legally adopted child and lived in your home as a member of your household for the entire tax year, answer "yes" to this question.

Test not met. A person does not meet the member of household test if at any time during your tax year the relationship between you and that person violates local law.

Relatives not living with you. A person related to you in any of the following ways does not have to live with you for the entire year as a member of your household to meet this test.

- Your child, grandchild, great grandchild, etc. (a legally adopted child is considered your child).
- · Your stepchild.
- Your brother, sister, half brother, half sister, stepbrother, or stepsister.

- Your parent, grandparent, or other direct ancestor, but not foster parent.
- · Your stepfather or stepmother.
- A brother or sister of your father or mother.
- A son or daughter of your brother or sister.
- Your father-in-law, mother-in-law, son-inlaw, daughter-in-law, brother-in-law, or sister-in-law.

Any of these relationships that were established by marriage are not ended by death or divorce.

Adoption. Before legal adoption, a child is considered to be your child if he or she was placed with you for adoption by an authorized agency. Also, the child must have been a member of your household. If the child was not placed with you by an authorized agency, the child will meet this test only if he or she was a member of your household for your entire tax year.

Foster child. A foster child must live with you as a member of your household for the entire year to qualify as your dependent. For this test, a foster child is one who is in your care that you care for as your own child. It does not matter how the child became a member of the household.

²If neither the person nor the person's spouse is required to file a return, but they file a joint return only to claim a refund of tax withheld, answer "no" to this question.

³Answer "yes" to this question if you meet the multiple support requirements under *Multiple Support Agreement*.

Cousin. You can claim an exemption for your cousin only if he or she lives with you as a member of your household for the entire year. A cousin is a descendant of a brother or sister of your father or mother and does not qualify under the relationship test.

Joint return. If you file a joint return, you do not need to show that a person is related to both you and your spouse. You also do not need to show that a person is related to the spouse who provides support.

For example, your spouse's uncle who receives more than half of his support from you may be your dependent, even though he does not live with you. However, if you and your spouse file **separate returns**, your spouse's uncle can be your dependent only if he is a member of your household and lives with you for your entire tax year.

2. Citizenship Test

To meet the citizenship test, a person must be a U.S. citizen or resident, or a resident of Canada or Mexico, for some part of the calendar year in which your tax year begins.

Children's place of residence. Children usually are citizens or residents of the country of their parents.

If you were a U.S. citizen when your child was born, the child may be a U.S. citizen although the other parent was a nonresident alien and the child was born in a foreign country. If so, and the other exemption tests are met, you can take the exemption. It does not matter if the child lives abroad with the nonresident alien parent.

If you are a U.S. citizen who has legally adopted a child who is not a U.S. citizen or resident, and the other exemption tests are met, you can take the exemption if your home is the child's main home and the child is a member of your household for your entire tax year.

Foreign students' place of residence. Foreign students brought to this country under a qualified international education exchange program and placed in American homes for a temporary period generally are not U.S. residents and do not meet the citizenship test. You cannot claim an exemption for them. However, if you provided a home for a foreign student, you may be able to take a charitable contribution deduction. See Expenses Paid for Student Living With You in Publication 526, Charitable Contributions.

3. Joint Return Test

Even if the other exemption tests are met, you are generally not allowed an exemption for your dependent if he or she files a joint return.

Example. You supported your daughter for the entire year while her husband was in the Armed Forces. The couple files a joint return. Even though all the other tests are met, you cannot take an exemption for your daughter.

Exception. The joint return test does not apply if a joint return is filed by the dependent and his or her spouse merely as a claim for refund and no tax liability would exist for either spouse on the basis of separate returns.

Example. Your son and his wife each had less than \$2,000 of wages and no unearned income. Neither is required to file a tax return.

Taxes were taken out of their pay, so they filed a joint return to get a refund. You are allowed to take exemptions for your son and daughter-in-law if the other exemption tests are met.

4. Gross Income Test

Generally, you cannot take an exemption for a dependent if that person had gross income of \$2,700 or more for the year. This test does not apply if the person is your child and is either under age 19, or a student under age 24, as discussed later.

If you file on a fiscal year basis, the gross income test applies to the calendar year in which your fiscal year begins.

Gross income defined. All income in the form of money, property, and services that is not exempt from tax is gross income.

In a manufacturing, merchandising, or mining business, gross income is the total net sales minus the cost of goods sold, plus any miscellaneous income from the business.

Gross receipts from rental property are gross income. Do not deduct taxes, repairs, etc., to determine the gross income from rental property.

Gross income includes a partner's share of the gross (not a share of the net) partner-ship income.

Gross income also includes all unemployment compensation and certain scholarship and fellowship grants. Scholarships received by degree candidates that are used for tuition, fees, supplies, books, and equipment required for particular courses are not included in gross income. For more information, see Publication 520.

Tax-exempt income, such as certain social security payments, is not included in gross income.

Disabled dependents. For this gross income test, gross income does not include income received by a permanently and totally disabled individual at a sheltered workshop. The availability of medical care must be the main reason the individual is at the workshop. Also, the income must come solely from activities at the workshop that are incident to this medical care. A sheltered workshop is a school operated by certain tax-exempt organizations, or by a state, a U.S. possession, a political subdivision of a state or possession, the United States, or the District of Columbia, that provides special instruction or training designed to alleviate the disability of the individual.

Child defined. For purposes of the gross income test, your child is your son, stepson, daughter, stepdaughter, a legally adopted child, or a child who was placed with you by an authorized placement agency for your legal adoption. A foster child who was a member of your household for your entire tax year is also considered your child.

Child under age 19. If your child is under 19 at the end of the year, the gross income test does not apply. Your child can have any amount of income and you can still claim an exemption if the other exemption tests, including the support test, are met.

Example. Marie, 18, earned \$3,000. Her father provided more than half her support. He can claim an exemption for her because the gross income test does not apply and the other exemption tests were met.

Student under age 24. If your child is a student, the gross income test does not apply if the child is under age 24 at the end of the calendar year. The other exemption tests must still be met.

Student defined. To qualify as a student, your child must be, during some part of each of 5 calendar months during the calendar year (not necessarily consecutive):

- A full-time student at a school that has a regular teaching staff, course of study, and regularly enrolled body of students in attendance, or
- A student taking a full-time, on-farm training course given by a school described in (1) above or a state, county, or local government.

Full-time student defined. A full-time student is a person who is enrolled for the number of hours or courses the school considers to be full-time attendance.

School defined. The term "school" includes elementary schools, junior and senior high schools, colleges, universities, and technical, trade, and mechanical schools. It does **not** include on-the-job training courses, correspondence schools, and night schools.

Example. James, 22, attends college as a full-time student. During the summer, James earned \$3,000. If the other exemption tests are met, his parents can take the exemption for James.

Vocational high school students. People who work on "co-op" jobs in private industry as a part of the school's prescribed course of classroom and practical training are considered full-time students.

Night school. Your child is not a full-time student while attending school only at night. However, full-time attendance at a school can include some attendance at night as part of a full-time course of study.

5. Support Test

You must provide more than half of a person's total support during the calendar year to meet the support test. You figure whether you have provided more than half by comparing the amount you contributed to the person's support with the entire amount of support the person received from all sources. This amount includes the person's own funds used for support. You cannot include in your contribution any part of your child's support that is paid for by the child with the child's own wages, even if you pay the wages. See *Total Support* and *Table 5*, later.

A person's own funds are not support unless they are actually spent for support.

Example. Your mother received \$2,400 in social security benefits and \$300 in interest. She paid \$2,000 for lodging and \$400 for recreation.

Even though your mother received a total of \$2,700, she spent only \$2,400 for her own support. If you spent more than \$2,400 for her support and no other support was received, you have provided more than half of her support.

Year support is provided. The year you provide the support is the year you pay for it, even if you do so with borrowed money that you repay in a later year.

If you use a fiscal year to report your income, you must provide more than half of the

Table 5. Worksheet for Determining Support

| 1) Did the person you supported receive any income, such as wages, interest, dividends, pensions, rents, | |
|--|--|
| social security, or welfare? (If yes, complete lines 2, 3, 4, and 5. If no, go to line 6.) | ☐ Yes ☐ M |
| 2) Total income received | \$ |
| 3) Amount of income used for support | \$ |
| 4) Amount of income used for other purposes | \$ |
| 5) Amount of income saved | \$ |
| (The total of lines 3, 4, and 5 should equal line 2) | |
| Expenses for Entire Household (where the person you supported lived) | |
| 6) Lodging (Complete item a or b) | |
| a) Rent paid | \$ |
| b) If not rented, show fair rental value of home. If the person you supported owned the home, include this amount in line 20. | \$ |
| 7) Food | \$ |
| 8) Utilities (heat, light, water, etc. not included in line 6a or 6b) | \$ |
| 9) Repairs (not included in line 6a or 6b) | \$ |
| 10) Other. Do not include expenses of maintaining home, such as mortgage interest, real estate taxes, and insurance. | \$ |
| | |
| 11) Total household expenses (Add lines 6 through 10) | \$ |
| | \$ |
| 12) Total number of persons who lived in household | \$ |
| 12) Total number of persons who lived in household Expenses for the Person You Supported | \$ |
| 12) Total number of persons who lived in household Expenses for the Person You Supported 13) Each person's part of household expenses (line 11 divided by line 12) | |
| 12) Total number of persons who lived in household Expenses for the Person You Supported 13) Each person's part of household expenses (line 11 divided by line 12) 14) Clothing | \$ |
| 12) Total number of persons who lived in household Expenses for the Person You Supported 13) Each person's part of household expenses (line 11 divided by line 12) 14) Clothing 15) Education | \$ |
| 12) Total number of persons who lived in household Expenses for the Person You Supported 13) Each person's part of household expenses (line 11 divided by line 12) 14) Clothing 15) Education 16) Medical, dental | \$ \$ \$ |
| 12) Total number of persons who lived in household Expenses for the Person You Supported 13) Each person's part of household expenses (line 11 divided by line 12) 14) Clothing 15) Education 16) Medical, dental 17) Travel, recreation | \$ \$ \$ \$ |
| 12) Total number of persons who lived in household Expenses for the Person You Supported 13) Each person's part of household expenses (line 11 divided by line 12) 14) Clothing 15) Education 16) Medical, dental 17) Travel, recreation | \$ \$ \$ \$ |
| 12) Total number of persons who lived in household Expenses for the Person You Supported 13) Each person's part of household expenses (line 11 divided by line 12) 14) Clothing 15) Education 16) Medical, dental 17) Travel, recreation 18) Other (specify) | \$ \$ \$ \$ |
| Total number of persons who lived in household Expenses for the Person You Supported 13) Each person's part of household expenses (line 11 divided by line 12) 14) Clothing 15) Education 16) Medical, dental 17) Travel, recreation 18) Other (specify) 19) Total cost of support for the year (Add lines 13 through 18) | \$ \$ \$ \$ \$ \$ \$ |
| 12) Total number of persons who lived in household Expenses for the Person You Supported 13) Each person's part of household expenses (line 11 divided by line 12) 14) Clothing 15) Education 16) Medical, dental 17) Travel, recreation 18) Other (specify) 19) Total cost of support for the year (Add lines 13 through 18) Did You Provide More Than Half? | \$ \$ \$ \$ \$ \$ \$ |
| 12) Total number of persons who lived in household Expenses for the Person You Supported 13) Each person's part of household expenses (line 11 divided by line 12) 14) Clothing 15) Education 16) Medical, dental 17) Travel, recreation 18) Other (specify) 19) Total cost of support for the year (Add lines 13 through 18) Did You Provide More Than Half? 20) Amount the person provided for own support (line 3, plus line 6b if the person you supported owned the home) | \$ \$ \$ \$ \$ \$ \$ \$ \$ \$ |
| 21) Amount others provided for the person's support. Include amounts provided by state, local, and other | \$ \$ \$ \$ \$ \$ \$ \$ \$ \$ \$ \$ \$ \$ \$ \$ \$ |

dependent's support for the calendar year in which your fiscal year begins.

Armed Forces dependency allotments. The part of the allotment contributed by the government and the part taken out of your military pay are both considered provided by you in figuring whether you provide more than half of the support. If your allotment is used to support persons other than those you name, you can take the exemptions for them if they otherwise qualify.

Example. You are in the Armed Forces. You authorize an allotment for your widowed mother that she uses to support herself and your sister. If the allotment provides more than half of their support, you can take an exemption for each of them, if they otherwise qualify, even though you authorize the allotment only for your mother.

Tax-exempt military quarters allowances. These allowances are treated the same way as dependency allotments in figuring support. The allotment of pay and the tax-exempt basic allowance for quarters are both considered as provided by you for support.

Tax-exempt income. In figuring a person's total support, include tax-exempt income, savings, and borrowed amounts used to support that person. Tax-exempt income includes certain social security benefits, welfare benefits, nontaxable life insurance proceeds, Armed Forces family allotments, nontaxable pensions, and tax-exempt interest.

Example 1. You provide \$4,000 toward your mother's support during the year. She has earned income of \$600, nontaxable social security benefit payments of \$4,800, and tax-exempt interest of \$200. She uses all these for her support. You cannot claim an exemption for your mother because the \$4,000 you provide is not more than half of her total support of \$9,600.

Example 2. Your daughter takes out a student loan of \$2,500 and uses it to pay her college tuition. She is personally responsible for the loan. You provide \$2,000 toward her total support. You cannot claim an exemption for your daughter because you provide less than half of her support.

Social security benefit payments. If a husband and wife each receive payments that are paid by one check made out to both of them, half of the total paid is considered to be for the support of each spouse, unless they can show otherwise.

If a child receives social security benefits and uses them toward his or her own support, the payments are considered as provided by the child.

Support provided by the state (welfare, food stamps, housing, etc.). Benefits provided by the state to a needy person generally are considered to be used for support. However, payments based on the needs of the recipient will not be considered as used entirely for that person's support if it is shown that part of the payments were not used for that purpose.

Foster care payments. Payments you receive for a foster child from a child placement agency are considered support provided by the agency. Similarly, payments from a state or county for foster care are considered support provided by the state or county.

Home for the aged. If you make a lump-sum advance payment to a home for the aged to take care of your relative for life and the payment is based on that person's life expectancy, the amount of your support each year is the lump-sum payment divided by the relative's life expectancy. Your support also includes any other amounts that you provided during the year.

Total Support

To figure if you provided more than half of the support of a person, you must first determine the total support provided for that person. Total support includes amounts spent to provide food, lodging, clothing, education, medical and dental care, recreation, transportation, and similar necessities.

Generally, the amount of an item of support is the amount of the expense incurred in providing that item. Expenses that are not directly related to any one member of a household, such as the cost of food for the household, must be divided among the members of the household. For lodging, the amount of support is the fair rental value of the lodging.

Example 1. Grace Brown, mother of Mary Miller, lives with Frank and Mary Miller and their two children. Grace gets a fully taxable pension of \$1,500, which she spends for clothing and recreation. Grace has no other income. Frank and Mary's total food expense for the household is \$5,000. They pay Grace's medical and drug expenses of \$300. The fair rental value of the lodging provided for Grace is \$960 a year, based on the cost of similar rooming facilities. Figure Grace's total support as follows:

| Fair rental value of lodging | \$ 960 |
|--------------------------------|---------|
| Clothing and recreation | 1,500 |
| Medical expenses | 300 |
| Share of food (1/5 of \$5,000) | 1,000 |
| Total support | \$3,760 |

Because the support Frank and Mary provide (\$960 lodging + \$300 medical expenses + \$1,000 food = \$2,260) is more than half of Grace's \$3,760 total support, and Grace meets the other exemption tests, they can claim an exemption for her.

Example 2. Your parents live with you, your spouse, and your two children in a house you own. The fair rental value of your parents' share of the lodging is \$2,000 a year, which includes furnishings and utilities. Your father receives a nontaxable pension of \$4,200, which he spends equally between your mother and himself for items of support such as clothing, transportation, and recreation. Your total food expense for the household is \$6,000. Your heat and utility bills amount to \$1,200. Your mother has hospital and medical expenses of \$600, which you pay during the year. Figure your parents' total support as follows:

| | Support pro- | |
|---------------------------------|----------------|---------|
| | vided | |
| | <u>Father</u> | Mother |
| Fair rental value of lodging | \$1,000 | \$1,000 |
| Pension spent for their support | 2,100 | 2,100 |
| Share of food (1/6 of \$6,000) | 1,000 | 1,000 |
| Medical expenses for mother | | 600 |
| Parents' total support | <u>\$4,100</u> | \$4,700 |
| | | |

You must apply the support test separately to each parent. You provide \$2,000 (\$1,000 lodging, \$1,000 food) of your father's total support of \$4,100 — less than half. You provide \$2,600 to your mother (\$1,000 lodging, \$1,000 food, \$600 medical) — more than half of her total support of \$4,700. You meet the support test for your mother, but not your father. Heat and utility costs are included in the fair rental value of the lodging, so these are not considered separately.

Lodging defined. Lodging is the fair rental value of the room, apartment, or house in which the person lives. It includes a reasonable allowance for the use of furniture and appliances, and for heat and other utilities.

Fair rental value defined. This is the amount you could reasonably expect to receive from a stranger for the same kind of lodging. It is used in place of rent or taxes, interest, depreciation, paint, insurance, utilities, cost of furniture and appliances, etc. In some cases, fair rental value may be equal to the rent paid.

If you are considered to provide the total lodging, determine the fair rental value of the room the person uses, or a share of the fair rental value of the entire dwelling if the person has use of your entire home. If you do not provide the total lodging, the total fair rental value must be divided depending on how much of the total lodging you provide. If you provide only a part and the person supplies the rest, the fair rental value must be divided between both of you according to the amount each provides.

Example. Your parents live rent free in a house you own. It has a fair rental value of \$5,400 a year furnished, which includes a fair rental value of \$3,600 for the house and \$1,800 for the furniture. This does not include heat and utilities. The house is completely furnished with furniture belonging to your parents. You pay \$600 for their utility bills. Utilities are not usually included in rent for houses in the area where your parents live. Therefore, you consider the total fair rental value of the lodging to be \$6,000 (\$3,600 fair rental value of the unfurnished house, \$1,800 allowance for the furnishings provided by your parents, and \$600 cost of utilities) of which you are considered to provide \$4,200 (\$3,600

Person living in his or her own home. The total fair rental value of a person's home that he or she owns is considered support contributed by that person.

If you help to keep up the home by paying interest on the mortgage, real estate taxes, fire insurance premiums, ordinary repairs, or other items directly related to the home, or give someone cash to pay those expenses, reduce the total fair rental value of the home by those amounts in figuring that person's own contribution.

Example. You provide \$6,000 cash for your father's support during the year. He lives in his own home, which has a fair rental value

of \$6,600 a year. He uses \$800 of the money you give him to pay his real estate taxes. Your father's contribution for his own lodging is \$5,800 (\$6,600 – \$800 for taxes).

Living with someone rent free. If you live with a person rent free in his or her home, you must reduce the amount you provide for support by the fair rental value of lodging he or she provides you.

Property. Property provided as support is measured by its fair market value. Fair market value is the price that property would sell for on the open market. It is the price that would be agreed upon between a willing buyer and a willing seller, with neither being required to act, and both having reasonable knowledge of the relevant facts.

Capital expenses. Capital items, such as furniture, appliances, and cars, that are bought for a person during the year can be included in total support under certain circumstances.

The following examples show when a capital item is or is not support.

Example 1. You buy a \$200 power lawn mower for your 13-year-old child. The child is given the duty of keeping the lawn trimmed. Because a lawn mower is ordinarily an item you buy for personal and family reasons that benefits all members of the household, you cannot include the cost of the lawn mower in the support of your child.

Example 2. You buy a \$150 television set as a birthday present for your 12-year-old child. The television set is placed in your child's bedroom. You include the cost of the television set in the support of your child.

Example 3. You pay \$5,000 for a car and register it in your name. You and your 17-year-old daughter use the car equally. Because you own the car and do not give it to your daughter but merely let her use it, you cannot include the cost of the car in your daughter's total support. However, you can include in your daughter's support your out-of-pocket expenses of operating the car for her benefit.

Example 4. Your 17-year-old son, using personal funds, buys a car for \$4,500. You provide all the rest of your son's support — \$4,000. Since the car is bought and owned by your son, the car's fair market value (\$4,500) must be included in his support. The \$4,000 support you provide is less than half of his total support of \$8,500. You cannot claim an exemption for your son.

Medical insurance premiums. Medical insurance premiums you pay, including premiums for supplementary Medicare coverage, are included in the total support you provide.

Medical insurance benefits. Medical insurance benefits, including basic and supplementary Medicare benefits, are not part of support.

Tuition payments and allowances under the GI Bill. Amounts veterans receive under the GI Bill for tuition payments and allowances while they attend school are included in total support.

Example. During the year, your son receives \$2,200 from the government under the GI Bill. He uses this amount for his education. You provide the rest of his support — \$2,000.

Because GI benefits are included in total support, your son is not your dependent.

Other support items. Other items may be considered as support depending on the facts in each case. For example, if you pay someone to provide child care or disabled dependent care, you can include these payments as support, even if you claim a credit for them. For information on the credit, see Publication 503, *Child and Dependent Care Expenses*.

Do Not Include in Total Support

The following items are not included in total support.

- Federal, state, and local income taxes paid by persons from their own income.
- Social security and Medicare taxes paid by persons from their own income.
- 3) Life insurance premiums.
- 4) Funeral expenses.
- Scholarships received by your child if your child is a full-time student.
- Survivors' and Dependents' Educational Assistance payments used for the support of the child who receives them.

Multiple Support Agreement

Sometimes no one provides more than half of the support of a person. Instead, two or more persons, each of whom would be able to take the exemption but for the support test, together provide more than half of the person's support.

When this happens, you can agree that any one of you who individually provides more than 10% of the person's support, but *only one*, can claim an exemption for that person. Each of the others must sign a written statement agreeing not to claim the exemption for that year. The statements must be filed with the income tax return of the person who claims the exemption. Form 2120, *Multiple Support Declaration*, is used for this purpose.

Example 1. You, your sister, and your two brothers provide the entire support of your mother for the year. You provide 45%, your sister 35%, and your two brothers each provide 10%. Either you or your sister can claim an exemption for your mother. The other must sign a Form 2120 or a similar statement agreeing not to take an exemption for her. Because neither brother provides more than 10% of the support, neither can take the exemption. Your brothers do not have to sign a Form 2120 or the written statement.

Example 2. You and your brother each provide 20% of your mother's support for the year. The remaining 60% of her support is provided equally by two persons who are not related to her. She does not live with them. Because more than half of her support is provided by persons who cannot claim an exemption for her, no one can take the exemption.

Example 3. Your father lives with you and receives 25% of his support from social security, 40% from you, 24% from his brother, and 11% from a friend. Either you or your uncle can take the exemption for your father.

A Form 2120 or a similar statement from the one not taking the exemption must be attached to the return of the one who takes the exemption.

Support Test for Divorced or Separated Parents

The support test for a child of divorced or separated parents is based on special rules that apply only if:

- The parents are divorced or legally separated under a decree of divorce or separate maintenance, or separated under a written separation agreement, or lived apart at all times during the last 6 months of the calendar year,
- One or both parents provide more than half of the child's total support for the calendar year, and
- One or both parents have custody of the child for more than half of the calendar year.

"Child" is defined earlier under Gross Income Test.

This discussion does not apply if the support of the child is determined under a multiple support agreement, discussed earlier.

Custodial parent. The parent who has custody of the child for the greater part of the year (the custodial parent) is generally treated as the parent who provides more than half of the child's support. It does not matter whether the custodial parent actually provided more than half of the support.

Custody. Custody is usually determined by the terms of the most recent decree of divorce or separate maintenance, or a later custody decree. If there is no decree, use the written separation agreement. If neither a decree nor agreement establishes custody, then the parent who has the physical custody of the child for the greater part of the year is considered to have custody of the child. This also applies if the validity of a decree or agreement awarding custody is uncertain because of legal proceedings pending on the last day of the calendar year.

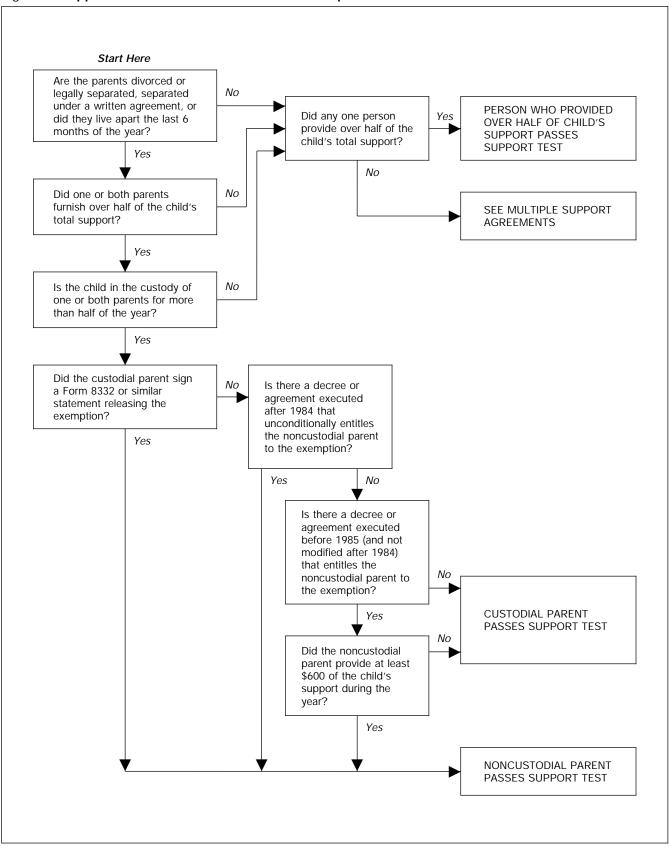
If the parents are divorced or separated during the year and had joint custody of the child before the separation, the parent who has custody for the greater part of the rest of the year is considered to have custody of the child for the tax year.

Example 1. Under the terms of your divorce, you have custody of your child for 10 months of the year. Your former spouse has custody for the other 2 months. You and your former spouse provide the child's total support. You are considered to have provided more than half of the support of the child. However, see *Noncustodial parent*, later.

Example 2. You and your former spouse provided your child's total support for 1998. You had custody of your child under your 1993 divorce decree, but on August 31, 1998, a new custody decree granted custody to your former spouse. Because you had custody for the greater part of the year, you are considered to have provided more than half of your child's support.

Noncustodial parent. The noncustodial parent is the parent who has custody of the child for the shorter part of the year or who does not have custody at all. The noncustodial

Figure B. Support Test for Children of Divorced or Separated Parents



parent will be treated as providing more than half of the child's support if:

- The custodial parent signs a written declaration that he or she will not claim the exemption for the child, and the noncustodial parent attaches this written declaration to his or her return,
- A decree or agreement went into effect after 1984 and states the noncustodial parent can claim the child as a dependent without regard to any condition, such as payment of support, or
- 3) A decree or agreement executed before 1985 provides that the noncustodial parent is entitled to the exemption, and he or she provides at least \$600 for the child's support during the year, unless the pre-1985 decree or agreement is modified after 1984 to specify that this provision will not apply.

Example. Under the terms of your 1983 divorce decree, your former spouse has custody of your child. The decree specifically states that you are entitled to the exemption. You provide at least \$600 in child support during the calendar year. You are considered to have provided more than half of the child's support.

Written declaration. The custodial parent should use Form 8332, Release of Claim to Exemption for Child of Divorced or Separated Parents, or a similar statement, to make the written declaration to release the exemption to the noncustodial parent. The noncustodial parent must attach the form or statement to his or her tax return.

The exemption can be released for a single year, for a number of specified years (for example, alternate years), or for all future years, as specified in the declaration. If the exemption is released for more than one year, the original release must be attached to the return of the noncustodial parent for the first year, and a copy of the release must be attached to the return for each succeeding taxable year for which the noncustodial parent claims the exemption.

Divorce decree or separation agreement. If your divorce decree or separation agreement went into effect after 1984 and it states you can claim the child as your dependent without regard to any condition, such as payment of support, you can attach a copy of the following pages from the decree or agreement instead of Form 8332.

- Cover page (write the other parent's social security number on this page).
- The page that states you can claim the child as your dependent.
- 3) Signature page with the other parent's signature and the date of the agreement.

If your divorce decree or separation agreement went into effect after 1984 and it states that you can claim the child as your dependent if you meet certain conditions, you must attach to your return Form 8332 or a similar statement from the custodial parent releasing the exemption.

Child support. All child support payments actually received from the noncustodial parent are considered used for the support of the child.

Table 6. Deduction for Exemptions Worksheet



| 1. | Is the amount on Form 1040, line 33, more than the amount shown on line 4 below for your filing status? No. Stop. Multiply \$2,700 by the total number of exemptions claimed on Form 1040, line 6d, and enter the result on line 38. Yes. Complete the worksheet below to figure your deduction for exemptions. |
|----|---|
| 2. | Multiply \$2,700 by the total number of exemptions claimed on Form 1040, line 6d |
| 3. | Enter the amount from Form 1040, line 33 3 |
| 4. | Enter the amount shown below for your filing status: • Married filing separately, enter \$93,400 • Single, enter \$124,500 • Head of household, enter \$155,650 • Married filing jointly or Qualifying widow(er), enter \$186,800 |
| 5. | Subtract line 4 from line 3. If zero or less, stop here ; enter the amount from line 2 above on Form 1040, line 38 |
| 6. | Divide line 5 by \$2,500 (\$1,250 if married filing separately). If the result is not a whole number, round it UP to the next higher whole number 6 |
| 7. | Multiply line 6 by 2% (.02), and enter the result as a decimal amount |
| 8. | Multiply line 2 by line 7 |
| 9. | Deduction for exemptions. Subtract line 8 from line 2. Enter the result here and on Form 1040, line 38 |

Example. The noncustodial parent provides \$1,200 for the child's support. This amount is considered support provided by the noncustodial parent even if the \$1,200 was actually spent on things other than support.

Paid in a later year. If you fail to pay child support in the year it is due, but pay it in a later year, any payment of the overdue amount is not child support either for the year it was due or for the year in which it is paid. It is payment of an amount owed to the custodial parent, but it is not child support provided by you.

Example. You owed but failed to pay child support last year. This year, you pay all of the amount owed from last year and the full amount due for this year. Your payment of this year's child support counts as child support for this year, but the payment of the amount owed from last year does not count as child support either for this year or for last year.

Third-party support. Support provided by a third party for a divorced or separated parent is not included as support provided by that parent. However, see *Remarried parent*, below.

Example. You are divorced. During the entire year you and your child live with your mother in a house she owns. The fair rental value of the lodging provided by your mother for your child is \$3,000. The home provided by your mother is not included in the amount of support you provide.

Remarried parent. If you remarry, the support provided by your new spouse is treated as provided by you.

Example. You have two children from a former marriage who live with you. You have remarried and are living in a home owned by your new spouse. The fair rental value of the home provided to the children by your new spouse is treated as provided by you.

Home jointly owned. If you and your former spouse have the right to use and live in the home, each of you is considered to provide half of your child's lodging. However, if the divorce decree gives only you the right to use and live in the home, you are considered to provide your child's entire lodging. It does not matter if the legal title to the home remains in the names of both parents.

Phaseout of Exemptions

The amount you can claim as a deduction for exemptions is phased out once your adjusted gross income (AGI) goes above a certain level for your filing status. These levels are as follows:

| | AGI Level |
|---------------------------|-------------------------|
| | Which Reduces |
| Filing Status | Exemption Amount |
| Married filing separately | \$ 93,400 |
| Single | 124,500 |
| Head of household | 155,650 |
| Married filing jointly | |
| Qualifying widow(er) | 186,800 |
| | |

You must reduce the dollar amount of your exemptions by 2% for each \$2,500, or part of \$2,500, (\$1,250 if you are married filing separately), that your AGI exceeds the

amount shown above for your filing status. If your AGI exceeds the amount shown earlier by more than \$122,500 (\$61,250 if married filing separately), the amount of your deduction for exemptions is reduced to zero.

If your AGI exceeds the level for your filing status, use Table 6 to figure the amount of your deduction for exemptions.

Social Security **Numbers for Dependents**

You must list the social security number (SSN) of any person for whom you claim an exemption in column (2) of line 6c of your Form 1040 or Form 1040A.



If you do not list the dependent's SSN when required or if you list an incorrect SSN, the exemption may be dis-

Note. If your dependent does not have and cannot get an SSN, you must list the individual taxpayer identification number (ITIN) or adoption taxpayer identification number (ATIN) instead of an SSN. See Taxpayer identification numbers for aliens, or Taxpayer identification number for adoptees, later.

No social security number. If a person for whom you expect to claim an exemption on your return does not have an SSN, either you or that person should apply for an SSN as soon as possible by filing Form SS-5, Application for a Social Security Card, with the Social Security Administration (SSA). Information about applying for an SSN and Form SS-5 is available at your local SSA office.

It usually takes about 2 weeks to get an SSN. If you do not have a required SSN by the filing due date, you can file Form 4868 for an extension of time to file.

Born and died in 1998. If your child was born and died in 1998, and you do not have an SSN for the child, you may attach a copy of the child's birth certificate instead. If you do, enter "DIED" in column 2 of line 6c of your Form 1040 or Form 1040A.

Taxpayer identification numbers for aliens. If your dependent is a resident or nonresident alien who does not have and is not eligible to get an SSN, the IRS will issue your dependent an individual taxpayer identification number (ITIN) instead of an SSN. Write the number in column (2) of line 6c of your Form 1040 or Form 1040A. To apply for an ITIN, use Form W-7, Application for IRS Individual Taxpayer Identification Number.

It usually takes about 30 days to get an

Taxpayer identification number for adoptees. If you have a child who was placed with you by an authorized placement agency, you may be able to claim an exemption for the child. However, if you cannot get an SSN or an ITIN for the child, you must get an adoption taxpayer identification number (ATIN) for the child from the IRS. See Form W-7A, Application for Taxpayer Identification Number for Pending U.S. Adoptions for details.

Standard Deduction

Most taxpayers have a choice of either taking a standard deduction or itemizing their deductions. The standard deduction is a dollar amount that reduces the amount of income

on which you are taxed. It is a benefit that eliminates the need for many taxpayers to itemize actual deductions, such as medical expenses, charitable contributions, or taxes, on Schedule A of Form 1040. The standard deduction is higher for taxpayers who are 65 or older or blind. If you have a choice, you should use the method that gives you the lower tax.



You benefit from the standard deduction if your standard deduction is more than the total of your allowable itemized deductions.

Persons not eligible for the standard deduction. Your standard deduction is zero and you should itemize any deductions you have if:

- 1) You are married and filing a separate return, and your spouse itemizes deductions.
- 2) You are filing a tax return for a short tax year because of a change in your annual accounting period, or
- You are a nonresident or dual-status alien during the year. You are considered a dual-status alien if you were both a nonresident and resident alien during the

If you are a nonresident alien who is married to a U.S. citizen or resident at the end of the year, you can choose to be treated as a U.S. resident. (See Publication 519.) If you make this choice. you can take the standard deduction.

If an exemption for you can be claimed on another person's return (such as your parents' return), your standard deduction may be limited. See Standard Deduction for Dependents, later in this section.

Standard Deduction Amount

The standard deduction amount depends on your filing status, whether you are 65 or older or blind, and whether an exemption can be claimed for you by another taxpayer. The standard deduction amounts for most taxpayers are shown in Table 7.

The amount of the standard deduction for a decedent's final tax return is the same as it would have been had the decedent continued to live. However, if the decedent was not 65 or older at the time of death, the higher standard deduction for age cannot be claimed.

Higher Standard Deduction for Age (65 or Older)

If you do not itemize deductions, you are entitled to a higher standard deduction if you are age 65 or older at the end of the year. You are considered 65 on the day before your 65th birthday. Therefore, you can take a higher standard deduction for 1998 if your 65th birthday was on or before January 1,

Use Table 8 to figure the standard deduction amount.

Higher Standard Deduction for Blindness

If you are blind on the last day of the year and you do not itemize deductions, you are entitled to a higher standard deduction. Use Table 8. You qualify for this benefit if you are totally or partly blind.

Partly blind. If you are partly blind, you must get a certified statement from an eye physician or registered optometrist that:

- You cannot see better than 20/200 in the better eye with glasses or contact lenses, or
- Your field of vision is not more than 20 2) degrees.

If your eye condition will never improve beyond these limits, the examining eye physician must include this fact in the certification. You should keep the certification in your records.

If your vision can be corrected beyond these limits only by contact lenses that you can wear only briefly because of pain, infection, or ulcers, you can take the higher standard deduction for blindness if you otherwise qualify.

Spouse 65 or Older or Blind

You can take the higher standard deduction if your spouse is age 65 or older or blind and:

- 1) You file a joint return, or
- 2) You file a separate return, your spouse had no gross income, and an exemption for your spouse could not be claimed by another taxpayer.

You cannot claim the higher standard deduction for an individual other than yourself and your spouse.

Examples

The following examples illustrate how to determine your standard deduction using Tables 7 and 8.

Example 1. Larry, 46, and Donna, 33, are filing a joint return for 1998. Neither is blind. They decide not to itemize their deductions. They use *Table 7*. Their standard deduction is \$7.100.

Example 2. Assume the same facts as in Example 1, except that Larry is blind at the end of 1998. Larry and Donna use Table 8. Their standard deduction is \$7,950.

Example 3. Bill and Terry are filing a joint return for 1998. Both are over age 65. Neither is blind. If they do not itemize deductions, they use Table 8. Their standard deduction is \$8,800.

Standard Deduction for Dependents

The standard deduction for an individual for whom an exemption can be claimed on another person's tax return is generally limited to the greater of (a) \$700, or (b) the individual's earned income for the year plus \$250 (but not more than the regular standard deduction amount, generally \$4,250).

However, if you are 65 or older or blind, your standard deduction may be higher.

If an exemption for you can be claimed on someone else's return, use Table 9 to determine your standard deduction.

Table 7. Standard Deduction Chart for Most People*

| If Your Filing Status is: | Your Standard Deduction is: |
|--|--------------------------------|
| Single | \$4,250 |
| Married filing joint return or Qualifying widow(er) with dependent child | 7,100 |
| Married filing separate return | 3,550 |
| Head of household | 6,250 |

*DO NOT use this chart if you were 65 or older or blind, OR if someone else can claim an exemption for you (or your spouse if married filing jointly). Use Table 8 or 9 instead.

Table 8. Standard Deduction Chart for People Age 65 or Older or Blind*

| Check the correct num You | ber of boxes below. T 65 or older | hen go to the chart. Blind |
|--|--------------------------------------|-----------------------------------|
| Your spouse, if claimir spouse's exemption | | Blind |
| Total number of boxes you checked | | |
| If Your Filing Status is: | And the Number in the Box Above is: | Your Standard Deduction is: |
| Single | 1 2 | \$5,300 6,350 |
| Married filing joint return or Qualifying widow(er) with dependent child | 1 2 3 4 | 7,950 8,800 9,650 10,500 |
| Married filing separate return | 1 2 3 4 | 4,400 5,250 6,100 6,950 |
| Head of household | 1 | 7,300 |

^{*}If someone else can claim an exemption for you (or your spouse if married filing jointly), use Table 9, instead.

Earned income defined. Earned income is salaries, wages, tips, professional fees and other amounts received as pay for work you actually perform.

For purposes of the standard deduction, earned income also includes any part of a scholarship or fellowship grant that you must include in your gross income. See Publication 520 for more information on what qualifies as a scholarship or fellowship grant.

Example 1. Michael is single. His parents claim an exemption for him on their 1998 tax return. He has interest income of \$780 and wages of \$150. He has no itemized deductions. Michael uses Table 9 to find his standard deduction. He enters \$150 (his earned income) on line 1, \$400 (\$150 plus \$250) on line 3, \$700 (the larger of \$400 and \$700) on line 5, and \$4,250 on line 6. The amount of his standard deduction, on line 7a, is \$700 (the smaller of \$700 and \$4,250).

Table 9. Standard Deduction Worksheet for Dependents*

| If you were 65 or older or blind, check the correct number of boxes below. Then go to the worksheet. | | |
|---|------------------|--|
| You 65 or older | Blind | |
| Your spouse, if claiming spouse's exemption 65 or older | Blind | |
| Total number of boxes you checked | | |
| Enter your earned income (defined below). If none, enter -0 | 1 | |
| 2. Additional amount | 2 . \$250 | |
| 3. Add lines 1 and 2 | 3 | |
| 4. Minimum standard deduction | 4 \$700 | |
| 5. Enter the larger of line 3 or line 4. | 5 | |
| 6. Enter the amount shown below for your filing status. Single, enter \$4,250 Married filing separate return, enter \$3,550 Married filing jointly or Qualifying widow(er) with dependent child, enter \$7,100 Head of household, enter \$6,250 | 6 | |
| 7. Standard deduction. a. Enter the smaller of line 5 or line 6. If under 65 and not blind, stop here. This is your standard deduction. Otherwise, go on to line 7b. | 7a | |
| b. If 65 or older or blind, multiply \$1,050 (\$850 if married or qualifying widow(er) with dependent child) by the number in the box above. c. Add lines 7a and 7b. This is your standard deduction for 1998. | 7b | |
| Standard deddetion for 1770. | | |

Earned income includes wages, salaries, tips, professional fees, and other compensation received for personal services you performed. It also includes any amount received as a scholarship that you must include in your income.

*Use this worksheet ONLY if someone else can claim an exemption for you (or your spouse if married filing jointly).

Example 2. Joe, a 22-year-old full-time college student, is claimed on his parents' 1998 tax return. Joe is married and files a separate return. His wife does not itemize deductions on her separate return.

8,350

Joe has \$1,500 in interest income and wages of \$3,600. He has no itemized deductions. Joe finds his standard deduction by using *Table 9*. He enters his earned income, \$3,600, on line 1. He adds lines 1& 2 and enters \$3,850 on line 3. On line 5 he enters \$3,850, the larger of lines 3 and 4. Since Joe is married filing a separate return, he enters \$3,550 on line 6. On line 7a he enters \$3,550 as his standard deduction because it is smaller than \$3,850, the amount on line 5.

Example 3. Amy, who is single, is claimed on her parents' 1998 tax return. She is 18 years old and blind. She has interest income of \$1,300 and wages of \$3,000. She has no itemized deductions. Amy uses *Table 9* to find her standard deduction. She enters her wages of \$3,000 on line 1. She adds lines

1 and 2 and enters \$3,250 on line 3. On line 5 she enters the larger of lines 3 and 4. Since she is single, Amy enters \$4,250 on line 6. She enters \$3,250 on line 7a. This is the smaller of the amounts on lines 5 and 6. Because she checked one box in the top part of the worksheet, she enters \$1,050 on line 7b. She then adds the amounts on lines 7a and 7b and enters her standard deduction of \$4,300 on line 7c.

Who Should Itemize?

You should itemize deductions if your total deductions are more than the standard deduction amount. You should itemize if you do not qualify for the standard deduction, as discussed earlier under *Persons not eligible for the standard deduction*.

You should first figure your itemized deductions and compare that amount to your standard deduction to make sure you are using the method that gives you the greater benefit.

CAUTION

You may be subject to a limit on some of your itemized deductions if your adjusted gross income (AGI) is more

than \$124,500 (\$62,250 if you are married filing separately). See the instructions for Schedule A (Form 1040), line 28, for more information on figuring the correct amount of your itemized deductions.

When to itemize. You may benefit from itemizing your deductions on Schedule A (Form 1040) if you:

- Do not qualify for the standard deduction, or the amount you can claim is limited.
- Had large uninsured medical and dental expenses during the year,
- 3) Paid interest and taxes on your home,
- Had large unreimbursed employee business expenses or other miscellaneous deductions.
- 5) Had large uninsured casualty or theft losses.
- 6) Made large contributions to qualified charities, or
- Have total itemized deductions that are more than the highest standard deduction to which you otherwise are entitled.

If you decide to itemize your deductions, complete Schedule A and attach it to your Form 1040. Enter the amount from Schedule A, line 28, on Form 1040, line 36.

Itemizing for state tax or other purposes. If you choose to itemize even though your itemized deductions are less than the amount of your standard deduction, write "IE" (itemized elected) next to line 36 (Form 1040).

Changing your mind. If you do not itemize your deductions and later find that you should have itemized — or if you itemize your deductions and later find you should not have — you can change your return by filing Form 1040X.

Married persons who filed separate returns. You can change methods of taking deductions only if you and your spouse both make the same changes. Both of you must file a consent to assessment for any additional tax either one may owe as a result of the change.

You and your spouse can use the method that gives you the lower total tax, even though one of you may pay more tax than the other. You both must use the same method of claiming deductions. If one itemizes deductions, the other should itemize because he or she will not qualify for the standard deduction (see *Persons not eligible for the standard deduction*, earlier).

How To Get More Information

You can order free publications and forms, ask tax questions, and get more information

from the IRS in several ways. By selecting the method that is best for you, you will have quick and easy access to tax help.

Free tax services. To find out what services are available, get Publication 910, *Guide to Free Tax Services*. It contains a list of free tax publications and an index of tax topics. It also describes other free tax information services, including tax education and assistance programs and a list of TeleTax topics.



Personal computer. With your personal computer and modem, you can access the IRS on the Internet at

www.irs.ustreas.gov. While visiting our Web Site, you can select:

- Frequently Asked Tax Questions to find answers to questions you may have.
- Fill-in Forms to complete tax forms online.
- Forms and Publications to download forms and publications or search publications by topic or keyword.
- Comments & Help to e-mail us with comments about the site or with tax questions.
- Digital Dispatch and IRS Local News Net to receive our electronic newsletters on hot tax issues and news.

You can also reach us with your computer using any of the following.

- · Telnet at iris.irs.ustreas.gov
- File Transfer Protocol at ftp.irs.ustreas.gov
- Direct dial (by modem) 703-321-8020



TaxFax Service. Using the phone attached to your fax machine, you can receive forms, instructions, and tax

receive forms, instructions, and tax information by calling 703–368–9694. Follow the directions from the prompts. When you order forms, enter the catalog number for the form you need. The items you request will be faxed to you.



Phone. Many services are available by phone.

- Ordering forms, instructions, and publications. Call 1–800–829–3676 to order current and prior year forms, instructions, and publications.
- Asking tax questions. Call the IRS with your tax questions at 1-800-829-1040.
- TTY/TDD equipment. If you have access to TTY/TDD equipment, call
 1-800-829-4059 to ask tax questions or to order forms and publications.
- TeleTax topics. Call 1–800–829–4477 to listen to pre-recorded messages covering various tax topics.

Evaluating the quality of our telephone services. To ensure that IRS representatives

give accurate, courteous, and professional answers, we evaluate the quality of our telephone services in several ways.

- A second IRS representative sometimes monitors live telephone calls. That person only evaluates the IRS assistor and does not keep a record of any taxpayer's name or tax identification number.
- We sometimes record telephone calls to evaluate IRS assistors objectively. We hold these recordings no longer than one week and use them only to measure the quality of assistance.
- We value our customers' opinions.
 Throughout this year, we will be surveying our customers for their opinions on our service.



Walk-in. You can pick up certain forms, instructions, and publications at many post offices, libraries, and

IRS offices. Some libraries and IRS offices have an extensive collection of products available to print from a CD-ROM or photocopy from reproducible proofs.



Mail. You can send your order for forms, instructions, and publications to the Distribution Center nearest to

you and receive a response 7 to 15 workdays after your request is received. Find the address that applies to your part of the country.

- Western part of U.S.:
 Western Area Distribution Center
 Rancho Cordova, CA 95743–0001
- Central part of U.S.:
 Central Area Distribution Center
 P.O. Box 8903
 Bloomington, IL 61702–8903
- Eastern part of U.S. and foreign addresses:
 Eastern Area Distribution Center
 P.O. Box 85074
 Richmond, VA 23261–5074



CD-ROM. You can order IRS Publication 1796, *Federal Tax Products on CD-ROM*, and obtain:

- Current tax forms, instructions, and publications.
- Prior-year tax forms, instructions, and publications.
- Popular tax forms which may be filled-in electronically, printed out for submission, and saved for recordkeeping.
- Internal Revenue Bulletins.

The CD-ROM can be purchased from National Technical Information Service (NTIS) for \$25.00 by calling 1–877–233–6767 or for \$18.00 on the Internet at www.irs.ustreas. gov/cdorders. The first release is available in mid-December and the final release is available in late January.

Index

| Absences, temporary |
|--|
| B Blindness 16 |
| C Canada, resident of 8, 10 Capital expenses 13 Childs income, parents' return 3 Child: 8 Born alive 8 For head of household filing status 4 Stillborn 8 Support 15 Under age 19 (Gross income test) 10 Citizenship test 10 Community property states 5 Custodial parent 13 Custody 13 |
| Death of dependent |
| Earned income |

| For dependents 8 For spouse 8 In general 8 Personal 8 Phaseout of 15 |
|---|
| |
| Fair rental value 12 Filing requirements 2, 3 Filing status 4 Foreign students 10 Form: |
| 1040X 4, 6, 18 2120 13 2848 5 8332 15 8814 2 SS-5 16 W-7 16 W-7A 16 Foster child 9 Free tax services 18 |
| |
| G GI Bill 13 Gross income 2, 10 Gross income test 10 |
| Head of household |
| |
| Individual retirement arrangements (IRAs) 6 Individual Taxpayer Identification Number 16 Innocent spouse relief 5 |
| |
| Joint return 5, 6, 8 Joint liability 5 Signing 5 Joint return test 10 |

| K Keeping up a home | 6 |
|--|----------------------|
| L Lodging | 12 |
| Marital status Marriage annulled Married persons Medical insurance primedicare benefits Member of household ship test Mexico, resident of More information Multiple support agre | |
| N Noncustodial parent Nonresident alien spo Nonresident aliens | ouse 5, 6 |
| O Overseas taxpayers | 3 |
| Personal exemption Phaseout of exemption Publications (See Mo information) Puerto Rico, resident | ons 15 ore 18 |
| Q Qualifying widow(er) ent child | |
| Relationship test Relief from joint resp Rental losses Rental value, fair | 8, 9 onsibility 5 |

| S |
|--|
| Scholarships 3, 10, 13 |
| Self-employed persons |
| Separate returns 5, 6, 8, 18 Separated parents 13 |
| Single taxpayers 4, 8 |
| Social security benefits 12 |
| Social security numbers for de- |
| pendents |
| Died 4, 5, 7, 8 |
| Exemption for 8 |
| Filing a joint return 5 Nonresident 5, 6 |
| Separate return |
| Standard deduction |
| State benefit payments |
| Stepchild 6, 9 Student 10 |
| Support test 10, 12, 13 |
| Divorced or separated |
| parents |
| Multiple support agreement . 13 Total support 12 |
| Total Support |
| |
| - |
| Toy holp (See More information), 19 |
| Tax help (See More information) 18 |
| Tax help (See More information) 18 Tax-exempt income |
| Tax help (See More information) 18 Tax-exempt income |
| Tax help (See More information) 18 Tax-exempt income 12 Temporary absences 6, 8 Tests for exemption 8, 10 Citizenship test 10 |
| Tax help (See More information) 18 Tax-exempt income |
| Tax help (See More information) 18 Tax-exempt income 12 Temporary absences 6, 8 Tests for exemption 8, 10 Citizenship test 10 Gross income test 10 Joint return test 10 Member of household or re- |
| Tax help (See More information) 18 Tax-exempt income 12 Temporary absences 6,8 Tests for exemption 8, 10 Citizenship test 10 Gross income test 10 Joint return test 10 Member of household or relationship test 8 |
| Tax help (See More information) 18 Tax-exempt income 12 Temporary absences 6, 8 Tests for exemption 8, 10 Citizenship test 10 Gross income test 10 Joint return test 10 Member of household or relationship test 8 Support test 10 |
| Tax help (See More information) 18 Tax-exempt income 12 Temporary absences 6,8 Tests for exemption 8, 10 Citizenship test 10 Gross income test 10 Joint return test 10 Member of household or relationship test 8 |
| Tax help (See More information) 18 Tax-exempt income 12 Temporary absences 6, 8 Tests for exemption 8, 10 Citizenship test 10 Gross income test 10 Joint return test 10 Member of household or relationship test 8 Support test 10 Total support 12 |
| Tax help (See More information) 18 Tax-exempt income 12 Temporary absences 6, 8 Tests for exemption 8, 10 Citizenship test 10 Gross income test 10 Joint return test 10 Member of household or relationship test 8 Support test 10 Total support 12 TTY/TDD information 18 |
| Tax help (See More information) 18 Tax-exempt income 12 Temporary absences 6, 8 Tests for exemption 8, 10 Citizenship test 10 Gross income test 10 Joint return test 10 Member of household or relationship test 8 Support test 10 Total support 12 TTY/TDD information 18 |
| Tax help (See More information) 18 Tax-exempt income 12 Temporary absences 6, 8 Tests for exemption 8, 10 Citizenship test 10 Gross income test 10 Joint return test 10 Member of household or relationship test 8 Support test 10 Total support 12 TTY/TDD information 18 U.S. citizens abroad 3 Unearned income 3 |
| Tax help (See More information) 18 Tax-exempt income 12 Temporary absences 6, 8 Tests for exemption 8, 10 Citizenship test 10 Gross income test 10 Joint return test 10 Member of household or relationship test 8 Support test 10 Total support 12 TTY/TDD information 18 U.S. citizens abroad |
| Tax help (See More information) 18 Tax-exempt income 12 Temporary absences 6, 8 Tests for exemption 8, 10 Citizenship test 10 Gross income test 10 Joint return test 10 Member of household or relationship test 8 Support test 10 Total support 12 TTY/TDD information 18 U.S. citizens abroad 3 Unearned income 3 |
| Tax help (See More information) 18 Tax-exempt income 12 Temporary absences 6, 8 Tests for exemption 8, 10 Citizenship test 10 Gross income test 10 Joint return test 10 Member of household or relationship test 8 Support test 10 Total support 12 TTY/TDD information 18 U.S. citizens abroad 3 Unearned income 3 |
| Tax help (See More information) 18 Tax-exempt income 12 Temporary absences 6, 8 Tests for exemption 8, 10 Citizenship test 10 Gross income test 10 Joint return test 10 Member of household or relationship test 8 Support test 10 Total support 12 TTY/TDD information 18 U U.S. citizens abroad 3 Unearned income 3 Unmarried persons 4 W Who must file? 2 |
| Tax help (See More information) 18 Tax-exempt income 12 Temporary absences 6, 8 Tests for exemption 8, 10 Citizenship test 10 Gross income test 10 Joint return test 10 Member of household or relationship test 8 Support test 10 Total support 12 TTY/TDD information 18 U U.S. citizens abroad 3 Unearned income 3 Unmarried persons 4 |