

Department of the Treasury

Internal Revenue Service Publication 501 Cat. No. 15000U

# Exemptions, Standard Deduction, and Filing Information

For use in preparing **1997** Returns



Get forms and other information faster and easier by: COMPUTER

- World Wide Web ➤ www.irs.ustreas.gov
- FTP ➤ ftp.irs.ustreas.gov
- IRIS at FedWorld ➤ (703) 321-8020
   FAX

• From your FAX machine, dial ➤ (703) 368-9694 See *How To Get More Information* in this publication.

## Contents

Introduction	Ŷ
Who Must File	¥
Who Should File	9
Filing Status	¥
Exemptions	ÿ
Standard Deduction	
How To Get More Information	ÿ7
Index	ÿ8

# Important Changes for 1997

Social security number for dependents. You must list either the social security number (SSN) or individual taxpayer identification number (ITIN) of **every** person for whom you claim an exemption.

If you do not list the dependent's SSN or ITIN when required or if you list an incorrect SSN or ITIN, the exemption may be disallowed. See *Social Security Numbers for Dependents*, later.

**Exemption amount.** The amount you can deduct for each exemption has increased from \$2,550 in 1996 to \$2,650 in 1997.

**Exemption phaseout.** You will lose all or part of the benefit of your exemptions if your adjusted gross income is above a certain amount. The amount at which this phaseout begins depends on your filing status. For 1997, the phaseout begins at \$90,900 for married persons filing separately; \$121,200 for unmarried individuals; \$151,500 for heads of household; and at \$181,800 for married persons filing jointly. See *Phaseout of Exemptions*, later.

**Standard deduction.** The standard deduction for taxpayers who do not itemize deductions on Schedule A of Form 1040 is higher in 1997 than it was in 1996. The amount depends upon your filing status. The *1997 Standard Deduction Tables* are shown later as Tables 7, 8, and 9.

**Itemized deductions.** The amount you can deduct for itemized deductions is limited if your adjusted gross income is more than \$121,200 (\$60,600 if you are married filing separately). See *Who Should Itemize*, later.

# **Important Reminders**

Election to claim child's unearned income on parent's return. You may be able to include your child's interest and dividend income on your tax return by using Form 8814, Parents' Election To Report Child's Interest and Dividends. If you choose to do this, your child will not file a return. **Change of address.** If you change your mailing address, be sure to notify the IRS using Form 8822, *Change of Address.* Mail it to the Internal Revenue Service Center for your old address. (Addresses for the Service Centers are on the back of the form.)

## Introduction

This publication discusses some tax laws that affect every person who may have to file a federal income tax return. It answers some basic questions: who must file; who should file; what filing status to use; how many exemptions to claim; and the amount of the standard deduction.

The first section of this publication explains **who must file** an income tax return. If you have little or no gross income, reading this section will help you decide if you have to file a return.

The second section is about **who should file** a return. Reading this section will help you decide if you should file a return, even if you are not required to do so.

The third section helps you determine which **filing status** to use. Filing status is important in determining whether you must file a return, your standard deduction, and your tax rate. It also helps determine what credits you may be entitled to.

The fourth section discusses **exemptions**, which reduce your taxable income. The discussions include the **social security number requirement** for dependents, the rules for multiple support agreements, and the rules for divorced or separated parents.

The fifth section gives the rules and dollar amounts for the **standard deduction** — a benefit for taxpayers who do not itemize their deductions. This section also discusses the standard deduction for taxpayers who are blind or age 65 or older, and special rules for dependents. In addition, this section should help you decide whether you would be better off taking the standard deduction or itemizing your deductions.

The last section explains how to get help from the IRS.

This publication is for U.S. citizens and resident aliens only. If you are a resident alien for the entire year, you must follow the same tax rules that apply to U.S. citizens. The rules to determine if you are a resident or nonresident alien are discussed in chapter 1 of Publication 519, U.S. Tax Guide for Aliens.

**Nonresident aliens.** If you were a nonresident alien at any time during the year, the rules and tax forms that apply to you may be different from those that apply to U.S. citizens. See Publication 519.

#### Useful Items

You may want to see:

#### Publication

- □ 54 Tax Guide for U.S. Citizens and Resident Aliens Abroad
- □ 519 U.S. Tax Guide for Aliens
- □ 520 Scholarships and Fellowships
- □ **533** Self-Employment Tax
- □ **555** Community Property
- □ **559** Survivors, Executors, and Administrators

#### Table 1. 1997 Filing Requirements Chart for Most Taxpayers

If your Filing Status is:	And at the end of 1997 you were:*	Then file a return if your Gross income was at least:**
Single	under 65	\$6,800
	65 or older	\$7,800
Head of household	under 65	\$8,700
	65 or older	\$9,700
	under 65 (both spouses)	\$12,200
Married, filing jointly***	65 or older (one spouse)	\$13,000
	65 or older (both spouses)	\$13,800
Married, filing separately	any age	\$2,650
Qualifying widow(er) with	under 65	\$9,550
dependent child	65 or older	\$10,350

If you turned age 65 on January 1, 1998, you are considered to be age 65 at the end of 1997.
 Gross income means all income you received in the form of money, goods, property, and services that is not exempt from tax, including any gain on the sale of your home (even if you may exclude or postpone part or all of the gain). Do not include social security benefits unless you are married filing a separate return and you lived with your spouse at any time in 1997.

\*\*\* If you didn't live with your spouse at the end of 1997 (or on the date your spouse died) and your gross income was at least \$2,650, you must file a return regardless of your age.

- □ 596 Earned Income Credit
- □ 929 Tax Rules for Children and Dependents

#### Form (and Instructions)

- □ **1040X** Amended U.S. Individual Income Tax Return
- □ 2848 Power of Attorney and Declaration of Representative
- □ 4868 Application for Automatic Extension of Time To File U.S. Individual Income Tax Return
- □ 8332 Release of Claim to Exemption for Child of Divorced or Separated Parents
- □ 8814 Parents' Election To Report Child's Interest and Dividends
- □ 8822 Change of Address
- □ Schedule SE (Form 1040) Self-Employment Tax

**Gross income.** Gross income is all income you receive in the form of money, goods, property, and services that is not exempt from tax. If you are married and live with your spouse in a community property state, half of any income defined by state law as community income may be considered yours. For a list of community property states, see *Community property states*, under *Separate Returns*, later.

**Self-employed persons.** If you are selfemployed in a business that provides services (where products are not a factor), gross income is gross receipts from that business. If you are self-employed in a business involving manufacturing, merchandising, or mining, gross income is total sales from that business minus the cost of goods sold. To this figure, you add any income from investments and from incidental or outside operations or sources.



You must file Form 1040 if you owe any self-employment tax.

## Who Must File

If you are a U.S. citizen or resident, whether you must file a federal income tax return depends upon your gross income, your filing status, your age, and whether you are a dependent. You must also file if one of the situations described under *Other Situations* applies. The filing requirements apply even if you owe no tax.

You may have to pay a penalty if you are required to file a return but fail to. If you wilfully fail to file a return, you may be subject to criminal prosecution.

For information on what form to use — Form 1040EZ, Form 1040A, or Form 1040 — see the instructions in your tax package. **Marital status.** Your marital status is determined as of the last day of your tax year, which is December 31 for most taxpayers. Your filing status generally depends upon whether you are single or married and whether you maintained a household for at least half the year for yourself and one other person. Filing status and dependents are discussed in detail later in this publication.

**Age.** Age is a factor in determining if you must file a return only if you are 65 or older at the end of your tax year. You are considered to be age 65 for 1997 if your 65th birthday is on or before January 1, 1998.

## Filing Requirements for Most Taxpayers

You must file a return if your gross income for the year was at least the amount shown on the appropriate line in Table 1. Dependents should see Dependents, later.

#### **Deceased Persons**

You must file an income tax return for a decedent (a person who died) if:

- 1) You are the surviving spouse, executor, administrator, or legal representative, and
- The decedent met the filing requirements 2) at the time of his or her death.

For more information, see Final Return for Decedent in Publication 559, Survivors, Executors, and Administrators.

#### **U.S. Citizens or Residents Living Abroad**

For purposes of determining whether you must file a return, you must include in your gross income all of the income you earned abroad, including any income you can exclude under the foreign earned income exclusion. For more information on special tax rules that may apply to you, see Publication 54, Tax Guide for U.S. Citizens and Resident Aliens Abroad

#### Sale of Residence

For purposes of determining whether you must file a return, you must include in your gross income any gain on the sale of your home (even if you can exclude or postpone part or all of the gain).

#### **Residents of Puerto Rico**

Generally, if you are a U.S. citizen and a resident of Puerto Rico, you must file a U.S. income tax return if you meet the income requirements. This is in addition to any legal requirement you may have to file an income tax return with Puerto Rico.

If you are a resident of Puerto Rico for the whole year, your U.S. gross income does not include income from sources within Puerto Rico. However, include in your U.S. gross income any income you received for your services as an employee of the United States or any U.S. agency. If you receive income from Puerto Rican sources that is not subject to U.S. tax, you must make a special adjustment for your standard deduction to arrive at the income level for your requirement to file a U.S. income tax return.

For more information, see Publication 570. Tax Guide for Individuals With Income From U.S. Possessions.

## Dependents

A person who is a dependent may still have to file a return. This depends on whether the dependent has earned income, unearned income, or both. A dependent may also have to file if one of the situations described under Other Situations applies.

Earned income. This is salaries, wages, professional fees, and other amounts received as pay for work you actually perform. Earned income (only for purposes of filing requirements and the standard deduction)

#### Table 2. 1997 Filing Requirements for Dependents

See Exemptions for Dependents to find out if you are a dependent.

If you are a dependent of your parent (or someone else), use this chart to see if you must file a return.

In this table, unearned income includes taxable interest and dividends. Earned income includes wages, tips, and taxable scholarship and fellowship grants.

Caution: If your gross income was \$2,650 or more, you usually are not a dependent unless you were under age 19 or a student under age 24. For details, see Gross Income Test under Exemption Tests.

Single dependents—Were you either age 65 or older or blind?		
<b>No.</b> You must file a return	if—	
Your unearned income was: \$1 or more \$0	AND	the total of that income plus your earned income was: over \$650 over \$4,150
<ul> <li>Yes. You must file a return</li> <li>Your earned income was</li> <li>Your unearned income was</li> <li>Your gross income was</li> </ul>	s over \$5,150 (\$6,150 if e vas over \$1,650 (\$2,650	55 or older and blind),
The larger of:		This amount:
\$650 or your earned	PLUS	\$1,000 (\$2,000 if 65
income (up to \$4,150)		or older and blind)
Married dependents—Were you	u either age 65 or older o	or blind?
No. You must file a return	if either of the following	apply.
<ul> <li>Your gross income was itemizes deductions.</li> </ul>	at least \$5 and your spo	use files a separate return and
<ul> <li>Your unearned</li> </ul>		the total of that income plus
income was: \$1 or more \$0	AND	your earned income was: over \$650 over \$3,450
Yes. You must file a return if any of the following apply.		

Your earned income was over \$4,250 (\$5,050 if 65 or older and blind),

Your unearned income was over \$1,450 (\$2,250 if 65 or over and blind),

- Your gross income was at least \$5 and your spouse files a separate return and itemizes deductions.
- Your gross income was more than—

The larger of:		This amount:	
\$650 or your earned	PLUS	\$800 (\$1,600 if 65	
income (up to \$3,450)		or older and blind)	

also includes any part of a scholarship that you must include in your gross income. See Publication 520 for more information on taxable and nontaxable scholarships.

Unearned income. This is income such as interest, dividends, and capital gains. Trust distributions of interest, dividends, capital gains, and survivor annuities are considered unearned income also.

Election to claim child's unearned income on parents' return. You may be able to include your child's interest and dividend income on your tax return. If you choose to do this, your child will not have to file a return. However, all of the following conditions must be met.

- Your child was under age 14 on January 1) 1, 1998.
- Your child had gross income only from 2) interest and dividends (including Alaska Permanent Fund Dividends).
- The interest and dividend income was 3) less than \$6,500.
- 4) No estimated tax payment was made for 1997 and no 1996 overpayment was applied to 1997 under your child's name and social security number.

- 5) No federal income tax was withheld from your child's income under the backup withholding rules.
- 6) You are the parent whose return must be used when making the election to claim your child's unearned income.

For more information, see Parent's Election To Report Child's Interest and Dividends in Publication 929, and Form 8814.

## Other Situations

You may have to file a tax return even if your gross income is less than the amount shown earlier for your filing status. See Table 3 for other situations when you must file.

If you are a U.S. citizen who lived in a U.S. possession or had income from a U.S. possession, different rules apply. Get Publication 570, Tax Guide for Individuals With Income from U.S. Possessions.

## Who Should File

Even if you do not meet any of the filing requirements discussed earlier, you should file a tax return if one of the following applies.

You had income tax withheld from your pay. By filing a return, you can get a re-

#### Table 3. Other Situations When You Must File a 1997 Return

If any of the four conditions listed below applied to you for 1997, you must file a return.

- 1. You owe any special taxes, such as:
  - Social security and Medicare tax on tips you did not report to your employer.
  - Uncollected social security and Medicare or RRTA tax on tips you reported to your employer.
  - Uncollected social security and Medicare or RRTA tax on group-term life insurance.
  - Alternative minimum tax.
  - Tax on a qualified retirement plan, including an individual retirement arrangement (IRA), or on a medical savings account (MSA).
  - Recapture taxes (See the Form 1040 instructions for line 53).
- 2. You received any advance earned income credit (AEIC) payments from your employer. These payments should be shown in box 9 of your Form W-2.
- 3. You had net earnings from self-employment of at least \$400.
- 4. You had wages of \$108.28 or more from a church or qualified church-controlled organization that is exempt from employer social security and Medicare taxes.

fund, even if you are the dependent of another taxpayer.

 You qualify for the earned income credit. See Publication 596 for more information.

## **Filing Status**

You use your filing status in determining your filing requirements, standard deduction, and correct tax. You also use it in determining whether you are eligible to claim certain other deductions and credits. See *Standard Deduction* later for more information. You figure your correct tax by using the Tax Rate Schedule or the column in the Tax Table that applies to your filing status.

There are five filing statuses:

Single

Married Filing Jointly

Married Filing Separately

Head of Household

Qualifying Widow(er) With Dependent Child

If more than one filing status applies to you, choose the one that will give you the lowest tax.

## **Marital Status**

In general, your filing status depends on whether you are considered unmarried or married. A marriage means only a legal union between a man and a woman as husband and wife.

**Unmarried persons.** You are considered unmarried for the whole year if, on the last day of your tax year, you are unmarried or separated from your spouse by a divorce or a separate maintenance decree.

**Divorced persons.** State law governs whether you are married, divorced, or legally separated under a decree of separate maintenance. If you are divorced under a final decree by the last day of the year, you are

considered unmarried for the whole year. If you obtain a divorce in one year for the sole purpose of filing tax returns as unmarried individuals, and at the time of divorce you intended to and did remarry each other in the next tax year, you and your spouse must file as married individuals.

Annulled marriages. If you obtain a court decree of annulment, which holds that no valid marriage ever existed, you are considered unmarried even if you filed joint returns for earlier years. You must file amended returns (Form 1040X, Amended U.S. Individual Income Tax Return) claiming single or head of household status for all tax years affected by the annulment that are not closed by the statute of limitations generally does not expire until 3 years after your original return was filed.

Head of household or qualifying widow(er) with dependent child. If you are considered unmarried, you may be able to file as a head of household or as a qualifying widow(er) with a dependent child. See Head of Household and Qualifying Widow(er) With Dependent Child to see if you qualify.

**Married persons.** If you are considered married for the whole year, you and your spouse can file a joint return, or you can file separate returns.

**Considered married.** You are considered married for the whole year if on the last day of your tax year you and your spouse meet any one of the following tests.

- 1) You are married and living together as husband and wife,
- You are living together in a *common law marriage* that is recognized in the state where you now live or in the state where the common law marriage began,
- You are married and living apart, but not legally separated under a decree of divorce or separate maintenance, or
- You are separated under an interlocutory (not final) decree of divorce. For purposes of filing a joint return you are not considered divorced.

**Spouse died during the year.** If your spouse died during the year, you are considered married for the whole year for filing status purposes.

If you did not remarry before the end of the tax year, you can file a joint return for yourself and your deceased spouse. For the next 2 years, you may be entitled to the special benefits described later under *Qualifying Widow(er) With Dependent Child.* 

If you remarried before the end of the tax year, you can file a joint return with your new spouse. Your deceased spouse's filing status is married filing separately for that year.

Married persons living apart. If you live apart from your spouse and meet certain tests, you may be considered unmarried. If this applies to you, you can file as head of household even though you are not divorced or legally separated. If you qualify to file as head of household instead of as married filing separately, your standard deduction will be higher. Also, your tax may be lower, and you may be able to claim the earned income credit. See Head of Household, later.

## Single

Your filing status is *single* if you are unmarried or separated from your spouse by a divorce or separate maintenance decree, and you do not qualify for another filing status.

Your filing status may be single if you were widowed before January 1, 1997, and did not remarry in 1997. However, you might be able to use another filing status that will give you a lower tax. See *Head of Household* and *Qualifying Widow(er) With Dependent Child* to see if you qualify.

You can file Form 1040EZ (if you have no dependents and are under 65 and not blind), Form 1040A, or Form 1040. If you file Form 1040A or Form 1040, show your filing status as single by checking the box on line 1. Use the *Single* column of the Tax Table, or *Schedule X* of the Tax Rate Schedules, to figure your tax.

## **Married Filing Jointly**

You can choose *married filing jointly* as your filing status if you are married and both you and your spouse agree to file a joint return. On a joint return, you report your combined income and deduct your combined allowable expenses.

If you and your spouse decide to file a joint return, your tax may be lower than your combined tax for the other filing statuses. Also, your standard deduction (if you do not itemize deductions) may be higher, and you may qualify for tax benefits that do not apply to other filing statuses. You can file a joint return even if one of you had no income or deductions. If you and your spouse each have income, you may want to figure your tax both on a joint return and on separate returns (using the filing status of married filing separately). Choose the method that gives the two of you the lower combined tax.

If you file as married filing jointly, you can use Form 1040EZ (if you have no dependents and are under 65 and not blind), Form 1040A, or Form 1040. If you file Form 1040A or Form 1040, show this filing status by checking the box on line 2. Use the *Married filing jointly* column of the Tax Table, or *Schedule Y-1* of the Tax Rate Schedules, to figure your tax. Spouse died during the year. If your spouse died during the year, you are considered married for the whole year and can choose married filing jointly as your filing status.

**Divorced persons.** If you are divorced under a final decree by the last day of the year, you are considered unmarried for the whole year and you cannot choose married filing jointly as your filing status.

#### Filing a Joint Return

Both you and your spouse must include all of your income, exemptions, and deductions on your joint return.

Accounting period. Both of you must use the same accounting period, but you can use different accounting methods.

Joint responsibility. Both of you may be held responsible, jointly and individually, for the tax and any interest or penalty due on your joint return. One spouse may be held responsible for all the tax due even if all the income was earned by the other spouse.

Innocent spouse exception. Under certain circumstances, you may not have to pay the tax, interest, and penalties on a joint return. You must establish that you did not know, and had no reason to know, that there was a substantial understatement of tax that resulted because your spouse:

- 1) Omitted a gross income item, or
- Claimed a deduction, credit, or property basis in an amount for which there is no basis in fact or law.

The facts and circumstances must also indicate that it is unfair for you to pay the tax due. One consideration is whether you significantly benefited from the substantial understatement of tax. Normal support received from your spouse is not a significant benefit. Another consideration may be whether you were later divorced or deserted by your spouse.

This exception applies only if your spouse's action resulted in an understatement of tax of more than \$500. In addition, if the tax understatement resulted from claiming a deduction, credit, or basis, the exception applies only if the additional tax, interest, and penalties are more than:

- 10% of your adjusted gross income (AGI) for the preadjustment year, if your AGI was \$20,000 or less, or
- 2) 25% of your AGI for the preadjustment year, if your AGI was more than \$20,000.

Your preadjustment year is your most recent tax year ending before a deficiency notice was mailed. If you were married to a different person at the end of the preadjustment year, your AGI includes your new spouse's income, whether or not you filed a joint return for that year.

For purposes of this exception, community property rules do not apply to items of gross income (other than gross income from property).

**Divorced taxpayer.** You may be held jointly and individually responsible for any tax, interest, and penalties due on a joint return filed before your divorce. This responsibility may apply even if your divorce decree states that your former spouse will be responsible for any amounts due on previously filed joint returns.

**Signing a joint return.** For a return to be considered a joint return, both husband and wife must generally sign the return.

**Spouse died before signing.** If your spouse died before signing the return, the executor or administrator must sign the return for your spouse. If neither you nor anyone else has yet been appointed as executor or administrator, you can sign the return for your spouse and write "Filing as surviving spouse" in the area where you sign the return.

**Spouse away from home.** If your spouse is away from home, you should prepare the return, sign it, and send it to your spouse to sign so that it can be filed on time.

*Injury or disease prevents signing.* If your spouse cannot sign because of disease or injury and tells you to sign, you can sign your spouse's name in the proper space on the return followed by the words "By (your name), Husband (or Wife)." Be sure to also sign in the space provided for your signature. Attach a dated statement, signed by you, to the return. The statement should include the form number of the return you are filing, the tax year, the reason your spouse cannot sign, and that your spouse has agreed to your signing for him or her.

**Signing as guardian of spouse.** If you are the guardian of your spouse who is mentally incompetent, you can sign the return for your spouse as guardian.

**Spouse in combat zone.** If your spouse is unable to sign the return because he or she is serving in a combat zone, such as the Persian Gulf Area, or a qualified hazardous duty area (Bosnia and Herzegovina, Croatia, or Macedonia), and you do not have a power of attorney or other statement, you can sign for your spouse. Attach a signed statement to your return that explains that your spouse is serving in a combat zone. For more information on special tax rules for persons who are serving in a combat zone, get Publication 3, *Armed Forces' Tax Guide.* 

Other reasons spouse cannot sign. If your spouse cannot sign the joint return for any other reason, you can sign for your spouse only if you are given a valid power of attorney (a legal document giving you permission to act for your spouse). Attach the power of attorney (or a copy of it) to your tax return. You can use Form 2848, Power of Attorney and Declaration of Representative.

Nonresident alien or dual-status alien. A joint return generally cannot be made if either spouse is a nonresident alien at any time during the tax year. However, if at the end of the year one spouse was a nonresident alien or dual-status alien married to a U.S. citizen or resident, both spouses can choose to file a joint return. If you do file a joint return, you and your spouse are both treated as U.S. citizens or resident *Spouse Treated as a Resident* in chapter 1 of Publication 519.

## **Married Filing Separately**

You can choose *married filing separately* as your filing status if you are married. This method may benefit you if you want to be responsible only for your own tax or if this method results in less tax than a joint return. If you and your spouse do not agree to file a joint return, you may have to use this filing status.

If you live apart from your spouse and meet certain tests, you may be **considered unmarried** and may be able to file as head of household. This can apply to you even if you are not divorced or legally separated. If you qualify to file as head of household, instead of as married filing separately, your tax may be lower, you may be able to claim the earned income credit, and your standard deduction will be higher. The head of household filing status allows you to choose the standard deduction even if your spouse chooses to itemize deductions. See *Head of Household*, later, for more information.

Unless you are required to file separately, you should figure your tax both ways (on a joint return and on separate returns). This way you can make sure you are using the method that results in the lowest combined tax. However, you will generally pay more combined tax on separate returns than you would on a joint return because the tax rate is higher for married persons filing separately.

If you file a separate return, you generally report only your own income, exemptions, credits, and deductions on your individual return. You can claim an exemption for your spouse if your spouse had no gross income and was not the dependent of another person. However, if your spouse had any gross income or was the dependent of someone else, you cannot claim an exemption for him or her on your separate return.

If you file as married filing separately, you can use Form 1040A or Form 1040. Select this filing status by checking the box on line 3 of either form. You must also write your spouse's social security number and full name in the spaces provided. Use the *Married filing separately* column of the Tax Table or *Schedule Y-2* of the Tax Rate Schedules to figure your tax.

#### Separate Returns

Special rules apply if you file a separate return.

**Community property states.** If you live in Arizona, California, Idaho, Louisiana, Nevada, New Mexico, Texas, Washington, or Wisconsin and file separately, your income may be considered separate income or community income for income tax purposes. See Publication 555.

#### If you file a separate return:

- Your spouse should itemize deductions if you itemize deductions, because he or she cannot claim the standard deduction.
- You cannot take the credit for child and dependent care expenses in most instances.
- 3) You cannot take the earned income credit.
- You cannot exclude any interest income from Series EE U.S. Savings Bonds that you used for higher education expenses.
- You cannot take the credit for the elderly or the disabled unless you lived apart from your spouse for the entire year.
- 6) You cannot take the credit for adoption expenses in most instances.
- You may have to include in income more of your social security benefits (or any

equivalent railroad retirement benefits) than you would on a joint return.

#### Individual retirement arrangements (IRAs). If:

- 1) You and your spouse lived together during the year,
- 2) You file separate returns, and
- 3) Either of you was covered by an employer retirement plan during the year,

you may not be able to deduct contributions to your individual retirement arrangement (IRÁ). See Deductible Contributions in Publication 590, Individual Retirement Arrangements (IRAs).

Rental activity losses. If your rental of real estate is a passive activity, you can generally offset a loss of up to \$25,000 against your nonpassive income if you actively participate in the activity. However, married persons filing separate returns who lived together at any time during the year cannot claim this offset. Married persons filing separate returns who lived apart at all times during the year are each allowed a \$12,500 maximum offset for passive real estate activities. See Rental Activities in Publication 925, Passive Activity and At-Risk Rules.

#### **Joint Return After** Separate Returns

You can change your filing status by filing an amended return using Form 1040X.

If you or your spouse (or each of you) file a separate return, you can change to a joint return any time within 3 years from the due date of the separate return or returns. This does not include any extensions. A separate return includes a return filed by you or your spouse claiming married filing separately, single, or head of household filing status.

#### Separate Returns After Joint Return

Once you file a joint return, you cannot choose to file separate returns for that year after the due date of the return.

Exception. A personal representative for a decedent can change from a joint return elected by the surviving spouse to a separate return for the decedent. The personal representative has one year from the due date of the return to make the change. See Publication 559 for more information on filing income tax returns for a decedent.

## Head of Household

You may be able to file as head of household if you are unmarried or considered unmarried on the last day of the year. In addition, you must have paid more than half the cost of keeping up a home for you and a qualifying person for more than half the year.



If you qualify to file as head of TIP household, your tax rate usually will be lower than the rates for single or married filing separately. You will also receive a higher standard deduction than if you file as single or married filing separately.

If you file as head of household, you can use either Form 1040A or Form 1040. Indi-

cate your choice of this filing status by checking the box on line 4 of either form. Use the Head of a household column of the Tax Table or Schedule Z of the Tax Rate Schedules, to figure your tax.

Considered unmarried. You are considered unmarried on the last day of the tax year if you meet **all** of the following tests.

- 1) You file a separate return.
- 2) You paid more than half the cost of keeping up your home for the tax year.
- 3) Your spouse did not live in your home during the last 6 months of the tax year. Your spouse is considered to live with you if he or she is temporarily absent due to special circumstances. See Temporary absences, later.
- 4) Your home was, for more than half the year, the main home of your child, stepchild, adopted child, or foster child for whom you can claim an exemption. (See Home of qualifying person, later.) However, you can still meet this test if you cannot claim an exemption for your child only because:
  - You state in writing to the noncusa) todial parent that he or she may claim an exemption for the child, or
  - The noncustodial parent provides b) at least \$600 support for the dependent and claims an exemption for the dependent under a pre-1985 divorce or separation agreement.

The rules to claim an exemption for a dependent are explained later under Exemptions for Dependents.

Note. If you were considered married for part of the year and lived in a community property state (listed earlier under Separate Returns), special rules may apply in determining your income and expenses. See Publication 555 for more information.

Nonresident alien spouse. You are considered unmarried for head of household purposes if your spouse was a nonresident alien at any time during the year and you do not choose to treat your nonresident spouse as a resident alien. However, your spouse is not a qualifying person for head of household purposes. You must have another qualifying person and meet the other tests to be eligible to file as a head of household.

You are considered married if you choose to treat your spouse as a resident alien. See Nonresident Spouse Treated as a Resident in chapter 1 of Publication 519.

#### Qualifying Person

See Table 4 to see who is a gualifying person.

Home of qualifying person. Generally, the relative must live with you for more than half of the year to be a qualifying person.

Special rule for parent. You may be eligible to file as head of household even if the parent for whom you can claim an exemption does not live with you. You must pay more than half the cost of keeping up a home that was the main home for the entire year for your father or mother. You are keeping up a

main home for your father or mother if you pay more than half the cost of keeping your parent in a rest home or home for the elderly.

Temporary absences. You and your relative are considered to live together even if one or both of you are temporarily absent from your household due to special circumstances such as illness, education, business, vacation, and military service. It must be reasonable to assume that the absent person will return to the household after the temporary absence. You must continue to maintain the household during the absence.

Death or birth. You may be eligible to file as head of household if the individual who qualifies you for this filing status is born or dies during the year. You must have provided more than half of the cost of keeping up a home that was the individual's main home for more than half of the year, or, if less, the period during which the individual lived.

Example. You are unmarried. Your mother, for whom you can claim an exemption, lived in an apartment by herself. She died on September 2. The cost of the upkeep of her apartment for the year until her death was \$6,000. You paid \$4,000 and your brother paid \$2,000. Your brother made no other payments towards your mother's support. Your mother had no income. Because you paid more than half of the cost of keeping up your mother's apartment from January 1 until her death, and you can claim an exemption for her, you can file as a head of household.

### Keeping Up a Home

You are keeping up a home only if you pay more than half of the cost of its upkeep. You can determine whether you paid more than half of the cost of keeping up a home by using the Cost of Maintaining a Household worksheet, later.

Costs you include. Include in the cost of upkeep expenses such as rent, mortgage interest, taxes, insurance on the home, repairs, utilities, and food eaten in the home.

Costs you do not include. Do not include in the cost of upkeep expenses such as clothing, education, medical treatment, vacations, life insurance, or transportation. Also, do not include the rental value of a home you own or the value of your services or those of a member of your household.

#### Cost of Maintaining a Household

Amount

	You Paid	Total Cost
Property taxes	\$	\$
Mortgage interest expense Rent		
Utility charges		
Upkeep and repairs		
Property insurance		
Food consumed		
on the premises		
Other household expenses Totals	\$	<u>\$</u>
Minus total amount you paid Amount others paid		() \$

If you paid more than half the total cost, you meet the requirement of maintaining a household.

#### Table 4. Qualifying Person

Each of the following individuals can be a qualifying person.\*

Your child, grandchild, stepchild, or adopted child. If he or she is	Your foster child. If he or she is	Your parent, grandparent, brother, sister, stepbrother, stepsister, stepmother, stepfather, mother-in-law, father-in-law, half brother, half sister, brother-in-law, sister-in-law, or daughter-in-law. lf	Your uncle, aunt, nephew, or niece. If
Single, he or she is a qualifying person even if you cannot claim an exemption for the child.	Single, he or she is not a qualifying person unless you can claim an exemption for the child.	You can claim an exemption for the relative, he or she is a qualifying person.	He or she is related to you by blood and you can claim an exemption for him or her. (You are related by blood to an uncle or aunt if he or she is the brother or sister of your mother
Married, you must be able to clair unless the child's other parent cla special rules for a noncustodial pa Test for Divorced or Separated Pa	ims the exemption under the arent discussed under Support	-	or father. You are related by blood to a nephew or niece if he or she is the child of your brother or sister.)

\*A person cannot qualify more than one taxpayer to use the head of household filing status for any tax year.

If you can only claim an exemption for a person under a multiple support agreement, that person cannot be a qualifying person. See Multiple Support Agreement.

## Qualifying Widow(er) With Dependent Child

If your spouse died in 1997, you can use married filing jointly as your filing status for 1997 if you would otherwise qualify to use that status. The year of death is the last year for which you can file jointly with your deceased spouse. See *Married Filing Jointly*, earlier.

You may be eligible to use *qualifying widow(er) with dependent child* as your filing status for 2 years following the year of death of your spouse. For example, if your spouse died in 1996 and you have not remarried, you may be able to use this filing status for 1997 and 1998. The rules for filing as a qualifying widow(er) with dependent child are explained in more detail later.

This filing status entitles you to use joint return tax rates and the highest standard deduction amount (if you do not itemize deductions). This status does not entitle you to file a joint return.

If you file as a qualifying widow(er) with dependent child, you can use either Form 1040A or Form 1040. Indicate your filing status by checking the box on line 5 of either form. Write the year your spouse died in the space provided on line 5. Use the *Married filing jointly* column of the Tax Table or *Schedule Y-1* of the Tax Rate Schedules to figure your tax.

**Eligibility rules.** You are eligible to file as a qualifying widow(er) with dependent child if you meet all of the following tests.

- You were entitled to file a joint return with your spouse for the year your spouse died. It does not matter whether you actually filed a joint return.
- You did not remarry before the end of the tax year for which you are filing the return.
- You have a child, stepchild, adopted child, or foster child for whom you can claim an exemption.
- 4) You paid more than half of the cost of keeping up a home that is the main

home for you and that child for the entire year, except for temporary absences. See *Temporary absences* and *Keeping Up a Home,* discussed earlier, under *Head of Household.* 

*Note.* As mentioned earlier, this filing status is only available for 2 years following the year of death of your spouse.

**Example.** John Reed's wife died in 1995. John has not remarried. He has continued during 1996 and 1997 to keep up a home for himself and his child for whom he can claim an exemption. For 1995 he was entitled to file a joint return for himself and his deceased wife. For 1996 and 1997 he can file as a qualifying widower with a dependent child. After 1997 he can file as head of household if he qualifies.

**Death or birth.** You may be eligible to file as a qualifying widow(er) with dependent child if the child who qualifies you for this filing status is born or dies during the year. You must have provided more than half of the cost of keeping up a home that was the child's main home during the entire part of the year he or she was alive.

## **Exemptions**

Exemptions reduce your taxable income. Generally, you can deduct \$2,650 for each exemption you claim in 1997. If you are entitled to two exemptions for 1997, you would deduct \$5,300 ( $$2,650 \times 2$ ). But you may lose the benefit of part or all of your exemptions if you have a high taxable income. See *Phaseout of Exemptions*, later.

There are two types of exemptions: personal exemptions and exemptions for dependents. While these are both worth the same amount, different rules, discussed later, apply to each type.

You usually can claim exemptions for yourself, your spouse, and each person you can claim as a dependent. If you are entitled to claim an exemption for a dependent (such as your child), that dependent cannot claim a personal exemption on his or her own tax return.

**How to claim exemptions.** How you claim an exemption on your tax return depends on which form you file.

**Form 1040EZ filers.** If you file Form 1040EZ, the exemption amount is combined with the standard deduction and entered on line 5.

*Form 1040A filers.* If you file Form 1040A, complete lines 6a through 6d. Follow the Form 1040A instructions. The total number of exemptions you can claim is the total in the box on line 6d. Also complete line 21 by multiplying the number in the box on line 6d by \$2,650.

**Form 1040 filers.** If you file Form 1040, complete lines 6a through 6d. Follow the Form 1040 instructions. On line 37, multiply the total exemptions shown in the box on line 6d by \$2,650 and enter the result. If your adjusted gross income is \$90,900 or more, see *Phaseout of Exemptions*, later.

**U.S. citizen or resident.** If you are a U.S. citizen or resident, or a resident of Canada or Mexico, you may qualify for any of the exemptions discussed here.

Nonresident aliens. Generally, if you are a nonresident alien (other than a resident of Canada or Mexico, or certain residents of India, Japan, or Korea), you can qualify for only one personal exemption for yourself. You cannot claim exemptions for a spouse or dependents.

These restrictions do not apply if you are a nonresident alien married to a citizen or resident of the United States and have chosen to be treated as a resident of the United States.

For information on exemptions if you are a nonresident alien, see chapter 5 in Publication 519.

**Dual-status taxpayers.** If you have been both a nonresident alien and a resident alien in the same tax year, you should get Publication 519 for information on determining your exemptions.

## **Personal Exemptions**

You are generally allowed one exemption for yourself and, if you are married, one exemption for your spouse. These are called personal exemptions.

#### Your Own Exemption

You can take one exemption for yourself unless you can be claimed as a dependent by another taxpayer.

**Single persons.** If another taxpayer is entitled to claim you as a dependent, you cannot take an exemption for yourself. This is true even if the other taxpayer does not actually claim your exemption.

**Married persons.** If you file a joint return, you can take your own exemption. If you file a separate return, you can take your own exemption only if another taxpayer is not entitled to claim you as a dependent.

#### Your Spouse's Exemption

Your spouse is never considered your dependent. You may be able to take one exemption for your spouse only because you are married.

**Joint return.** If your spouse had *any gross income*, you can claim his or her exemption only if you file a joint return.

Separate return. If you file a separate return, you can claim the exemption for your spouse only if your spouse had *no gross income* and was not the dependent of another taxpayer. This is true even if the other taxpayer does not actually claim your spouse's exemption. This is also true if your spouse is a nonresident alien.

**Death of spouse.** If your spouse died during the year, you can generally claim your spouse's exemption under the rules just explained in *Joint return* and *Separate return*.

If you remarried during the year, you cannot take an exemption for your deceased spouse.

If you are a surviving spouse without gross income and you remarry, you can be claimed as an exemption on both the final separate return of your deceased spouse and the separate return of your new spouse whom you married in the same year. If you file a joint return with your new spouse, you can be claimed as an exemption only on that return.

Final decree of divorce or separate maintenance during the year. If you obtained a final decree of divorce or separate maintenance by the end of the year, you cannot take your former spouse's exemption. This rule applies even if you provided all of your former spouse's support.

# Exemptions for Dependents

You are allowed one exemption for each person you can claim as a dependent.

You can claim an exemption for a person if **all five** of the exemption tests, discussed later, are met. You can take an exemption for your dependent even if your dependent files a return. But that dependent cannot claim his or her personal exemption if you are entitled to do so. However, see *Joint Return Test,* later.

Child born alive. If your child was born alive during the year, and the exemption tests are met, you can take the full exemption. This is true even if the child lived only for a moment. Whether your child was born alive depends on state or local law. There must be proof of a live birth shown by an official document, such as a birth certificate.

Stillborn child. You cannot claim an exemption for a stillborn child.

**Death of dependent.** If your dependent died during the year and otherwise qualified as your dependent, you can take an exemption for your dependent.

*Example.* Your dependent mother died on January 15. You can take a full exemption for her on your return.

Housekeepers, maids, or servants. If these people work for you, you cannot claim exemptions for them.

#### **Exemption Tests**

The following five tests must be met for you to claim an exemption for a dependent:

- 1. Member of Household or Relationship Test
- 2. Citizenship Test
- 3. Joint Return Test
- 4. Gross Income Test
- 5. Support Test

#### 1. Member of Household or Relationship Test

To meet this test, a person must live with you for the entire year as a member of your household or be related to you. If at any time during the year the person was your spouse, that person cannot be your dependent. However, see *Personal Exemptions*, earlier.

**Temporary absences.** You and another person live together even if either (or both) of you are temporarily absent due to special circumstances. Temporary absences due to special circumstances include absences because of illness, education, business, vacation, and military service.

If the person is placed in a nursing home for an indefinite period of time to receive constant medical care, the absence is considered temporary.

**Death or birth.** A person who died during the year, but was a member of your household until death, will meet the member of household test. The same is true for a child who was born during the year and was a member of your household for the rest of the year. The test is also met if a child would have been a member except for any required hospital stay following birth.

**Test not met.** A person does not meet the member of household test if at any time during your tax year the relationship between you and that person violates local law.

**Relatives not living with you.** A person related to you in any of the following ways does not have to live with you for the entire year

as a member of your household to meet this test.

- ÿ Your child, grandchild, great grandchild, etc. (a legally adopted child is considered your child)
- ÿ Your stepchild
- ÿ Your brother, sister, half brother, half sister, stepbrother, or stepsister
- ÿ Your parent, grandparent, or other direct ancestor, but not foster parent
- ÿ Your stepfather or stepmother
- ÿ A brother or sister of your father or mother
- ÿ A son or daughter of your brother or sister
- ÿ Your father-in-law, mother-in-law, son-inlaw, daughter-in-law, brother-in-law, or sister-in-law

Any of these relationships that were established by marriage are not ended by death or divorce.

Adoption. Before legal adoption, a child is considered to be your child if he or she was placed with you for adoption by an authorized agency. Also, the child must have been a member of your household. If the child was not placed with you by an authorized agency, the child will meet this test only if he or she was a member of your household for your entire tax year.

**Foster individual.** A foster child or adult must live with you as a member of your household for the entire year to qualify as your dependent. For this test, a foster child is one who is in your care that you care for as your own child. It does not matter how the child became a member of the household. You cannot claim an exemption for a child who is not your dependent.

**Cousin.** You can claim an exemption for your cousin only if he or she lives with you as a member of your household for the entire year. A cousin is a descendant of a brother or sister of your father or mother and does not qualify under the relationship test.

**Joint return.** If you file a joint return, you do not need to show that a person is related to both you and your spouse. You also do not need to show that a person is related to the spouse who provides support.

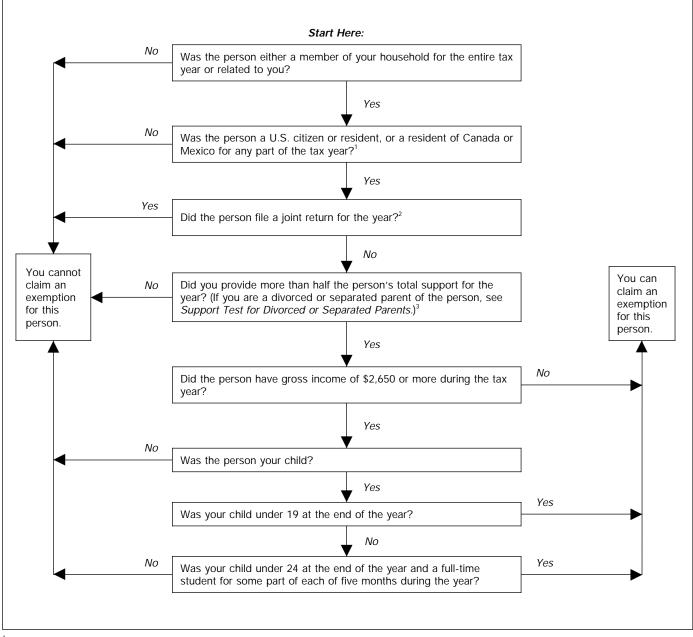
For example, your spouse's uncle who receives more than half of his support from you may be your dependent, even though he does not live with you. However, if you and your spouse file **separate returns**, your spouse's uncle can be your dependent only if he is a member of your household and lives with you for your entire tax year.

#### 2. Citizenship Test

To meet the citizenship test, a person must be a U.S. citizen or resident, or a resident of Canada or Mexico, for some part of the calendar year in which your tax year begins.

**Children's place of residence.** Children usually are citizens or residents of the country of their parents.

If you were a U.S. citizen when your child was born, the child may be a U.S. citizen although the other parent was a nonresident



<sup>1</sup>If the person was your legally adopted child and lived in your home as a member of your household for the entire tax year, answer "yes" to this question. <sup>2</sup>If neither the person nor the person's spouse is required to file a return, but they file a joint return only to claim a refund of tax withheld, answer "no" to this question.

<sup>3</sup>Answer "yes" to this question if you meet the multiple support requirements under *Multiple Support Agreement*.

alien and the child was born in a foreign country. If so, and the other exemption tests are met, you can take the exemption. It does not matter if the child lives abroad with the nonresident alien parent.

If you are a U.S. citizen who has legally adopted a child who is not a U.S. citizen or resident, and the other exemption tests are met, you can take the exemption if your home is the child's main home and the child is a member of your household for your entire tax year.

Foreign students' place of residence. Foreign students brought to this country under a qualified international education exchange program and placed in American homes for a temporary period generally are not U.S. residents and do not meet the citizenship test. You cannot claim an exemption for them. However, if you provided a home for a foreign student, you may be able to take a charitable contribution deduction. See *Expenses Paid for Student Living With You* in Publication 526, *Charitable Contributions*.

#### 3. Joint Return Test

Even if the other exemption tests are met, you are generally not allowed an exemption for your dependent if he or she files a joint return.

**Example.** You supported your daughter for the entire year while her husband was in the Armed Forces. The couple files a joint

return. Even though all the other tests are met, you cannot take an exemption for your daughter.

**Exception.** The joint return test does not apply if a joint return is filed by the dependent and his or her spouse merely as a claim for refund and no tax liability would exist for either spouse on the basis of separate returns.

**Example.** Your son and his wife each had less than \$2,000 of wages and no unearned income. Neither is required to file a tax return. Taxes were taken out of their pay, so they filed a joint return to get a refund. You are allowed to take exemptions for your son and daughter-in-law if the other exemption tests are met.

#### 4. Gross Income Test

Generally, you cannot take an exemption for a dependent if that person had gross income of \$2,650 or more for the year. This test does not apply if the person is your child and is either under age 19, or a student under age 24, as discussed later.

If you file on a fiscal year basis, the gross income test applies to the calendar year in which your fiscal year begins.

**Gross income defined.** All income in the form of money, property, and services that is not exempt from tax is gross income.

In a manufacturing, merchandising, or mining business, gross income is the total net sales minus the cost of goods sold, plus any miscellaneous income from the business.

Gross receipts from rental property are gross income. Do not deduct taxes, repairs, etc., to determine the gross income from rental property.

Gross income includes a partner's share of the gross (not a share of the net) partnership income.

Gross income also includes all unemployment compensation and certain scholarship and fellowship grants. Scholarships received by degree candidates that are used for tuition, fees, supplies, books, and equipment required for particular courses are not included in gross income. For more information, see Publication 520.

Tax-exempt income, such as certain social security payments, is not included in gross income.

Disabled dependents. For this gross income test, gross income does not include income received by a permanently and totally disabled individual at a sheltered workshop. The availability of medical care must be the main reason the individual is at the workshop. Also, the income must come solely from activities at the workshop that are incident to this medical care. A sheltered workshop is a school operated by certain tax-exempt organizations, or by a state, a U.S. possession, a political subdivision of a state or possession, the United States, or the District of Columbia, that provides special instruction or training designed to alleviate the disability of the individual.

**Child defined.** For purposes of the gross income test, your child is your son, stepson, daughter, stepdaughter, a legally adopted child, or a child who was placed with you by an authorized placement agency for your legal adoption. A foster child who was a member of your household for your entire tax year is also considered your child.

**Child under age 19.** If your child is under 19 at the end of the year, the gross income test does not apply. Your child can have any amount of income and you can still claim an exemption if the other exemption tests, including the support test, are met.

**Example.** Marie, 18, earned \$3,000. Her father provided more than half her support. He can claim an exemption for her because the gross income test does not apply and the other exemption tests were met.

**Student under age 24.** If your child is a student, the gross income test does not apply if the child is under age 24 at the end of the calendar year. The other exemption tests must still be met.

**Student defined.** To qualify as a student, your child must be, during some part of each of 5 calendar months during the calendar year (not necessarily consecutive):

- A full-time student at a school that has a regular teaching staff, course of study, and regularly enrolled body of students in attendance, or
- A student taking a full-time, on-farm training course given by a school described in (1) above or a state, county, or local government.

*Full-time student defined.* A full-time student is a person who is enrolled for the number of hours or courses the school considers to be full-time attendance.

**School defined.** The term "school" includes elementary schools, junior and senior high schools, colleges, universities, and technical, trade, and mechanical schools. It does **not** include on-the-job training courses, correspondence schools, and night schools.

*Example.* James, 22, attends college as a full-time student. During the summer, James earned \$3,000. If the other exemption tests are met, his parents can take the exemption for James.

**Vocational high school students.** People who work on "co-op" jobs in private industry as a part of the school's prescribed course of classroom and practical training are considered full-time students.

**Night school.** Your child is not a full-time student while attending school only at night. However, full-time attendance at a school can include some attendance at night as part of a full-time course of study.

#### 5. Support Test

You must provide more than half of a person's total support during the calendar year to meet the support test. You figure whether you have provided more than half by comparing the amount you contributed to the person's support with the entire amount of support the person received from all sources. This amount includes the person's own funds used for support. You cannot include in your contribution any part of your child's support that is paid for by the child with the child's own wages, even if you pay the wages. See *Total Support* and *Table 5*, later.

A person's own funds are not support unless they are actually spent for support.

*Example.* Your mother received \$2,400 in social security benefits and \$300 in interest. She paid \$2,000 for lodging and \$400 for recreation.

Even though your mother received a total of \$2,700, she spent only \$2,400 for her own support. If you spent more than \$2,400 for her support and no other support was received, you have provided more than half of her support.

**Cost determines support.** The total cost, not the period of time you provide the support, determines whether you provide more than half of the support.

Year support is provided. The year you provide the support is the year you pay for it, even if you do so with borrowed money that you repay in a later year.

If you use a fiscal year to report your income, you must provide more than half of the dependent's support for the calendar year in which your fiscal year begins.

Armed Forces dependency allotments. The part of the allotment contributed by the government and the part taken out of your military pay are both considered provided by you in figuring whether you provide more than half of the support. If your allotment is used to support persons other than those you name, you can take the exemptions for them if they otherwise qualify.

**Example.** You are in the Armed Forces. You authorize an allotment for your widowed mother that she uses to support herself and your sister. If the allotment provides more than half of their support, you can take an exemption for each of them, if they otherwise qualify, even though you authorize the allotment only for your mother.

**Tax-exempt military quarters allowances.** These allowances are treated the same way as dependency allotments in figuring support. The allotment of pay and the tax-exempt basic allowance for quarters are both considered as provided by you for support.

**Tax-exempt income.** In figuring a person's total support, include tax-exempt income, savings, and borrowed amounts used to support that person. Tax-exempt income includes certain social security benefits, welfare benefits, nontaxable life insurance proceeds, Armed Forces family allotments, nontaxable pensions, and tax-exempt interest.

**Example 1.** You provide \$4,000 toward your mother's support during the year. She has earned income of \$600, nontaxable social security benefit payments of \$4,800, and tax-exempt interest of \$200. She uses all these for her support. You cannot claim an exemption for your mother because the \$4,000 you provide is not more than half of her total support of \$9,600.

**Example 2.** Your daughter takes out a student loan of \$2,500 and uses it to pay her college tuition. She is personally responsible for the loan. You provide \$2,000 toward her total support. You cannot claim an exemption for your daughter because you provide less than half of her support.

**Social security benefit payments.** If a husband and wife each receive payments that are paid by one check made out to both of them, half of the total paid is considered to be for the support of each spouse, unless they can show otherwise.

If a child receives social security benefits and uses them toward his or her own support, the payments are considered as provided by the child.

Support provided by the state (welfare, food stamps, housing, etc.). Benefits provided by the state to a needy person generally are considered to be used for support. However, payments based on the needs of the recipient will not be considered as used entirely for that person's support if it is shown that part of the payments were not used for that purpose.

Home for the aged. If you make a lump-sum advance payment to a home for the aged to take care of your relative for life and the payment is based on that person's life expectancy, the amount of your support each

### Table 5. Worksheet for Determining Support

Income of the Person You Supported		
1) Did the person you supported receive any income, such as wages, interest, dividends, pensions, rents, social security, or welfare? (If yes, complete lines 2, 3, 4, and 5. If no, go to line 6.)	🗌 Yes	🗌 No
2) Total income received	\$	
3) Amount of income used for support	\$	
4) Amount of income used for other purposes	\$	
5) Amount of income saved	\$	
(The total of lines 3, 4, and 5 should equal line 2)		
Expenses for Entire Household (where the person you supported lived)		
6) Lodging (Complete item a or b)		
a) Rent paid	\$	
b) If not rented, show fair rental value of home. If the person you supported owned the home, include this amount in line 20.	\$	
7) Food	\$	
8) Utilities (heat, light, water, etc. not included in line 6a or 6b)	\$	
9) Repairs (not included in line 6a or 6b)	\$	
<ol> <li>Other. Do not include expenses of maintaining home, such as mortgage interest, real estate taxes, and insurance.</li> </ol>	\$	
11) Total household expenses (Add lines 6 through 10)	\$	
12) Total number of persons who lived in household		
Expenses for the Person You Supported		
13) Each person's part of household expenses (line 11 divided by line 12)	\$	
14) Clothing	\$	
15) Education	\$	
16) Medical, dental	\$	
17) Travel, recreation	\$	
18) Other (specify)		
	\$	
19) Total cost of support for the year (Add lines 13 through 18)	\$	
Did You Provide More Than Half?		
20) Amount the person provided for own support (line 3, plus line 6b if the person you supported owned the home)	\$	
21) Amount others provided for the person's support. Include amounts provided by state, local, and other welfare societies or agencies. Do not include any amounts included on line 2.	\$	
22) Amount you provided for the person's support (line 19 minus lines 20 and 21)	\$	
23) 50% of line 19	\$	

**Yes.** You meet the support test for the person. If the other exemption tests are met, you may claim an exemption for the person. **No.** You do not meet the support test for the person. You cannot claim an exemption for the person unless you can do so under a multiple support agreement. See *Multiple Support Agreement* later in this publication.

year is the lump-sum payment divided by the relative's life expectancy. Your support also includes any other amounts that you provided during the year.

#### **Total Support**

To figure if you provided more than half of the support of a person, you must first determine the total support provided for that person. Total support includes amounts spent to provide food, lodging, clothing, education, medical and dental care, recreation, transportation, and similar necessities.

Generally, the amount of an item of support is the amount of the expense incurred in providing that item. Expenses that are not directly related to any one member of a household, such as the cost of food for the household, must be divided among the members of the household. For lodging, the amount of support is the fair rental value of the lodging.

**Example 1.** Grace Brown, mother of Mary Miller, lives with Frank and Mary Miller and their two children. Grace gets a fully taxable pension of \$1,500, which she spends for clothing and recreation. Grace has no other income. Frank and Mary's total food expense for the household is \$5,000. They pay Grace's medical and drug expenses of \$300. The fair rental value of the lodging provided for Grace is \$960 a year, based on the cost of similar rooming facilities. Figure Grace's total support as follows:

Fair rental value of lodging	
Clothing and recreation	
Medical expenses	300
Share of food (1/5 of \$5,000)	1,000
Total support	\$3,760

Because the support Frank and Mary provide (\$960 lodging + \$300 medical expenses + \$1,000 food = \$2,260) is more than half of Grace's \$3,760 total support, and Grace meets the other exemption tests, they can claim an exemption for her.

**Example 2.** Your parents live with you, your spouse, and your two children in a house you own. The fair rental value of your parents' share of the lodging is \$2,000 a year, which includes furnishings and utilities. Your father receives a nontaxable pension of \$4,200, which he spends equally between your mother and himself for items of support such as clothing, transportation, and recreation. Your total food expense for the household is \$6,000. Your heat and utility bills amount to \$1,200. Your mother has hospital and medical expenses of \$600, which you pay during the year. Figure your parents' total support as follows:

		ort pro-
	Father	Mother 1997
Fair rental value of lodging	\$1,000	\$1,000
Pension spent for their support	2,100	2,100
Share of food (1/6 of \$6,000)	1,000	1,000
Medical expenses for mother		600
Parents' total support	<u>\$4,100</u>	<u>\$4,700</u>

You must apply the support test separately to each parent. You provide \$2,000 (\$1,000 lodging, \$1,000 food) of your father's total support of \$4,100 — less than half. You provide \$2,600 to your mother (\$1,000 lodging, \$1,000 food, \$600 medical) — more than half of her total support of \$4,700. You meet the support test for your mother, but not your father. Heat and utility costs are included in **Lodging defined.** Lodging is the fair rental value of the room, apartment, or house in which the person lives. It includes a reasonable allowance for the use of furniture and appliances, and for heat and other utilities.

*Fair rental value defined.* This is the amount you could reasonably expect to receive from a stranger for the same kind of lodging. It is used in place of rent or taxes, interest, depreciation, paint, insurance, utilities, cost of furniture and appliances, etc. In some cases, fair rental value may be equal to the rent paid.

If you are considered to provide the total lodging, determine the fair rental value of the room the person uses, or a share of the fair rental value of the entire dwelling if the person has use of your entire home. If you do not provide the total lodging, the total fair rental value must be divided depending on how much of the total lodging you provide. If you provide only a part and the person supplies the rest, the fair rental value must be divided between both of you according to the amount each provides.

Example. Your parents live rent free in a house you own. It has a fair rental value of \$5,400 a year furnished, which includes a fair rental value of \$3,600 for the house and \$1,800 for the furniture. This does not include heat and utilities. The house is completely furnished with furniture belonging to your parents. You pay \$600 for their utility bills. Utilities are not usually included in rent for houses in the area where your parents live. Therefore, you consider the total fair rental value of the lodging to be \$6,000 (\$3,600 fair rental value of the unfurnished house, \$1,800 allowance for the furnishings provided by your parents, and \$600 cost of utilities) of which you are considered to provide \$4,200 (\$3,600 + \$600).

**Person living in his or her own home.** The total fair rental value of a person's home that he or she owns is considered support contributed by that person.

If you help to keep up the home by paying interest on the mortgage, real estate taxes, fire insurance premiums, ordinary repairs, or other items directly related to the home, or give someone cash to pay those expenses, reduce the total fair rental value of the home by those amounts in figuring that person's own contribution.

**Example.** You provide \$6,000 cash for your father's support during the year. He lives in his own home, which has a fair rental value of \$6,600 a year. He uses \$800 of the money you give him to pay his real estate taxes. Your father's contribution for his own lodging is \$5,800 (\$6,600 - \$800 for taxes).

*Living with someone rent free.* If you live with a person rent free in his or her home, you must reduce the amount you provide for support by the fair rental value of lodging he or she provides you.

**Property.** Property provided as support is measured by its fair market value. Fair market value is the price that property would sell for on the open market. It is the price that would be agreed upon between a willing buyer and a willing seller, with neither being required to act, and both having reasonable knowledge of the relevant facts.

*Capital expenses.* Capital items, such as furniture, appliances, and cars, that are bought for a person during the year can be included in total support under certain circumstances.

The following examples show when a capital item is or is not support.

**Example 1.** You buy a \$200 power lawn mower for your 13-year-old child. The child is given the duty of keeping the lawn trimmed. Because a lawn mower is ordinarily an item you buy for personal and family reasons that benefits all members of the household, you cannot include the cost of the lawn mower in the support of your child.

**Example 2.** You buy a \$150 television set as a birthday present for your 12-year-old child. The television set is placed in your child's bedroom. You include the cost of the television set in the support of your child.

**Example 3.** You pay \$5,000 for a car and register it in your name. You and your 17-year-old daughter use the car equally. Because you own the car and do not give it to your daughter but merely let her use it, you cannot include the cost of the car in your daughter's total support. However, you can include in your daughter's support your out-of-pocket expenses of operating the car for her benefit.

**Example 4.** Your 17-year-old son, using personal funds, buys a car for \$4,500. You provide all the rest of your son's support — \$4,000. Since the car is bought and owned by your son, the car's fair market value (\$4,500) must be included in his support. The \$4,000 support you provide is less than half of his total support of \$8,500. You cannot claim an exemption for your son.

**Medical insurance premiums.** Medical insurance premiums you pay, including premiums for supplementary Medicare coverage, are included in the total support you provide.

*Medical insurance benefits.* Medical insurance benefits, including basic and supplementary Medicare benefits, are not part of support.

Tuition payments and allowances under the GI Bill. Amounts veterans receive under the GI Bill for tuition payments and allowances while they attend school are included in total support.

**Example.** During the year, your son receives \$2,200 from the government under the GI Bill. He uses this amount for his education. You provide the rest of his support — \$2,000. Because GI benefits are included in total support, your son is not your dependent.

Other support items. Other items may be considered as support depending on the facts in each case. For example, if you pay someone to provide child care or disabled dependent care, you can include these payments as support, even if you claim a credit for them. For information on the credit, see Publication 503, *Child and Dependent Care Expenses.* 

#### Do Not Include in Total Support

The following items are not included in total support:

- 1) Federal, state, and local income taxes paid by persons from their own income.
- 2) Social security and Medicare taxes paid by persons from their own income.
- 3) Life insurance premiums.
- 4) Funeral expenses.
- 5) Scholarships received by your child if your child is a full-time student.
- Survivors' and Dependents' Educational Assistance payments used for the support of the child who receives them.

#### **Multiple Support Agreement**

Sometimes no one provides more than half of the support of a person. Instead, two or more persons, each of whom would be able to take the exemption but for the support test, together provide more than half of the person's support.

When this happens, you can agree that any one of you who individually provides more than 10% of the person's support, but **only one,** can claim an exemption for that person. Each of the others must sign a written statement agreeing not to claim the exemption for that year. The statements must be filed with the income tax return of the person who claims the exemption. Form **2120**, *Multiple Support Declaration*, is used for this purpose.

**Example 1.** You, your sister, and your two brothers provide the entire support of your mother for the year. You provide 45%, your sister 35%, and your two brothers each provide 10%. Either you or your sister can claim an exemption for your mother. The other must sign a Form 2120 or a written statement agreeing not to take an exemption for her. Because neither brother provides more than 10% of the support, neither can take the exemption. Your brothers do not have to sign a Form 2120 or the written statement.

**Example 2.** You and your brother each provide 20% of your mother's support for the year. The remaining 60% of her support is provided equally by two persons who are not related to her. She does not live with them. Because more than half of her support is provided by persons who cannot claim an exemption for her, no one can take the exemption.

**Example 3.** Your father lives with you and receives 25% of his support from social security, 40% from you, 24% from his brother, and 11% from a friend. Either you or your uncle can take the exemption for your father. A Form 2120 or a written statement from the one not taking the exemption must be attached to the return of the one who takes the exemption.

#### Support Test for Divorced or Separated Parents

The support test for a child of divorced or separated parents is based on special rules that apply only if:

 The parents are divorced or legally separated under a decree of divorce or separate maintenance, or separated under a written separation agreement, or lived apart at all times during the last 6 months of the calendar year,

- One or both parents provide more than half of the child's total support for the calendar year, and
- One or both parents have custody of the child for more than half of the calendar year.

"Child" is defined earlier under Gross Income Test.

This discussion does not apply if the support of the child is determined under a multiple support agreement, discussed earlier.

**Custodial parent.** The parent who has custody of the child for the greater part of the year (the custodial parent) is generally treated as the parent who provides more than half of the child's support. It does not matter whether the custodial parent actually provided more than half of the support. The noncustodial parent is the parent who has custody of the child for the shorter part of the year or who does not have custody at all.

**Custody.** Custody is usually determined by the terms of the most recent decree of divorce or separate maintenance, or a later custody decree. If there is no decree, use the written separation agreement. If neither a decree nor agreement establishes custody, then the parent who has the physical custody of the child for the greater part of the year is considered to have custody of the child. This also applies if the validity of a decree or agreement awarding custody is uncertain because of legal proceedings pending on the last day of the calendar year.

If the parents are divorced or separated during the year and had joint custody of the child before the separation, the parent who has custody for the greater part of the rest of the year is considered to have custody of the child for the tax year.

**Example 1.** Under the terms of your divorce, you have custody of your child for 10 months of the year. Your former spouse has custody for the other 2 months. You and your former spouse provide the child's total support. You are considered to have provided more than half of the support of the child. However, see *Noncustodial parent*, later.

**Example 2.** You and your former spouse provided your child's total support for 1997. You had custody of your child under your 1993 divorce decree, but on August 31, 1997, a new custody decree granted custody to your former spouse. Because you had custody for the greater part of the year, you are considered to have provided more than half of your child's support.

**Noncustodial parent.** The noncustodial parent will be treated as providing more than half of the child's support if:

- The custodial parent signs a written declaration that he or she will not claim the exemption for the child, and the noncustodial parent attaches this written declaration to his or her return,
- A decree or agreement went into effect after 1984 and states the noncustodial parent can claim the child as a dependent without regard to any condition, such as payment of support, or
- A decree or agreement executed before 1985 provides that the noncustodial parent is entitled to the exemption, and he or she provides at least \$600 for the

child's support during the year, unless the pre-1985 decree or agreement is modified after 1984 to specify that this provision will not apply.

**Example.** Under the terms of your 1983 divorce decree, your former spouse has custody of your child. The decree specifically states that you are entitled to the exemption. You provide at least \$600 in child support during the calendar year. You are considered to have provided more than half of the child's support.

Written declaration. The custodial parent should use Form 8332, Release of Claim to Exemption for Child of Divorced or Separated Parents, or a similar statement, to make the written declaration to release the exemption to the noncustodial parent. The noncustodial parent must attach the form or statement to his or her tax return.

The exemption can be released for a single year, for a number of specified years (for example, alternate years), or for all future years, as specified in the declaration. If the exemption is released for more than one year, the original release must be attached to the return of the noncustodial parent for the first year, and a copy of the release must be attached to the return for each succeeding taxable year for which the noncustodial parent claims the exemption.

**Children who did not live with you.** You must attach Form 8332 or a similar statement to your return. If your divorce decree or separation agreement went into effect after 1984 and it unconditionally states that you can claim the child as your dependent, you can attach a copy of the following pages from the decree or agreement instead:

- 1) Cover page (write the other parent's social security number on this page),
- 2) The page that states you can claim the child as your dependent, and
- 3) Signature page with the other parent's signature and the date of the agreement.

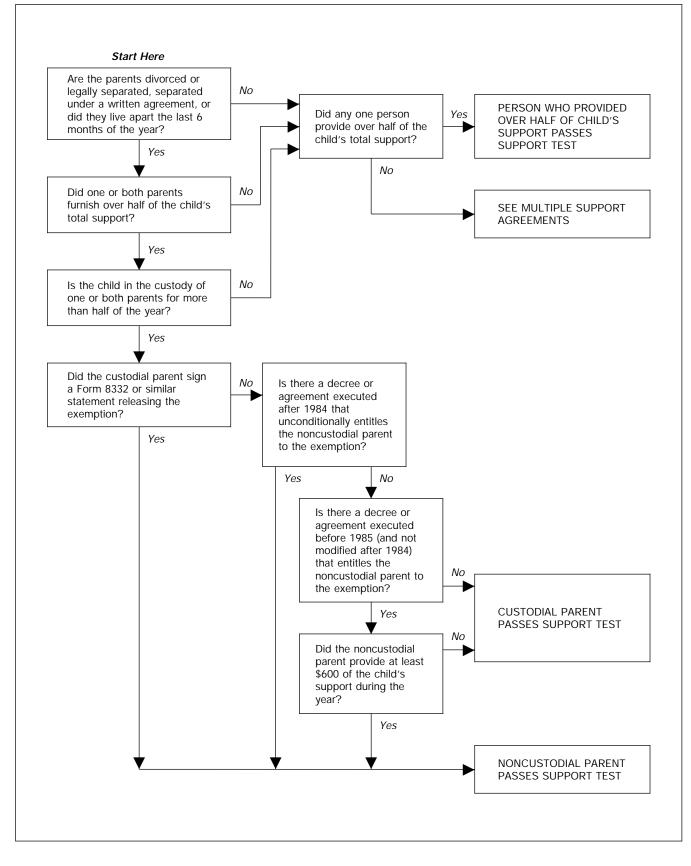
**Child support.** All child support payments actually received from the noncustodial parent are considered used for the support of the child.

**Example.** The noncustodial parent provides \$1,200 for the child's support. This amount is considered support provided by the noncustodial parent even if the \$1,200 was actually spent on things other than support.

**Paid in a later year.** If you fail to pay child support in the year it is due, but pay it in a later year, any payment of the overdue amount is not child support either for the year it was due or for the year in which it is paid. It is payment of an amount owed to the custodial parent, but it is not child support provided by you.

**Example.** You owed but failed to pay child support last year. This year, you pay all of the amount owed from last year and the full amount due for this year. Your payment of this year's child support counts as child support for this year, but the payment of the amount owed from last year does not count as child support either for this year or for last year.

**Third-party support.** Support provided by a third party for a divorced or separated parent is not included as support provided by



that parent. However, see Remarried parent, below.

Example. You are divorced. During the entire year you and your child live with your mother in a house she owns. The fair rental value of the lodging provided by your mother for your child is \$3,000. The home provided by your mother is not included in the amount of support you provide.

Remarried parent. If you remarry, the support provided by your new spouse is treated as provided by you.

Example. You have two children from a former marriage who live with you. You have remarried and are living in a home owned by your new spouse. The fair rental value of the home provided to the children by your new spouse is treated as provided by you.

Home jointly owned. If you and your former spouse have the right to use and live in the home, each of you is considered to provide half of your child's lodging. However, if the divorce decree gives only you the right to use and live in the home, you are considered to provide your child's entire lodging. It does not matter if the legal title to the home remains in the names of both parents.

## Phaseout of Exemptions

The amount you can claim as a deduction for exemptions is phased out once your adjusted gross income (AGI) goes above a certain level for your filing status. These levels are as follows:

	AGI Level
	Which Reduces
Filing Statusÿ	Exemption Amount
Married filing separately	\$ 90,900 <b>ÿ</b>
Single	121,200 <b>ÿ</b>
Head of household	151,500 <b>ÿ</b>
Married filing jointly	
Qualifying widow(er)	181,800 <b>ÿ</b>

You must reduce the dollar amount of your exemptions by 2% for each \$2,500, or part of \$2,500, (\$1,250 if you are married filing separately), that your AGI exceeds the amount shown above for your filing status. If your AGI exceeds the amount shown earlier by more than \$122,500 (\$61,250 if married filing separately), the amount of your deduction for exemptions is reduced to zero.

If your AGI exceeds the level for your filing status, use Table 6 to figure the amount of your deduction for exemptions.

## Social Security Numbers for Dependents

You must list the social security number (SSN) of any person for whom you claim an exemption in column (2) of line 6c of your Form 1040 or Form 1040A.




If you do not list the dependent's SSN when required or if you list an incor-CAUTION rect SSN, the exemption may be disallowed.

If your child was born and died in 1997, and you do not have an SSN for the child, you may attach a copy of the child's birth certificate instead. If you do, enter "DIED" in column 2 of line 6c of your Form 1040 or Form 1040A.

Note. If your dependent does not have and cannot get an SSN, you must list the individual taxpayer identification number (ITIN)

#### Table 6. Deduction for Exemptions Worksheet



or adoption taxpayer identification number (ATIN) instead of an SSN. See Taxpayer identification numbers for aliens, or Taxpayer identification number for adoptees, later.

No social security number. If a person for whom you expect to claim an exemption on your return does not have an SSN, either you or that person should apply for an SSN as soon as possible by filing Form SS-5, Application for a Social Security Card, with the Social Security Administration (SSA). Information about applying for an SSN and Form SS-5 is available at your local SSA office.

It usually takes about 2 weeks to get an SSN. If you do not have a required SSN by the filing due date, you can file Form 4868 for an extension of time to file.

Taxpayer identification numbers for aliens. If your dependent is a resident or nonresident alien who does not have and is not eligible to get an SSN, the IRS will issue your dependent an individual taxpayer identification number (ITIN) instead of an SSN. Write the number in column (2) of line 6c of your Form 1040 or Form 1040A. To apply for an ITIN, use Form W-7, Application for IRS Individual Taxpayer Identification Number.

It usually takes about 30 days to get an ITIN.

identification number Taxpaver for adoptees. If you have a child who was placed with you by an authorized adoption agency, you may be able to claim an exemption for the child. However, if you do not know the child's SSN, you must get an adoption taxpayer identification number (ATIN) for the child from the IRS. See Form W-7A, Application for Taxpayer Identification Number for Pending Adoptions for details.

Dependents living in Mexico or Canada. If you claim an exemption for a dependent who lives in Mexico, enter "MX " instead of a number in column (4) of line 6c of your Form 1040 or Form 1040A. If you claim an exemption for a dependent who lives in Canada, enter "CN " instead of a number in column (4) of line 6c of your Form 1040 or Form 1040A.

## Standard Deduction

Most taxpayers have a choice of either taking a standard deduction or itemizing their deductions. The standard deduction is a dollar amount that reduces the amount of income on which you are taxed. It is a benefit that eliminates the need for many taxpayers to itemize actual deductions, such as medical expenses, charitable contributions, or taxes, on Schedule A of Form 1040. The standard deduction is higher for taxpayers who are 65 or older or blind. If you have a choice, you should use the method that gives you the lower tax.

You benefit from the standard de-TIP duction if your standard deduction is more than the total of your allowable itemized deductions.

Persons not eligible for the standard deduction. Your standard deduction is zero and you should itemize any deductions you have if:



- 1) You are married and filing a separate return, and your spouse itemizes deductions.
- 2) You are filing a tax return for a short tax year on account of a change in your annual accounting period, or
- You are a nonresident or dual-status al-3) ien during the year. You are considered a dual-status alien if you were both a nonresident and resident alien during the year.

If you are a nonresident alien who is married to a U.S. citizen or resident at the end of the year, you can choose to be treated as a U.S. resident. (See Publication 519.) If you make this choice, you can take the standard deduction.



If an exemption for you can be claimed on another person's return (such as your parents' return), your standard deduction may be limited. See Standard Deduction for Dependents, later in this section.

Standard deduction amount. The standard deduction amounts for most taxpayers are shown in Table 7.

The amount of the standard deduction for a decedent's final tax return is the same as it would have been had the decedent continued to live. However, if the decedent was not 65 or older at the time of death, the higher standard deduction for age cannot be claimed.

Higher standard deduction for age (65 or older). If you do not itemize deductions, you are entitled to a higher standard deduction if you are age 65 or older at the end of the year. You are considered 65 on the day before your 65th birthday. Therefore, you can take a higher standard deduction for 1997 if your 65th birthday was on or before January 1, 1998.

Use Table 8 to figure the standard deduction amount.

Higher standard deduction for blindness.

If you are blind on the last day of the year and you do not itemize deductions, you are entitled to a higher standard deduction. Use Table 8. You qualify for this benefit if you are totally or partly blind.

Totally blind. If you are totally blind, attach a statement to this effect to your return.

Partly blind. If you are partly blind, you must submit with your return each year a certified statement from an eye physician or registered optometrist that:

- You cannot see better than 20/200 in the 1) better eye with glasses or contact lenses, or
- 2) Your field of vision is not more than 20 degrees.

If your eye condition will never improve beyond these limits, you can avoid having to get a new certified statement each year by having the examining eye physician include this fact in the certification you attach to your return. In later years just attach a statement referring to the certification. You should keep a copy of the certification in your records.

If your vision can be corrected beyond these limits only by contact lenses that you can wear only briefly because of pain, infection, or ulcers, you can take the higher standard deduction for blindness if you otherwise qualify.

Spouse 65 or older or blind. You can take the higher standard deduction if your spouse is age 65 or older or blind and:

- 1) You file a joint return, or
- You file a separate return, your spouse 2) had no gross income, and an exemption for your spouse could not be claimed by another taxpayer.

You cannot claim the higher standard deduction for an individual other than yourself and your spouse.

Example 1. Larry, 46, and Donna, 33, are filing a joint return for 1997. Neither is blind. They decide not to itemize their deductions. They use Table 7. Their standard deduction is \$6,900.

Example 2. Assume the same facts as in Example 1, except that Larry is blind at the end of 1997. Larry and Donna use Table 8. Their standard deduction is \$7,700.

Example 3. Bill and Terry are filing a joint return for 1997. Both are over age 65. Neither is blind. If they do not itemize deductions, they use Table 8. Their standard deduction is \$8,500.

## **Standard Deduction** for Dependents

The standard deduction for an individual for whom an exemption can be claimed on another person's tax return is generally limited to the greater of (a) \$650, or (b) the individual's earned income for the year (but not more than the regular standard deduction amount, generally \$4,150).

However, if you are 65 or older or blind, your standard deduction may be higher.

If an exemption for you can be claimed on someone else's return, use Table 9 to determine your standard deduction.

Earned income defined. Earned income is salaries, wages, tips, professional fees and other amounts received as pay for work you actually perform.

For purposes of the standard deduction. earned income also includes any part of a scholarship or fellowship grant that you must include in your gross income. See Publication 520 for more information on what qualifies as a scholarship or fellowship grant.

**Example 1.** Michael is single. His parents claim an exemption for him on their 1997 tax return. He has interest income of \$780 and wages of \$150. He has no itemized deductions. Michael uses Table 9 to find his standard deduction. It is \$650 because the greater of \$650 and his earned income (\$150) is \$650.

Example 2. Joe, a 22-year-old full-time college student, is claimed on his parents' 1997 tax return. Joe is married and files a separate return. His wife does not itemize deductions on her separate return.

Joe has \$1,500 in interest income and wages of \$3,600. He has no itemized deductions. Joe finds his standard deduction by using Table 9. He enters his earned income, \$3,600, on line 1. On line 3 he enters \$3,600, the larger of his earned income and \$650. Since Joe is married filing a separate return, he enters \$3,450 on line 4. On line 5a he enters \$3,450 as his standard deduction because it is smaller than \$3,600, his earned income.

Amy, who is single, is Example 3. claimed on her parents' 1997 tax return. She is 18 years old and blind. She has interest income of \$1,300 and wages of \$3,000. She has no itemized deductions. Amy uses Table 9 to find her standard deduction. She enters her wages of \$3,000 on line 1. On line 3 she enters \$3,000, the larger of her wages on line 1 and the \$650 on line 2. Since she is single, Amy enters \$4,150 on line 4. She enters \$3,000 on line 5a. This is the smaller of the amounts on lines 3 and 4. Because she checked one box in the top part of the worksheet, she enters \$1,000 on line 5b. She then adds the amounts on lines 5a and 5b and enters her standard deduction of \$4,000 on line 5c.

## Who Should Itemize

You should itemize deductions if your total deductions are more than the standard deduction amount. You should itemize if you do not qualify for the standard deduction, as discussed earlier under Persons not eligible for the standard deduction.

You should first figure your itemized deductions and compare that amount to your standard deduction to make sure you are using the method that gives you the greater benefit.

You may be subject to a limit on some of your itemized deductions if your CAUTION adjusted gross income (AGI) is more than \$121,200 (\$60,600 if you are married filing separately). See the instructions for Schedule A (Form 1040), line 28, for more information on figuring the correct amount of your itemized deductions.

When to itemize. You may benefit from itemizing your deductions on Schedule A of Form 1040 if you:

- 1) Do not qualify for the standard deduction, or the amount you can claim is limited.
- 2) Had large uninsured medical and dental expenses during the year,
- 3) Paid interest and taxes on your home,
- 4) Had large unreimbursed employee business expenses or other miscellaneous deductions,
- 5) Had large uninsured casualty or theft losses,
- 6) Made large contributions to qualified charities, or
- Have total itemized deductions that are 7) more than the highest standard deduction to which you otherwise are entitled.

If you decide to itemize your deductions, complete Schedule A and attach it to your Form 1040. Enter the amount from Schedule A, line 28, on Form 1040, line 35.

Itemizing for state tax or other purposes. If you choose to itemize even though your itemized deductions are less than the amount of your standard deduction, write "IE" (itemized elected) next to line 35 (Form 1040).

#### Table 7. Standard Deduction Chart for Most People\*

If Your Filing Status is:	Your Standard Deduction is:
Single	\$4,150
Married filing joint return or Qualifying widow(er) with dependent child	6,900
Married filing separate return	3,450
Head of household	6,050

\*DO NOT use this chart if you were 65 or older or blind, OR if someone else can claim an exemption for you (or your spouse if married filing jointly).

#### Table 8. Standard Deduction Chart for People Age 65 or Older or Blind\*

Check the correct number of boxes below. Then go to the chart. You 65 or older Blind			
Your spouse, if claimir spouse's exemption		Blind	
Total number of boxe	es you checked	]	
	And the Number		
If Your	in the Box	Your Standard	
Filing Status is:	Above is:	Deduction is:	
Single	1	\$5,150	
	2	6,150	
Married filing joint	1	7,700	
return or Qualifying	2	8,500	
widow(er) with	3	9,300	
dependent child	4	10,100	
Married filing	1	4,250	
separate return	2	5,050	
-	3	5,850	
	4	6,650	
Head of household	1	7,050	
	2	8,050	

\*If someone else can claim an exemption for you (or your spouse if married filing jointly), use Table 9, instead.

**Changing your mind.** If you do not itemize your deductions and later find that you should have itemized — or if you itemize your deductions and later find you should not have — you can change your return by filing Form 1040X.

Married persons who filed separate returns. You can change methods of taking deductions only if you and your spouse both make the same changes. Both of you must file a consent to assessment for any additional tax either one may owe as a result of the change.

You and your spouse can use the method that gives you the lower total tax, even though one of you may pay more tax than the other. You both must use the same method of claiming deductions. If one itemizes deductions, the other should itemize because he or she will not qualify for the standard deduction (see *Persons not eligible for the standard deduction*, earlier). How To Get More Information

You can get help from the IRS in several ways.

Free publications and forms. To order free publications and forms, call 1–800–TAX-FORM (1–800–829–3676). You can also write to the IRS Forms Distribution Center nearest you. Check your income tax package for the address. Your local library or post office also may have the items you need.

For a list of free tax publications, order Publication 910, *Guide to Free Tax Services.* 

#### Table 9. Standard Deduction Worksheet for Dependents\*

If you were 65 or older or blind, check the correct number of boxes below. Then go to the worksheet.		
You	65 or older	Blind
Your spouse, if claiming		
spouse's exemption	65 or older	Blind
Total number of boxes	you checked	
1. Enter your earned income (defined below). If none, enter -0		1
2. Minimum amount		<b>2</b> \$650
3. Enter the larger of lin	e 1 or line 2.	3
4. Enter the amount shown below		4
<ul> <li>for your filing status.</li> <li>Single, enter \$4,150</li> </ul>	<b>)</b>	
<ul> <li>Married filing separate return, enter \$3,450</li> </ul>		
<ul> <li>Married filing jointly or Qualifying widow(er)</li> </ul>		
<ul> <li>with dependent child,</li> <li>Head of household,</li> </ul>		
5. Standard deduction.		
a. Enter the smaller of		5a
If under 65 and no		
This is your standa		
Otherwise, go on to <b>b.</b> If 65 or older or bli		5b.
\$1,000 (\$800 if ma		····
widow(er) with dep	endent child) by	
the number in the		_
c. Add lines 5a and 5 standard deductior		5c
Stanuaru ueductior	1101 1997.	

**Earned income** includes wages, salaries, tips, professional fees, and other compensation received for personal services you performed. It also includes any amount received as a scholarship that you must include in your income.

\*Use this worksheet ONLY if someone else can claim an exemption for you (or your spouse if married filing jointly).

It also contains an index of tax topics and related publications and describes other free tax information services available from IRS, including tax education and assistance programs.

If you have access to a personal computer and modem, you also can get many forms and publications electronically. See *Quick and Easy Access to Tax Help* in your income tax package for details.

**Tax questions.** You can call the IRS with your tax questions. Check your income tax package or telephone book for the local number, or you can call 1–800–829–1040.

**TTY/TDD equipment.** If you have access to TTY/TDD equipment, you can call 1–800–829–4059 to ask tax questions or to order forms and publications. See your income tax package for the hours of operation.

## Index

Α		
Absences, temporary	6,	8
Adopted child (Relationship test)		8
Adoption		8
Adoption Taxpayer Identification		
Number	. '	15
Age 65 or older 2	<u>,</u> ·	16
Armed Forces dependency allot-		
ments	. '	10

## В Blindness ..... 16

## С

Canada, resident of 7, 8,	
Capital expenses	
Child's income, parents' return	. 3
Child:	
Born alive	. 8
For head of household filing	
status	. 4
Stillborn	. 8
Support	13
Under age 19 (Gross income	
test)	10
Children who didn't live with you	13
Citizenship test	. 8
Community property states	. 5
Custodial parent	13
Custody	13

## D

## Ε

Earned income 3, 7	16
Exemption tests	8
Exemptions:	
For dependents	8
For spouse	8
In general	7
Personal	8

Phaseout of ..... 15 F For dependents ..... 3 Other situations ...... 3 Residents of Puerto Rico ...... 3 Self-employed persons ...... 2 U.S. citizens abroad ...... 3 8332 ..... 13 8814 ..... 1 8822 ..... 2 W–7A ..... 15 Foster individual ..... 8

#### G

GI Bill		12
Gross income	2,	10
Gross income test		10

#### н

Head of household	6
Help from IRS 1	7
Home, keeping up	6
Household, member of, test	

inuividual retirement arrangements	
(IRAs)	6
Individual Taxpayer Identification	
Number	15
Innocent spouse	5

#### J

•	
Joint return	5, 6, 8
Joint liability	
Signing	

Joint return test 9
K Keeping up a home 6
Lodging 12

### Μ

Marital status
Marriage annulled 4
Married persons 4, 8
Medical insurance premiums 12
Medicare benefits 12
Member of household or relation-
ship test 8
Mexico, resident of 7, 8, 15
Multiple support agreement 13

#### Ν

Noncustodial parent	. 13
Nonresident alien spouse	5,6
Nonresident aliens 2,	6, 7

## Ρ

Personal exemption	8
Phaseout of exemptions	15
Puerto Rico, residents of	3

Qualifying widow(er) with dependent child ...... 7

## R

Relationship test	8
Rental losses	6
Rental value, fair	12
Residence, sale of	3

## S

Scholarships
Self-employed persons 2
Separate returns 5, 6, 8, 17

Separated parents
Social security numbers for de-
pendents 15
Spouse:
Died 4, 5, 7, 8
Exemption for 8
Filing a joint return 5
Nonresident 5, 6
Separate return 5
Standard deduction:
Age 65 or older 16
Amount 16
Blindness 16
For dependents 16
For spouse 16
Persons not eligible 15
State benefit payments 10
Stepchild
Student 10
Support test 10, 12, 13
Divorced or separated
parents
Multiple support agreement . 13
Total support

Tax-exempt income 10
Temporary absences 6, 8
Tests for exemption
Citizenship test 8
Gross income test 10
Joint return test 9
Member of household or re-
lationship test 8
Support test 10
Total support 12

U	
Unearned income	 3
Unmarried persons	 4

#### W

Who must file	2
Who should file	З
Who should itemize	16

## Tax Publications for Individual Taxpayers

#### **General Guides**

- 1 Your Rights as a Taxpayer
- **17** Your Federal Income Tax (For Individuals)
- 225 Farmer's Tax Guide
- 334 Tax Guide for Small Business
- 509 Tax Calendars for 1998
- 553 Highlights of 1997 Tax Changes595 Tax Highlights for Commercial
- Fishermen
- 910 Guide to Free Tax Services

#### **Specialized Publications**

- 3 Armed Forces' Tax Guide
- 378 Fuel Tax Credits and Refunds
- **463** Travel, Entertainment, Gift, and Car Expenses
- 501 Exemptions, Standard Deduction, and Filing Information
- 502 Medical and Dental Expenses
- 503 Child and Dependent Care Expenses
- 504 Divorced or Separated Individuals
- 505 Tax Withholding and Estimated Tax
- 508 Educational Expenses
- 514 Foreign Tax Credit for Individuals
- 516 U.S. Government Civilian Employees Stationed Abroad
- **517** Social Security and Other Information for Members of the Clergy and Religious Workers
- 519 U.S. Tax Guide for Aliens
- 520 Scholarships and Fellowships
- 521 Moving Expenses
- 523 Selling Your Home
- **524** Credit for the Elderly or the Disabled **525** Taxable and Nontaxable Income
- 526 Charitable Contributions
- **526** Charlable Contributions **527** Residential Rental Property
- **527** Residential Rental Property **529** Miscellaneous Deductions

## **Commonly Used Tax Forms**

- **1040** U.S. Individual Income Tax Return
  - Sch A Itemized Deductions
  - Sch B Interest and Dividend Income
  - Sch C Profit or Loss From Business
  - Sch C-EZ Net Profit From Business
  - Sch D Capital Gains and Losses
  - Sch E Supplemental Income and Loss
  - Sch EIC Earned Income Credit
  - Sch F Profit or Loss From Farming
  - Sch H Household Employment Taxes
  - Sch R Credit for the Elderly or the
  - Disabled
- Sch SE Self-Employment Tax 1040EZ Income Tax Return for Single and
- Joint Filers With No Dependents
- 1040A U.S. Individual Income Tax Return Sch 1 Interest and Dividend Income for
  - Form 1040A Filers

- 530 Tax Information for First-Time Homeowners
- 531 Reporting Tip Income
- 533 Self-Employment Tax
- 534 Depreciating Property Placed in Service Before 1987
- 537 Installment Sales
- 541 Partnerships
- 544 Sales and Other Dispositions of Assets
- 547 Casualties, Disasters, and Thefts (Business and Nonbusiness)
- 550 Investment Income and Expenses551 Basis of Assets
- 551 Basis Of Assels
- 552 Recordkeeping for Individuals554 Older Americans' Tax Guide
- 555 Federal Tax Information on
- Community Property
- 556 Examination of Returns, Appeal Rights, and Claims for Refund559 Survivors, Executors, and
- 559 Survivors, Executors, and Administrators
- 561 Determining the Value of Donated Property
- 564 Mutual Fund Distributions
- **570** Tax Guide for Individuals With Income From U.S. Possessions
- 575 Pension and Annuity Income584 Nonbusiness Disaster, Casualty, and
- 584 Nonbusiness Disaster, Casualty, and Theft Loss Workbook
   587 Business Use of Your Home
- 587 Business Use of Your Home (Including Use by Day-Care Providers)
- **590** Individual Retirement Arrangements (IRAs) (Including SEP-IRAs and SIMPLE IRAs)
- **593** Tax Highlights for U.S. Citizens and Residents Going Abroad
- 594 Understanding the Collection Process596 Earned Income Credit
- **721** Tax Guide to U.S. Civil Service
- Retirement Benefits

- 901 U.S. Tax Treaties
- **907** Tax Highlights for Persons with Disabilities
- 908 Bankruptcy Tax Guide
- 911 Direct Sellers
- 915 Social Security and Equivalent Railroad Retirement Benefits
- **919** Is My Withholding Correct for 1998?
- **925** Passive Activity and At-Risk Rules
- **926** Household Employer's Tax Guide
- 926 Household Employer's Tax Guid929 Tax Rules for Children and Dependents
- **936** Home Mortgage Interest Deduction
- 946 How To Depreciate Property
- 947 Practice Before the IRS and Power of Attorney
- 950 Introduction to Estate and Gift Taxes
- 967 IRS Will Figure Your Tax
- 968 Tax Benefits for Adoption
- 1542 Per Diem Rates
- 1544 Reporting Cash Payments of Over \$10,000
- **1546** The Problem Resolution Program of the Internal Revenue Service

#### Spanish Language Publications

- **1SP** Derechos del Contribuyente
- **579SP** Cómo Preparar la Declaración de Impuesto Federal
- **594SP** Comprendiendo el Proceso de Cobro **596SP** Crédito por Ingreso del Trabajo
- 596SP Crédito por Ingreso del Trabajo
   850 English-Spanish Glossary of Words and Phrases Used in Publications Issued by the Internal Revenue Service
- 1544SP Informe de Pagos en Efectivo en Exceso de \$10,000 (Recibidos en una Ocupación o Negocio)

Income Tax Return

**Endowment Contracts** 

Distributions, and Basis)

Change of Address

Home

Deduction

Investment Interest Expense

Additional Taxes Attributable to

IRAs), Annuities, and Modified

Qualified Retirement Plans (Including

Alternative Minimum Tax-Individuals

Noncash Charitable Contributions

Nondeductible IRAs (Contributions,

Expenses for Business Use of Your

Page 19

Passive Activity Loss Limitations

Application for Automatic Extension of Time To File U.S. Individual

4868

4952

5329

6251

8283

8582

8606

8822

8829

- Sch 2Child and Dependent Care<br/>Expenses for Form 1040A FilersSch 3Credit for the Elderly or the<br/>Disabled for Form 1040A Filers
- **1040-ES** Estimated Tax for Individuals **1040X** Amended U.S. Individual Income Tax

**Employee Business Expenses** 

Unreimbursed Employee Business

Underpayment of Estimated Tax by

Child and Dependent Care Expenses

Power of Attorney and Declaration

Individuals, Estates and Trusts

Depreciation and Amortization

Return

**Expenses** 

of Representative

Moving Expenses

Sale of Your Home

2106

2119

2210

2441

2848

3903

4562

2106-EZ