

**United States General Accounting Office** 

Report to the Chairman, Committee on Ways and Means, and the Chairman, Subcommittee on Oversight, House of Representatives

October 1999

# IRS EMPLOYEE EVALUATIONS

Opportunities to Better Balance Customer Service and Compliance Objectives





**General Government Division** 



United States General Accounting Office Washington, D.C. 20548

B-281902

October 14, 1999

The Honorable Bill Archer Chairman, Committee on Ways and Means House of Representatives

The Honorable Amo Houghton Chairman, Subcommittee on Oversight Committee on Ways and Means House of Representatives

The enactment of the Internal Revenue Service Restructuring and Reform Act of 1998<sup>1</sup> signaled strong congressional concern that the Internal Revenue Service (IRS) had been overemphasizing revenue production at the expense of fairness and consideration of taxpayers. The concern centered on frontline enforcement employees who have face-to-face dealings with taxpayers during the potentially confrontational process of assessing and collecting taxes.<sup>2</sup> In response, the Commissioner of Internal Revenue is seeking to transform the agency's culture to one that more fully embraces customer service as a core organizational value. The Commissioner began this transformation by replacing IRS' old mission statement, which emphasized collecting the proper tax at the least cost, with a new one, which emphasizes providing world-class customer service by helping taxpayers understand and meet their tax responsibilities and applying the tax law with integrity and fairness. IRS has begun a number of long-range initiatives to make the new mission statement a reality, including developing new organizational performance measures and revamping the overall performance management system.

In light of this, you asked us to review the extent to which the current employee evaluation system can support the new mission statement during the period IRS will need to revamp its performance management system. Specifically, the objectives for this report are to (1) determine the relative emphasis on revenue production, efficiency, and customer service in enforcement employees' annual written evaluations;<sup>3</sup> (2) identify features

<sup>&</sup>lt;sup>1</sup>Public Law 105-206, July 22, 1998.

<sup>&</sup>lt;sup>2</sup>Enforcement employees exercise judgment regarding taxpayers' tax liability or ability to pay. Our report focuses on revenue agents and tax auditors, who deal directly with the taxpayer when auditing tax returns, and revenue officers, who deal directly with the taxpayer when collecting unpaid taxes.

<sup>&</sup>lt;sup>3</sup>We used the language of IRS' old and new mission statements to form categories for comments pertaining to revenue production, efficiency, and customer service as described in appendix I. For

	of the evaluation process that might be used to greater advantage to reinforce the importance of customer service; and (3) describe IRS initiatives to promote customer service, including those to encourage enforcement employees to be taxpayer oriented. To address these issues, we analyzed a representative sample of the two most recent enforcement employee evaluations prepared under IRS' old mission statement for the period ending June 1998. Thus, our results are most appropriately used as baseline data for determining the degree to which supervisors might need to change the way they prepare employee evaluations under the current process to better reflect IRS' new mission.
Results in Brief	IRS could take advantage of opportunities within the current evaluation process to reinforce the importance of customer service among its frontline enforcement employees. There are a number of reasons for doing so. Most importantly, the current evaluation process is not aligned with IRS' new mission statement because it emphasizes revenue production more than customer service. Also, it is uncertain when a new performance management system that IRS is planning will become fully operational. Accordingly, during the period IRS needs to put its new system in place, we are recommending that the Commissioner of Internal Revenue make better use of the current evaluation process to develop and encourage good customer service among the agency's enforcement employees.
	Enforcement employees' two most recent written evaluations for the period ending June 1998 emphasized their revenue production and efficiency skills more than their customer service skills. Based on a representative sample, we estimated that two-thirds of the comments contained in evaluations related to revenue production and efficiency issues and one-third related to customer service. Looking only at the technical skill portion of the evaluations, comments on revenue production and efficiency outnumbered customer service by about four to one. When supervisors made comments on employees' customer service skills, their comments did not emphasize the importance of taking into account the taxpayers' point of view or how well they understood the tax issues being raised by the enforcement employee.
	Available evidence indicates that four features of the current evaluation process could be used to greater advantage to reinforce the importance of customer service among enforcement employees. If the features were to

example, comments on customer service were categorized as comments regarding (1) helping taxpayers understand and meet their tax responsibilities and (2) applying the tax laws with integrity and fairness. We also included a category for interpersonal skills because IRS has emphasized that quality interactions with taxpayers are an important component of customer service.

be used more, however, IRS would need to consider the potential implications for the way in which supervisors allocate their time between these and other administrative tasks.

- The narrative portion of an employee's written evaluation provides flexibility for supervisors to focus on employees' customer service skills. Narrative is not required in all situations, and we estimate that nearly half of the employees received one or more evaluations that did not have any narrative comments.
- Midyear progress reviews, which are required, provide supervisors with opportunities to give interim feedback on aspects of case handling—including any deficiencies—in relation to customer service (and other) goals. We estimate that 65 percent of employees' files did not contain evidence that such a review was done.
- Mandatory reviews of a sampling of completed cases present another opportunity for supervisors to comment on customer service skills because these are <u>ex post facto</u> examinations of documents prepared by employees to support their case decisions. We estimate that the evaluations of about 30 percent of employees did not contain evidence that they were supported by such reviews.
- Field visits—in which the supervisor is to attend employees' face-to-face meetings with taxpayers—present an excellent opportunity to reinforce customer service. Through field visits, supervisors can directly observe employee-taxpayer interactions. As such, they are natural vehicles for providing coaching and feedback. However, field visits are optional after the employee's first year. Based on our analysis, field visits were not documented for more than 60 percent of employees during the 2-year period.

IRS has implemented a number of initiatives to promote customer service. It has revised its strategic goals; aligned them with its mission statement; and introduced organizational performance measures that are to balance customer satisfaction, employee satisfaction, and business results. In the coming years, IRS also plans to revamp its entire performance management system, including its employee evaluation process. However, it is uncertain when such a system would be fully operational. The challenges that IRS faces in making a successful transition are formidable, and the agency's track record for implementing reform is poor.

In the meantime, IRS has taken several interim actions to encourage enforcement employees to be taxpayer oriented. It has incorporated into the employee evaluation process a new retention standard relating to the fair and equitable treatment of taxpayers that employees must meet at a

	passing level to retain their jobs. Also, the Collection Division, where many enforcement employees now work, has revised the revenue officers' position description and critical job elements. While IRS has issued comprehensive guidance on how to implement the new retention standard, it has not issued similar guidance on how to implement the revised critical job elements for revenue officers, and we are recommending that it do so.
Background	The employee evaluation process is an important tool for influencing employee behavior. At IRS, as in other federal agencies, employee evaluations are the official documents used to support many personnel actions, including within-grade pay increases, performance awards, promotions, reductions-in-force, and adverse performance-based actions. As stated in IRS documents, the process is intended to accurately reflect employees' performance, facilitate their development, and improve and enhance their work.
	For enforcement (and most other IRS) employees, the evaluation process is to include an annual formal written evaluation and a midyear progress review. The annual written evaluation involves a quantitative assessment of performance, which may be supported by narrative commentary. Supervisors who complete the evaluations are to address how well employees perform a number of critical job elements, which are job skills that must be performed at or above a set standard for an employee's performance to be judged acceptable. The critical elements include technical skills—the specialized skills needed to process cases, such as workload management and case analysis—as well as customer relations, which involves interpersonal skills in dealing with taxpayers.
	The number of critical job elements on which an enforcement employee is evaluated generally has ranged from five to seven, depending on his or her job classification (e.g., tax auditor, revenue officer, or revenue agent). Each element is rated on a 5-point scale, with 1 being unacceptable and 5 being outstanding. A score of 3 is to be given for performance deemed fully successful. The evaluation forms for the types of enforcement employees we reviewed have similar formats and critical job elements, as the examples shown in appendix II illustrate. Progress reviews are also required, preferably at midyear, and are to be communicated by supervisors to each of their employees.
	IRS policy imposes several additional requirements. Notably, the supervisor who is responsible for assigning an employee's work is also responsible for preparing and signing his or her evaluation. The evaluation must be reviewed, approved, and signed by a higher level manager. And to

help ensure the accuracy and fairness of the rating, the supervisor who prepares the evaluation is to observe the performance of the employee during the rating period.<sup>4</sup>

In evaluating employee performance, supervisors are to exercise caution when describing employees' skills and contributions vis-a-vis revenue production and efficiency, so as not to improperly emphasize the accomplishment of statistical or numerical goals. IRS policy prohibits rating officials from using enforcement statistics, such as the average amount of taxes assessed or collected, in employee evaluations. However, during hearings held by the Senate Committee on Finance in September 1997, witnesses alleged that IRS' focus on enforcement statistics at the organizational level was encouraging enforcement officers to take unnecessary and inappropriate enforcement actions against taxpayers.<sup>5</sup> IRS' Internal Audit subsequently reviewed the use of such statistics by examination and collection supervisors and found an atmosphere largely driven by statistical measures. In November 1998, we reported that 75 percent of revenue agents, tax auditors, and revenue officers believed that enforcement results affected their evaluations.<sup>6</sup>

Scope and Methodology

To meet our reporting objectives, we reviewed the two most recent evaluations for each employee as of June 1998 in a statistically representative sample of 19,096 examination and collection frontline employees and the supplemental documentation supporting those evaluations. Because the confidence intervals for the different estimates vary in size, we report all of them in appendix IV. We also interviewed responsible IRS headquarters officials and 30 supervisors in 3 district offices and sent division chiefs in all 33 IRS district offices a survey on how supervisors allocated their time.

We requested comments on a draft of this report from the Commissioner of Internal Revenue. In a letter dated September 17, 1999, we received his comments, which are discussed at the end of this letter and reprinted in appendix VIII.

<sup>&</sup>lt;sup>4</sup>The procedures used in the evaluation process and the resulting personnel actions are negotiated by IRS and the National Treasury Employees Union (NTEU) and are covered by the union agreement.

<sup>&</sup>lt;sup>5</sup>The Internal Revenue Restructuring Act of 1998 prohibits IRS from using tax enforcement results to evaluate its employees or to impose or suggest production quotas or goals. This provision replaced a similar prohibition included in the Technical and Miscellaneous Revenue Act of 1988, which applied only to employees involved in collections activities and their immediate supervisors.

<sup>&</sup>lt;sup>6</sup><u>IRS Personnel Administration: Use of Enforcement Statistics in Employee Evaluations</u> (GAO/GGD-99-11, Nov. 30, 1998).

	We did our work at IRS headquarte California, Kansas-Missouri, and Ge November 1998 and June 1999 in ac government auditing standards. (Se objectives, scope, and methodology	eorgia District ( ccordance with ee app. I for mo	Offices between generally accept	ted
Employee Written Evaluations Emphasized Revenue Production and Efficiency More Than Customer Service	Our analysis of evaluations written effect showed that, overall, written emphasized revenue production an service. In addition, customer servi emphasize the importance of taking view or how well the taxpayer under the enforcement employee.	evaluations of d efficiency mo ce comments, g into account	enforcement em ore than custome when made, ofter the taxpayer's po	ployees r n did not int of
Revenue Production and	As shown in table 1, about two-thir revenue production and efficiency,	-		
Efficiency Emphasized	service. Looking only at the comme evaluations, comments on revenue customer service by about four to o relations element, we estimate that customer service and one-fourth to	production and one. <sup>7</sup> Of the cor about three-fo	d efficiency outno nments in the cus purths related to	umbered stomer
Table 1: Estimated Frequency of	evaluations, comments on revenue customer service by about four to c relations element, we estimate that	production and one. <sup>7</sup> Of the cor about three-fo	d efficiency outnuments in the cus ourths related to action and efficie	umbered stomer
Table 1: Estimated Frequency of Customer Service Comments and	evaluations, comments on revenue customer service by about four to c relations element, we estimate that	production and one. <sup>7</sup> Of the cor about three-fo	d efficiency outno nments in the cus purths related to	umbered stomer
Table 1: Estimated Frequency of	evaluations, comments on revenue customer service by about four to o relations element, we estimate that customer service and one-fourth to	production and one. <sup>7</sup> Of the cor about three-fo revenue produ	d efficiency outnuments in the custourths related to action and efficience <b>Comments</b> Revenue production and	umbered stomer ncy.
Table 1: Estimated Frequency of         Customer Service Comments and         Revenue Production and Efficiency	evaluations, comments on revenue customer service by about four to o relations element, we estimate that customer service and one-fourth to Skill element	production and one. <sup>7</sup> Of the cor about three-fo revenue produ	d efficiency outnuments in the custourths related to action and efficient <b>Comments</b> Revenue	umbered stomer
Table 1: Estimated Frequency of         Customer Service Comments and         Revenue Production and Efficiency	evaluations, comments on revenue customer service by about four to o relations element, we estimate that customer service and one-fourth to <u>Skill element</u> Technical skill	production and one. <sup>7</sup> Of the cor about three-fo revenue produ Customer service	d efficiency outnuments in the custourths related to action and efficiency Comments Revenue production and efficiency	umbered stomer ncy. 
Table 1: Estimated Frequency of         Customer Service Comments and         Revenue Production and Efficiency	evaluations, comments on revenue customer service by about four to o relations element, we estimate that customer service and one-fourth to <u>Skill element</u> <u>Technical skill</u> Manage time and workload	production and one. <sup>7</sup> Of the cor about three-fo revenue produ	d efficiency outnuments in the custourths related to action and efficience <b>Comments</b> Revenue production and	umbered stomer ncy.
Table 1: Estimated Frequency of         Customer Service Comments and         Revenue Production and Efficiency	evaluations, comments on revenue customer service by about four to o relations element, we estimate that customer service and one-fourth to Skill element Technical skill Manage time and workload Analyze cases and determine proper	production and one. <sup>7</sup> Of the cor about three-fo revenue produ Customer service 1,455	d efficiency outnuments in the custourths related to action and efficiency Comments Revenue production and efficiency 22,998	umbered stomer ncy. Total 24,453
Table 1: Estimated Frequency of Customer Service Comments and Revenue Production and Efficiency	evaluations, comments on revenue customer service by about four to corelations element, we estimate that customer service and one-fourth to         Skill element         Technical skill         Manage time and workload         Analyze cases and determine proper course of action	production and one. <sup>7</sup> Of the cor about three-fo revenue produ Customer service 1,455 6,187	d efficiency outnuments in the custourths related to action and efficiency Comments Revenue production and efficiency 22,998 24,579	umbered stomer ncy. 
Table 1: Estimated Frequency of Customer Service Comments and Revenue Production and Efficiency	evaluations, comments on revenue customer service by about four to or relations element, we estimate that customer service and one-fourth to Skill element Technical skill Manage time and workload Analyze cases and determine proper course of action Process or work case	production and one. <sup>7</sup> Of the cor about three-fo revenue produ Customer service 1,455 6,187 8,923	d efficiency outnuments in the custourths related to action and efficiency Comments Revenue production and efficiency 22,998 24,579 19,574	umbered stomer ncy. 
Table 1: Estimated Frequency of Customer Service Comments and Revenue Production and Efficiency	evaluations, comments on revenue customer service by about four to correlations element, we estimate that customer service and one-fourth to         Skill element         Technical skill         Manage time and workload         Analyze cases and determine proper course of action         Process or work case         Document actions and conclusions	production and one. <sup>7</sup> Of the cor about three-fo revenue produ Customer service 1,455 6,187 8,923 1,736	d efficiency outnuments in the custourths related to action and efficiency  Comments  Revenue production and efficiency  22,998  24,579 19,574 4,287	umbered stomer ncy. 70tal 24,453 30,766 28,497 6,023
Table 1: Estimated Frequency of         Customer Service Comments and         Revenue Production and Efficiency	evaluations, comments on revenue customer service by about four to or relations element, we estimate that customer service and one-fourth to Skill element Technical skill Manage time and workload Analyze cases and determine proper course of action Process or work case	production and one. <sup>7</sup> Of the cor about three-fo revenue produ Customer service 1,455 6,187 8,923	d efficiency outnuments in the custourths related to action and efficiency Comments Revenue production and efficiency 22,998 24,579 19,574	umbered stomer ncy. 

<sup>7</sup>As described in detail in appendix IV, the critical elements of different types of enforcement employee evaluations use somewhat different language to describe similar critical elements. Thus, to determine the frequency of comments on revenue production, efficiency, and customer service, we grouped the various elements into five skill groups—four relate to the employee's technical skills and one, customer relations, relates to customer service.

	In considering these results, it is important to point of extent, the design of IRS' employee evaluations for er could lead supervisors to focus on revenue production is because customer relations is only one of five or me critical job elements upon which employees are evalue other, more technical elements logically tend to invol- revenue production and efficiency, the evaluation like such issues.	nforcement pe n and efficien ore equally w lated. <sup>8</sup> Becaus ve considerat	ersonnel ncy. This reighted se the ions of
Comments on Customer Service Did Not Emphasize the Importance of the Taxpayers' Point of View and Understanding	Our analysis also revealed that, overall, many of the c comments did not emphasize the importance of takin taxpayers' point of view or whether they understood to raised by the enforcement employee. To illustrate, co results on comments regarding employees' assistance to better understand their tax issues. As shown in tab percent of the employees received evaluations discus describe the law and regulations related to the examin process to the taxpayer. An estimated 4 percent recei- discussing efforts to check on taxpayers' understandi asking taxpayers questions or soliciting their response can improve taxpayer understanding. However, the law	g into accoun the tax issues onsider the foll in helping ta ble 2, an estima- sing their effor nation and co ved evaluation ing of these iss es. Both appro-	at the being lowing apayers ated 53 orts to ollection ons sues by oaches
	comments as to its use or lack thereof—can also help importance of targeting explanations to the needs of t	reinforce the	
Table 2: Estimated Frequency of	comments as to its use or lack thereof-can also help	) reinforce the the taxpayer.	2
Comments in Evaluations That Indicated	comments as to its use or lack thereof—can also help importance of targeting explanations to the needs of t	o reinforce the the taxpayer.	ees <sup>ª</sup>
Comments in Evaluations That Indicated the Employee Helped Taxpayers	comments as to its use or lack thereof—can also help importance of targeting explanations to the needs of t Evaluation comment	o reinforce the the taxpayer. Employe Number	eesª Percent
Comments in Evaluations That Indicated the Employee Helped Taxpayers Understand and Meet Their Tax	comments as to its use or lack thereof—can also help importance of targeting explanations to the needs of t <b>Evaluation comment</b> Described examination or collection process to taxpayer	e reinforce the taxpayer. <u>Employe</u> <u>Number</u> 10,074	ees <sup>®</sup> Percent 53
Comments in Evaluations That Indicated the Employee Helped Taxpayers Understand and Meet Their Tax	comments as to its use or lack thereof—can also help importance of targeting explanations to the needs of t Evaluation comment Described examination or collection process to taxpayer Provided Publication 1 to taxpayer without explanation <sup>b</sup>	e reinforce the taxpayer. <u>Employe</u> <u>10,074</u> 2,391	ees <sup>®</sup> Percent 53 13
Comments in Evaluations That Indicated the Employee Helped Taxpayers Understand and Meet Their Tax	comments as to its use or lack thereof—can also help importance of targeting explanations to the needs of t Evaluation comment Described examination or collection process to taxpayer Provided Publication 1 to taxpayer without explanation <sup>b</sup> Explained appeals rights to taxpayer	e reinforce the taxpayer.	ees <sup>®</sup> Percent 53
Comments in Evaluations That Indicated the Employee Helped Taxpayers Understand and Meet Their Tax	comments as to its use or lack thereof—can also help importance of targeting explanations to the needs of t Evaluation comment Described examination or collection process to taxpayer Provided Publication 1 to taxpayer without explanation <sup>b</sup>	e reinforce the taxpayer. <u>Employe</u> <u>10,074</u> 2,391	ees <sup>®</sup> Percent 53 13 11
Comments in Evaluations That Indicated the Employee Helped Taxpayers Understand and Meet Their Tax	comments as to its use or lack thereof—can also help importance of targeting explanations to the needs of t Evaluation comment Described examination or collection process to taxpayer Provided Publication 1 to taxpayer without explanation <sup>b</sup> Explained appeals rights to taxpayer Looked for ways to improve taxpayer's future compliance	e reinforce the the taxpayer. Employe Number 10,074 2,391 2,076 1,302 818	ees <sup>a</sup> Percent 53 13 11 7 4
Comments in Evaluations That Indicated the Employee Helped Taxpayers Understand and Meet Their Tax	comments as to its use or lack thereof—can also help importance of targeting explanations to the needs of the needs o	Employe Number 10,074 2,391 2,076 1,302	ees <sup>a</sup> Percent 53 13 11 7
Comments in Evaluations That Indicated the Employee Helped Taxpayers Understand and Meet Their Tax	comments as to its use or lack thereof—can also help importance of targeting explanations to the needs of t Evaluation comment Described examination or collection process to taxpayer Provided Publication 1 to taxpayer without explanation <sup>b</sup> Explained appeals rights to taxpayer Looked for ways to improve taxpayer's future compliance Checked taxpayer's understanding by asking questions or soliciting responses	e reinforce the the taxpayer. Employe Number 10,074 2,391 2,076 1,302 818 526	ees <sup>a</sup> Percent 53 13 11 7 4
Comments in Evaluations That Indicated the Employee Helped Taxpayers Understand and Meet Their Tax	comments as to its use or lack thereof—can also help importance of targeting explanations to the needs of the importance of targeting explanations to the needs of the ne	e reinforce the the taxpayer. Employe Number 10,074 2,391 2,076 1,302 818 526	ees <sup>a</sup> Percent 53 13 11 7 4
Comments in Evaluations That Indicated	comments as to its use or lack thereof—can also help importance of targeting explanations to the needs of the <b>Evaluation comment</b> Described examination or collection process to taxpayer Provided Publication 1 to taxpayer without explanation <sup>b</sup> Explained appeals rights to taxpayer Looked for ways to improve taxpayer's future compliance Checked taxpayer's understanding by asking questions or soliciting responses Asked questions to identify taxpayer needs Note: Confidence intervals for these estimates are included in appendix l	Employe Number 10,074 2,391 2,076 1,302 818 526	ees <sup>a</sup> Percent 53 13 11 7 4 3
Comments in Evaluations That Indicated the Employee Helped Taxpayers Understand and Meet Their Tax	comments as to its use or lack thereof—can also help importance of targeting explanations to the needs of the Described examination or collection process to taxpayer Provided Publication 1 to taxpayer without explanation <sup>b</sup> Explained appeals rights to taxpayer Looked for ways to improve taxpayer's future compliance Checked taxpayer's understanding by asking questions or soliciting responses Asked questions to identify taxpayer needs Note: Confidence intervals for these estimates are included in appendix for "Total number of employees is 19,096.	Employe Number 10,074 2,391 2,076 1,302 818 526	ees <sup>a</sup> Percent 53 13 11 7 4 3 rocess.
Comments in Evaluations That Indicated the Employee Helped Taxpayers Understand and Meet Their Tax	comments as to its use or lack thereof—can also help importance of targeting explanations to the needs of the importance of targeting explanations to the needs of the ne	Employe Number 10,074 2,391 2,076 1,302 818 526 IV. on and collection plear period ending J ee applied the	ees <sup>a</sup> Percent 53 13 11 7 4 3 rocess. June 1998. e tax law

	As shown in table 3, an estimated 31 percent of the emp comments in their evaluations discussing whether the e taxpayer's interests with the government's interests by considering the taxpayer's position. Comments that we of the taxpayer's point of view, such as whether the em variety of actions to try to meet taxpayer needs, such a installment agreement to meet the tax liability, or took such as identifying tax credits or deductions the taxpay were each made for about 6 percent of the employees.	employee bala listening to an ere more reflec ployee consid s proposing an proactive activ	d tive ered a 1 on,
Table 3: Estimated Frequency of			2
Comments in Evaluations That Indicated	Evolution comment	Employees	
the Employee Applied the Tax Law With	Evaluation comment	Number P 5,861	Percent 31
Integrity and Fairness	Balanced taxpayer's interest with government's interest Applied law objectively	2,749	14
	Considered variety of actions to try to meet taxpayer's needs	1,226	6
	Took proactive action in favor of taxpayer	1,209	6
	Note: Confidence intervals for these estimates are included in appendix IV.		0
		•	
	<sup>a</sup> Total number of employees is 19,096. Source: GAO analysis of enforcement employee evaluations for the 2-year		
	As shown in table 4, an estimated 38 percent of the empevaluations indicating that they listened to taxpayers, a received evaluations indicating that they were courteout	and 32 percent	
Table 4: Estimated Frequency of	evaluations indicating that they listened to taxpayers, a	nd 32 percent us with taxpay	ers.
Comments in Evaluations That	evaluations indicating that they listened to taxpayers, a received evaluations indicating that they were courteou	und 32 percent us with taxpay Employee	ers.
Comments in Evaluations That Described the Employee's Interpersonal	evaluations indicating that they listened to taxpayers, a received evaluations indicating that they were courteou Evaluation comment	und 32 percent us with taxpay Employees Number F	ers. s <sup>ª</sup> Percent
Comments in Evaluations That Described the Employee's Interpersonal	evaluations indicating that they listened to taxpayers, a received evaluations indicating that they were courteou	und 32 percent us with taxpay Employee	ers. s <sup>ª</sup> ercent 38
Comments in Evaluations That Described the Employee's Interpersonal	evaluations indicating that they listened to taxpayers, a received evaluations indicating that they were courteou <b>Evaluation comment</b> Listened to the taxpayer	und 32 percent us with taxpay <u>Employee</u> <u>Number P</u> 7,222	ers. s <sup>ª</sup> <u>Percent</u> <u>38</u> <u>32</u> 21
Comments in Evaluations That Described the Employee's Interpersonal	evaluations indicating that they listened to taxpayers, a received evaluations indicating that they were courteou Evaluation comment Listened to the taxpayer Was courteous or tactful with taxpayer Responded quickly to taxpayer inquiries Was well prepared or organized for taxpayer contact	Employees Number P 7,222 6,039 4,032 3,160	ers. s <sup>a</sup> <u>ercent</u> <u>38</u> <u>32</u> <u>21</u> 17
Comments in Evaluations That Described the Employee's Interpersonal	evaluations indicating that they listened to taxpayers, a received evaluations indicating that they were courteou Evaluation comment Listened to the taxpayer Was courteous or tactful with taxpayer Responded quickly to taxpayer inquiries Was well prepared or organized for taxpayer contact Treated taxpayer fairly	Employees Number F 7,222 6,039 4,032 3,160 2,484	ers. s <sup>a</sup> 2ercent 38 32 21 17 13
Comments in Evaluations That Described the Employee's Interpersonal	evaluations indicating that they listened to taxpayers, a received evaluations indicating that they were courteou Evaluation comment Listened to the taxpayer Was courteous or tactful with taxpayer Responded quickly to taxpayer inquiries Was well prepared or organized for taxpayer contact	Employees Number P 7,222 6,039 4,032 3,160	ers. s <sup>a</sup> <u>Percent</u> 38 32 21 17
Comments in Evaluations That Described the Employee's Interpersonal	evaluations indicating that they listened to taxpayers, a received evaluations indicating that they were courteou Evaluation comment Listened to the taxpayer Was courteous or tactful with taxpayer Responded quickly to taxpayer inquiries Was well prepared or organized for taxpayer contact Treated taxpayer fairly	Employees Number P 7,222 6,039 4,032 3,160 2,484 1,021	ers. s <sup>a</sup> 2ercent 38 32 21 17 13
Table 4: Estimated Frequency of Comments in Evaluations That Described the Employee's Interpersonal Skills	evaluations indicating that they listened to taxpayers, a received evaluations indicating that they were courteou Evaluation comment Listened to the taxpayer Was courteous or tactful with taxpayer Responded quickly to taxpayer inquiries Was well prepared or organized for taxpayer contact Treated taxpayer fairly Treated taxpayer with respect	Employees Number P 7,222 6,039 4,032 3,160 2,484 1,021	ers. s <sup>a</sup> 2ercent 38 32 21 17 13

evaluations reinforcing the importance of the employee being firm with the taxpayer or demanding payment from the taxpayer. While such actions may be warranted, some evaluations did not balance the discussion with the actions the employee could take to help taxpayers meet their payment obligations, such as entering into an installment agreement. To illustrate, one manager commented

"Over the last year the Service is emphasizing payments be obtained at the conclusion of the examination. It can truly be said that the agent has kept to this philosophy. The agent always seeks to obtain full payment of the deficiency, penalties, and interest. This shows a strong commitment to the Service programs."

Further, the above comment was contained in the narrative for the customer relations critical job element and seems to equate good customer relations with success in obtaining full payment in every case.

About 24 percent of the employees received evaluations that emphasized that the employee set time limits or time frames for the taxpayer to comply. While such actions may appropriately encourage timely taxpayer response, our analysis found instances where managers emphasized timeliness at the expense of customer service. In commenting on how an employee managed his time and workload, one manager said

"You set clear, reasonable deadlines and follow-up on them promptly, usually with an appropriate collection tool rather than a phone call. Your success in that regard is referenced above. During the selection of cases for one entity review it was noted that 84% of your inventory was less than 5 months old. On another it was noted that only 4 of your cases had been assigned for longer than six months."

While this discussion of the employee's performance may be appropriate, it was not balanced with statements indicating the employee considered the taxpayer's circumstances when setting deadlines and taking follow-up actions.

Although the employee's actions from the perspective of revenue production and efficiency may warrant discussion, given IRS' new mission statement, these comments logically would need to be balanced with comments on the employee's action from the perspective of customer service. Appendix V contains examples on how supervisor comments can reflect the old versus new mission statements.

Features of Current Evaluation Process Could Be Used to Reinforce Customer Service	The current IRS evaluation process contains four feat supervisors with opportunities to reinforce the custor orientation reflected in IRS' new mission statement. To of employee evaluations, midyear progress reviews, of visits provide supervisors with the flexibility to identificate feedback on employees' customer service behaviors, technical skills.	mer service The narrative ase reviews, fy and provid	portion and field le
Features of Current Evaluation Process Offer Opportunities to Promote Good Customer Service Skills	Available evidence indicates that IRS supervisors cou advantage of four features to emphasize customer set the narrative part of the evaluation more fully. They a more midyear progress reviews, case reviews, and fie	rvice. They co Ilso could cor	ould use
Employee Annual Evaluations	Employee annual evaluations are intended to facilitat development and improve and enhance their work. The of an employee's written evaluation provides flexibilit focus on employees' customer service skills. We estim year period, more than 40 percent of the employees re- with no narratives in one or both evaluations. An add percent of employees received an evaluation that dup from the prior year, sometimes repeated word-for-woo percent had some narrative but at least one evaluation for at least one critical job element. Table 5 shows the and duplicate narratives.	ne narrative p ty to supervise nated that over eceived evalu- itional estimation olicated the mandright rd. A further n with no narration	oortion sors to er a 2- lations ated 12 arratives 13 rrative
Table 5: Estimated Frequency of Missing or Duplicate Narratives in at	Occurrence of the narratives in the	Emplo	yees
Least One of Two Evaluations	employee evaluations	Number	Percent
	No narrative in both evaluations	1,948	10
	No narrative in one evaluation	6,776	35
	Duplicate narrative for all critical job elements	2,304	12
	No narrative for at least one critical job element in at least	0 500	40
	one evaluation Original narrative for all critical job elements for both years	2,536 5,532	<u>13</u> 29
	Total	19,096	<u></u> 99
	Note: Percentage does not equal 100 due to rounding. Confidence intervincluded in appendix IV. Source: GAO analysis of enforcement employee evaluations for the 2-ye	als for these estir	

 $^{\circ}$ Sit-ins are conducted by supervisors of tax auditors at their IRS office. Since both field visits and sitins represent supervisors observing interactions between their employees and taxpayers, we are calling both activities field visits in this report.

	According to the examination and collection division chiefs who completed our survey in IRS' 33 district offices, enforcement supervisors have an average of 12 employees that they supervise. To reduce the administrative burden associated with completing the evaluations, IRS and NTEU agreed that supervisors could omit narratives from evaluations under two circumstances. Supervisors can omit all narratives for employees who have earned the same numerical rating in every critical job element as the prior year. In these cases, supervisors may revalidate the prior evaluation without having to prepare a new evaluation. Also, supervisors are allowed to omit narratives for critical job elements when employees receive a numerical rating of either 5 (outstanding) or 4 (exceeds fully successful) for those elements, and the numerical rating is the same as or higher than the prior year's rating. IRS' evaluation policies
Midyear Progress Reviews	do not address the use of duplicate narratives. Midyear progress reviews provide supervisors with opportunities to provide interim feedback on all aspects of case handling, including any deficiencies, relating to agency customer service (and other) goals. While supervisors are required to conduct midyear progress reviews, we estimated that about 65 percent of the employees' files did not contain evidence that a midyear progress review was done. Also, for the employees for whom reviews were documented, an estimated 36 percent did not have reviews discussing the customer relations critical job element.
Case Reviews	Supervisors are required to review a sample of each employee's cases at least once a year. We estimated that the evaluations of about 30 percent of the employees did not contain evidence that they were supported by case reviews. These reviews are important because they provide supervisors with the opportunity to examine employees' case documentation to determine whether employees' case decisions were made in accordance with the agency's policies and procedures, including those that relate to customer service. Also, we found that supervisors did not always take advantage of case reviews to review customer service. We estimate that 23 percent of employees for whom case reviews were documented did not receive reviews that addressed the customer relations critical job element.
Field Visits	According to IRS training documents, many experienced supervisors see significant benefits to field visits, which allow supervisors to observe the employee interacting with taxpayers and the employee's application of the law, regulations, and procedures. One field visit is required during an employee's first year, but after the first year, the frequency and need for visits is left to the supervisor's judgment. We found that supervisors had not documented field visits for an estimated 66 percent of the employees

	and that for those employees for whom visits were documented, an estimated 18 percent had reviews with no indication that the customer relations critical job element was discussed.
Increased Use of Evaluation Process Features Could Reduce Time Spent on Other Administrative Tasks	More fully using the evaluation process features discussed above, especially field visits, could reduce the time supervisors spend on their other administrative tasks. The 30 supervisors from 3 district offices that we visited estimated that they were spending an average of about 25 percent of their time on the 4 employee evaluation activities and about 29 percent of their time on clerical duties and other administrative and collateral duties. <sup>10</sup> All but one of these supervisors we talked to indicated that direct observation of employees was the best method for evaluating customer service skills. However, 25 of the 30 supervisors said that they did not have time to spend in the field with their employees and also complete their other supervisory and administrative responsibilities. The supervisors' administrative burden and its effect on supervisors' ability to manage their employees was also raised in a 1991 nationwide IRS survey of revenue officer supervisors and more recently by the Professional Managers Association. <sup>11</sup> In a December 17, 1998, message to the Commissioner of Internal Revenue, the association stated, "One of the major concerns of frontline managers is the excessive administrative burden placed on them." Supervisors we interviewed suggested several options that would give them more time to spend in the field with their employees and on other employee evaluation activities. These options included reducing their administrative duties, providing clerical staff to take over some of their administrative duties, and reducing the number of employees that report to them. We did not evaluate the feasibility or impact of these alternatives. If the features were to be used more, IRS would need to consider the potential implications for the way in which supervisors allocate their time between these and other administrative tasks.

<sup>&</sup>lt;sup>10</sup>Division chiefs who completed our survey in the 33 district offices estimated that their supervisors were spending an average of about 28 percent of their time on the 4 employee evaluation activities and 18 percent of their time on clerical duties and other administrative and collateral duties. Appendix VII summarizes how the 30 supervisors we interviewed allocated their time during an average month and presents the results of our survey of division chiefs.

<sup>&</sup>lt;sup>11</sup>The Professional Managers Association represents supervisors and managers of federal agencies, including IRS.

IRS Initiatives to Promote Customer Service	IRS has implemented a number of initiatives to promote customer service, setting the stage for the reform of IRS' entire performance management system over the coming years. Thus far, IRS has revised its strategic goals; aligned them with its new mission statement; and introduced organizational performance measures that are to balance customer satisfaction, employee satisfaction, and business results. IRS has also taken several interim actions to promote customer service in evaluating enforcement employees.
	IRS' new strategic goals are intended to promote customer service by (1) providing service to each taxpayer by such means as being prompt, professional, and helpful to taxpayers when additional taxes may be due; (2) providing service to all taxpayers by such means as increasing the fairness of compliance; and (3) increasing productivity by providing a quality work environment for employees.
	To evaluate how well it is achieving these new goals, IRS has also developed new organizational performance measures that are intended to balance customer satisfaction, employee satisfaction, and business results. <sup>12</sup> Customer satisfaction is to be measured through written or telephone surveys to obtain taxpayers' perceptions of how they were treated by IRS employees during interactions. Employee satisfaction is to be measured through annual employee surveys of work environment satisfaction. The quality aspects of business results are to be measured through samples of completed cases taken under its various operational quality review programs, while the quantity aspects are to be based on data collected on such outcome-neutral items as the number of cases handled. IRS is in the process of providing training to supervisors and employees on the new balanced measures, which emphasizes customer service.
	IRS also intends to revamp its entire performance management system as required by the Internal Revenue Service Restructuring and Reform Act of 1998. Performance management systems are broad systems for managing employee behavior that incorporate the evaluation process and other managerial actions. Office of Personnel Management regulations define performance management as the integrated processes agencies use to (1) communicate and clarify organizational goals, (2) identify accountability for accomplishing organizational goals, (3) identify and address developmental needs, (4) assess and improve performance, (5) measure

<sup>&</sup>lt;sup>12</sup>See also <u>Small Business: Taxpayers Face Many Layers of Requirements</u> (GAO/T-GGD-99-76, Apr. 12, 1999) and <u>IRS Management: Business and Systems Modernization Pose Challenges</u> (GAO/T-GGD/AIMD-99-138, Apr. 15, 1999).

performance for recognizing and rewarding accomplishments, and (6) prepare appraisals.

It is difficult to determine when IRS' new system would become fully operational. As we have reported, IRS faces formidable challenges to achieve this and other reforms related to its ongoing modernization efforts.<sup>13</sup> As we noted, IRS is attempting to implement all of the reforms in a comprehensive, rather than sequential, fashion. The integrated approach that IRS is using makes sense and has the potential to significantly improve the way IRS interacts with taxpayers. However, it also presents a significant challenge. At the same time IRS is attempting to reform its performance management system, it also is striving to revamp its business practices, restructure its organization, and implement new technology. Effectively implementing such a broad and complex set of interdependent changes will strain IRS' management capacity. Having to make the transition while continuing to operate the existing tax administration process will strain the agency further. These factors and IRS' poor track record for implementing reforms suggest that it could be years before a new performance management system is fully operational.

IRS recognizes that revamping its performance management system is a major effort. With respect to enforcement employees in particular, IRS has recognized that the evaluation process is an important part of any performance management system and may be a key to improving customer service. In laying out its long-term strategy for creating a customer-oriented work force, IRS has identified the need for change in the evaluation process for enforcement and other employees so that supervisors communicate what constitutes good customer service, ensure that employees adopt the new desired behaviors, and assess and develop employees' customer service skills. IRS has also recognized that short-term improvements in employees' customer service are needed and has advised managers to think of ways they could begin fostering the new orientation.

IRS has incorporated into the evaluation process a new performance standard relating to the fair and equitable treatment of taxpayers that employees must meet at a passing level to retain their jobs. The retention standard, which was required by the IRS Restructuring and Reform Act, says that employees must "Administer the tax laws fairly and equitably, protect all taxpayers' rights, and treat each taxpayer ethically with

<sup>&</sup>lt;sup>13</sup>IRS Management: Formidable Challenges Confront IRS as It Attempts to Modernize (GAO/T-GGD/AIMD-99-255, July 22, 1999).

Page 15

honesty, integrity, and respect." When evaluating employees, supervisors are to first determine whether the employee met the retention standard and, if the employee did, then proceed to evaluate the employee on the critical job elements. IRS officials expect that most employees will meet the retention standard.

The new retention standard was put in place in July 1999. IRS issued guidance on how managers were to implement the retention standard. The guidance included examples of behaviors that would meet the standard and those that would not. Supervisors were also instructed to develop other examples of behavior tailored to their employees' occupations. By July 31, 1999, supervisors were to have held individual or group meetings with their employees to discuss how employees would be evaluated under the standard.

In addition, the Collection Division has taken two steps to restructure its evaluation system for revenue officers to better reflect the increased value that IRS now places on customer service. The division has (1) revised its standard position description for revenue officers and (2) reduced the number of critical job elements for revenue officers from five to three. The three revised critical job elements of customer relations and assistance, case resolution, and case management take the place of time and workload management, case decisions, investigation and analysis, accounts maintenance, and customer relations.

The revised elements became effective in July 1999. The guidance issued to IRS district collection officials on implementing the revised elements is not as comprehensive as the guidance issued for the new retention standard. The guidance instructs supervisors to meet with their employees to discuss the revised position description and critical job elements. It does not, however, explain or provide examples of how the revised elements are to be incorporated into the evaluation process or to be used to evaluate revenue officers.

In a related effort, the Examination Division was exploring the extent to which critical job elements for revenue agents should reflect IRS' auditing standards. By linking the critical job elements with the auditing standards, the Examination Division hoped to reduce the number of standards supervisors must refer to when evaluating employee performance. At the time we completed our fieldwork, the Examination Division had not yet established a time frame for completing the initiative, which began in April 1999.

Conclusions	To fulfill its new mission statement, IRS will need to make a significant departure from the past supervisory practice of emphasizing revenue production and efficiency in employee evaluations to one that balances these goals with good customer service. IRS recognizes that making changes to its employee evaluation process will be important in bringing about cultural change and establishing customer service as an agency priority. IRS expects to change the process as part of a larger reform of its entire performance management system.
	However, because of the magnitude of the changes IRS is undertaking, it is uncertain when such a system will become fully operational and a new employee evaluation process put in place. In the meantime, IRS could take better advantage of opportunities within the current evaluation process to reinforce the importance of customer service among its frontline enforcement employees.
Recommendations	We recommend that the Commissioner of Internal Revenue develop an interim approach for making better use of enforcement employees' performance evaluations to develop and encourage good customer service. The approach could include providing guidance on the conditions under which supervisors should provide narrative for critical job elements and conduct field visits in assessing individual employees. As part of developing the approach, the Commissioner should determine whether to better enforce the existing agency policies requiring that supervisors conduct midyear progress reviews of all enforcement employees and review a sample of their caseloads annually.
	We also recommend that the Commissioner ensure that Collection Division supervisors are given more comprehensive guidance on how the revised elements are to be incorporated into the evaluation process and used to evaluate revenue officers.
Agency Comments and Our Evaluation	The Commissioner of Internal Revenue provided written comments on a draft of this report in a September 17, 1999, letter, which is reprinted in appendix VIII. We also met with senior Collection and Examination officials on August 26, 1999, to obtain oral comments from them on the draft report. We have incorporated technical comments from that meeting and the Commissioner's letter where appropriate. Our evaluation of IRS' comments focuses on those of the Commissioner, since his comments and those provided by IRS officials were generally consistent.

would reinforce IRS' increased emphasis on good customer service. Although IRS' training on performance measures was not part of our review, we said in our testimony on modernization that—given the critical role that frontline employees will have in improving taxpayer service such training will be important to effectively align IRS' culture with its new mission statement.<sup>14</sup>

More specific to our report, the Commissioner noted that the report provides timely information on IRS' current evaluation system. He also agreed with our recommendation to develop an interim approach for making better use of enforcement employees' performance evaluations to develop and encourage good customer service. He said IRS is developing a Manager's Guide to Performance Management that would provide detailed information on the entire appraisal process, including monitoring and evaluating employee performance. He said that the guide, which is expected to be issued in October 1999, would specifically address the conditions under which managers should provide a narrative for critical job elements and conduct field visits. He also stated that mandatory midyear progress reviews are to be conducted.

The Commissioner did not specifically say if he would enforce existing agency policies requiring supervisors to review a sample of employees' caseloads. However, he stated that current IRS procedures require periodic reviews of employees' caseloads, which we interpret to mean the current requirement for annually reviewing a sample of employees' caseloads will be enforced. As our report points out, case reviews are important for determining whether employees' case decisions were made in accordance with agency policies and procedures.

The Commissioner stated that IRS plans to discuss with NTEU representatives our recommendation that more comprehensive guidance on the revised critical job elements be provided to Collection supervisors. He stated that the revised critical job elements represent a reordering of previous job elements under the current appraisal system and that IRS worked closely with NTEU to define the features of this appraisal system. Therefore, IRS plans to collaboratively work with NTEU to develop any additional guidance regarding incorporating the revised elements for revenue officers into the evaluation process. We believe that this is an appropriate approach to take. Our recommendation is based on the premise that customer service starts with the frontline employees, who need to know what IRS expects, and that supervisors are a key link in

<sup>&</sup>lt;sup>14</sup>See GAO/T-GGD/AIMD-99-255, July 22, 1999.

explaining those expectations. NTEU representatives should be knowledgeable of the sort of guidance supervisors need to evaluate revenue officers and can help IRS develop guidance about IRS' expectations regarding acceptable performance under the revised critical job elements, including good customer service.

We are sending copies of this report to Representative Charles B. Rangel, Ranking Minority Member, Committee on Ways and Means; Representative William J. Coyne, Ranking Minority Member, Subcommittee on Oversight, Committee on Ways and Means; various other congressional committees; the Honorable Lawrence H. Summers, Secretary of the Treasury; the Honorable Charles O. Rossotti, Commissioner of Internal Revenue; and other interested parties. We will also make copies available to others on request.

If you have any questions, please contact me at (202) 512-9110 or Ralph T. Block at (415) 904-2000. Other major contributors are acknowledged in appendix IX.

Margaret J. Wrightson

Margaret T. Wrightson Associate Director, Tax Policy and Administration

### Contents

Letter		1
Appendix I Objectives, Scope, and Methodology	Objectives Scope and Methodology	24 24 24
Appendix II Samples of Employee Evaluation Forms		26
Appendix III GAO Sampling Methodology	Sample Design Sample Disposition Calculation of Survey Estimates Sampling Error	30 30 30 31 31
Appendix IV Criteria for Categorizing Narrative Statements and the Results of Our Analysis		32
Appendix V Examples of Supervisors' Comments From Employee Evaluations	Comments That Reflect Revenue Production and Efficiency Comments That Reflect Customer Service	38 38 39

Appendix VI Data on Field Visits, Case Reviews, and Midyear Progress Reviews		41
Appendix VII Results of Survey to Determine How IRS Supervisors Allocate Their Time		42
Appendix VIII Comments From the Internal Revenue Service		44
Appendix IX GAO Contacts and Staff Acknowledgments		49
Tables	Table 1: Estimated Frequency of Customer Service Comments and Revenue Production and Efficiency Comments in Employee Evaluations	6
	Table 2: Estimated Frequency of Comments in Evaluations That Indicated the Employee Helped Taxpayers Understand and Meet Their Tax Responsibilities	7
	Table 3: Estimated Frequency of Comments in Evaluations That Indicated the Employee Applied the Tax Law With Integrity and Fairness	8
	Table 4: Estimated Frequency of Comments in Evaluations That Described the Employee's Interpersonal Skills	8

Table 5: Estimated Frequency of Missing or Duplicate	10
Narratives in at Least One of Two Evaluations	
Table III.1: Disposition of Sample Cases	30
Table IV.1: Grouping of Critical Job Elements for Each	33
Employee Classification Into Five Skill Groups	
Table IV.2: Estimated Frequency of Comments on	34
Customer Service, Revenue Production, and Efficiency	
in Evaluations of Employee Technical Skills	
Table IV.3: Estimated Frequency of Comments Related to	34
Revenue Production and Efficiency and Customer	
Service	
Table IV.4: Estimated Frequency of Employees With	35
Narratives Who Had at Least One Customer Service	
Comment in the Customer Service Critical Job Element	
Table IV.5: Estimated Frequency of Employees With at	35
Least One Comment on One or Both Evaluations That	
Would Support One or Both of the Elements in IRS'	
New Mission Statement	
Table IV.6: Estimated Frequency of Employees With	35
Evaluations Having Comments That Indicated the	
Employee Helps Taxpayers Understand and Meet Their	
Tax Responsibilities	
Table IV.7: Estimated Frequency of Employees With	36
Evaluations Having Comments That Indicated That	
Employee Applies Tax Law With Integrity and Fairness	
Table IV.8: Estimated Frequency of Employees With	36
Evaluations Having Comments That Described the	
Interpersonal Skills of Employee	
Table IV.9: Estimated Frequency of Employees With	36
Other Evaluation Comments on Employee Interaction	
With Taxpayer	
Table IV.10: Estimated Frequency of Employees Whose	37
Files Indicated They Did Not Receive Some Features of	
the Current Evaluation Process	
Table IV.11: Estimated Frequency of Employees With	37
Some Discussion of Customer Service on Their	
Progress Reviews, Field Visits, or Case Reviews	
Table IV.12: Estimated Frequency of Employees With	37
Missing or Duplicate Narratives in at Least One of	
Their Evaluations	

	Table VI.1: Estimated Frequency of Evaluation Files Supported by Field Visits, Case Reviews, and Midyear Progress Reviews and the Number of Field Visits, Case Reviews, and Midyear Progress Reviews Discussing	41
	Customer Service	
	Table VII.1: Information Received From Supervisors on Their Time Allocation During a Typical Month	42
	Table VII.2: Information Received From District Offices on Supervisors' Time Allocation During a Typical Month	43
Figures	Figure II.1: Employee Evaluation, Part 2, Revenue Officer	27
iguies	Figure II.2: Employee Evaluation, Part 2, Revenue Agent	28
	Figure II.3: Employee Evaluation, Part 2, Tax Auditor	29

#### Abbreviations

IRS	Internal Revenue Service
NTEU	National Treasury Employees Union

# Objectives, Scope, and Methodology

Objectives	Our objectives in this report are to (1) determine the relative emphasis on revenue production, efficiency, and customer service in enforcement employees' annual written evaluations; (2) identify features of the evaluation process that might be used to greater advantage to reinforce the importance of customer service; and (3) describe IRS initiatives to promote customer service, including those to encourage enforcement employees to be taxpayer oriented.
Scope and Methodology	To determine the relative emphasis on revenue production, efficiency, and customer service comments in annual evaluations written under IRS' former mission statement, we reviewed the two most recent evaluations for each employee as of June 1998 in a statistically representative sample of 19,096 examination and collection frontline employees. <sup>1</sup> For comments on revenue production, we included comments such as those discussing (1) dollars assessed or collected by the employee, (2) number of cases in which the taxpayer agreed with IRS' assessment, or (3) use of collection tools by the employee to secure payment from the taxpayer. For comments on efficiency, we included comments such as those discussing (1) timeliness and output, such as the number of overage cases, which are cases that have been in inventory for more than a certain length of time, and (2) the average number of hours needed to complete work on a return. For customer service comments, we included comments on the extent to which the employee (1) helped taxpayers to understand and meet their tax responsibilities and (2) applied the law with integrity and fairness. We also included a category for interpersonal skills because IRS has emphasized that quality interactions with taxpayers are an important component of customer service. To validate our approach, we discussed our criteria with IRS headquarters officials in the Collection and Examination Divisions, who agreed that it accurately captured their new customer-service orientation. Appendix III provides a more detailed explanation of our sampling methodology, and appendix IV provides a summary of the results of our analysis.
	To identify features in the current evaluation process that could be used to reinforce the importance of customer service, we reviewed the same two evaluations mentioned above. We counted the number of evaluations without narrative descriptions, and the number of evaluations that contained evidence that they were based on field visits, case reviews, and midyear progress reviews that included comments on the customer relations critical job element. To strengthen our understanding of how

<sup>&</sup>lt;sup>1</sup>See GAO/GGD-99-11, Nov. 30, 1998.

supervisors allocated their time, we interviewed 30 supervisors from the Northern California, Kansas-Missouri, and Georgia District Offices, which we chose because of their proximity to our offices, and sent a survey to examination and collection division chiefs in IRS' 33 district offices.

To obtain data describing any IRS initiatives to promote customer service, we interviewed IRS headquarters officials, attended IRS training sessions introducing IRS' new initiatives, and reviewed draft documents describing the new initiatives.

Our review was subject to some limitations. Our choice of evaluative statements as supporting revenue production, efficiency, and customer service, and our analysis of supervisors' written comments required us to make judgments that were, in part, subjective. To maximize the objectivity of our analysis, we (1) obtained IRS' concurrence that the categories we used to characterize the evaluative statements were appropriate and (2) conducted two separate and independent assessments of each sampled evaluation. When differences arose, a collaborative approach was used to resolve them. Although we did not verify responses from our survey of division chiefs, we did discuss supervisory and administrative responsibilities with 30 supervisors in the field.

# Samples of Employee Evaluation Forms

The evaluation forms for revenue officers, revenue agents, and tax auditors are very similar and have three parts. The first part provides basic information on the employee; assesses the employee's competence level; and provides an overall rating of the employee, such as outstanding or fully successful.

The second part, shown in figures II.1, II.2, and II.3, is tailored to the job classification. It lists the critical job elements and provides the supervisor's numerical rating of how well the employee performed.

The third part contains the narrative to support the numerical rating. We have not included a sample for this part because there is no official document for the narrative part of the evaluation. The supervisors attach as many typed or handwritten pages of narrative as they feel are necessary.

#### Figure II.1: Employee Evaluation, Part 2, Revenue Officer

Job Eleme									
Name of Employee	Date of Appra	aisal	and O	verall D	eparture	Rating	(# applic	able)	
Title of Current Position Revenue Officer	Division Collection					Branch			
Period Covered	Grade			Serie	\$		SPD/P	D No.	
Reason for Appraisal and Overall Departure Rating (if applicable)	·····			L			L		
Complete Only If Employee Served O (Please Review Instructions C					0 Day	s or N	/lore		
(Please Review Instructions C		.0//14			lement	Ratin	a	Cri	tical
Job Element of Position	N	A	5	4	3	2	1	Yes	No
Investigation and analysis									
2. Case Decisions		1	-						
3 Time and Workload Management									
Customer Relations									
Accounts Maintenance									
6		_							
7.					ļ				
8.									
9.									L
0.									
1				ļ					
2.					ļ				
13.									
l4.									
Overall D (Check only for a departu	eparture Ratin	-	nianm	oct)					
Outstanding	Minimally		-						
Exceeds Fully Successful Fully Successful	Unaccep								
Note: A rating of record can only be assigned on Form	3860.		÷					· · · · · ·	
This evaluation has been discussed with me and I have been given a copy.									
Employee Signature	Date		-		Revalid	ation			
Rater					gaining		ly)		
Title							<u>.</u> .		
Date	1								

Form 6850 (Rev. 12-87)

Department of the Treasury - Internal Revenue Service

#### Figure II.2: Employee Evaluation, Part 2, Revenue Agent

Job Eleme	nt Ap	pra	isa	il –					
Name of Employee	Date of Ap				eparture	Rating	(# applic	cable)	
Title of Current Position Revenue Agent	Division Examination					Branch			
Period Covered	Grade			Series	6	I	SPD/I	PD No.	
Reason for Appraisal and Overall Departure Rating (if applicable)	<u></u>						I		
Complete Only If Employee Served On (Please Review Instructions On					0 Day	s or I	/lore		
•••••••••••••••••••••••••••••••••••••••	Teverse Beron			Job El	ement	Ratin	g	Cri	tical
Job Element of Position		NA	5	4	3	2	1	Yes	No
1. Workload Management									
2. Application Accounting/Auditing Principles									
3. Issue Identification									
Fact Finding									
Application of Tax Law									
Written Product									
7. Customer Relations									
8.									
9.									
10.									
11.									
12.								· · · ·	
13.								•	
14.									
Overall Deg (Check only for a departure									<b>.</b>
Outstanding     Exceeds Fully Successful     Fully Successful	D Minima Unacc	aliy S	ucces						
	250								
Note: A rating of record can only be assigned on Form 3 This evaluation has been discussed with me and I have been given a copy.									
Employee Signature	Date								
Rater			-		Revalid paining				
Signature					0				
Title						-	• • •		
Date									

Form 6850 (Rev. 12-87)

#### Figure II.3: Employee Evaluation, Part 2, Tax Auditor

Job Elemer	nt App	ora	isa	i					
Name of Employee	Date of App				eparture	Rating	(# applic	able)	
Title of Current Position Tax Auditor	Division Examination					Branch			
Period Covered	Grade			Series	•	I	SPD/F	PD No.	
Reason for Appraisal and Overall Departure Rating (if applicable)				1			1		
Complete Only If Employee Served On A (Please Review Instructions On I	A Performa	nce	Plan	For 9	0 Day	s or N	/lore		
·····				Job El	ement	Ratin	g	Crit	tical
Job Element of Position		NA	5	4	3	2	1	Yes	No
1. Inventory Management									
2. Pre-Examination Analysis		1							
3. Examination Techniques									
Tax Law Interpretation and Application									
5 Preparation of Workpapers and Reports									
Taxpayer Relations									
7. Customer Relations									
8.									
9.									
10.									
11.									
12.									
13.						1			
14.									
Overall Dep									L
Check only for a departure to Check on the Check only for a departure to Check on the	Minimal	iy S	ucces						
Note: A rating of record can only be assigned on Form 38	60.								
This evaluation has been discussed with me and I have been given a copy.									
Employee Signature	Date								
Rater						lation Unit On	ly)		
Signature	ļ					•			
Title									
Date							. –		

Form 6850 (Rev. 12-87)

Department of the Treasury - Internal Revenue Service

# GAO Sampling Methodology

	Definition of strata Tax auditors	Number in	Initial selection Number of selections 30	DN Eligible respondents 28	Nonresp Known ineligible 1	ondents Unknown eligibility 1
Table III.1: Disposition of Sample Cases	cases is provided				Nessee	
Sample Disposition	From our sample 267 employees for eliminated all non two evaluations of computer audit sp not receive respon	r a response respondent r who funct pecialist (kn nses (unkno	rate of app s, including ioned in a sp own ineligit wn eligibilit	roximately 89 those for wh pecialized cap ple), and thos	9 percent. V Iom we did pacity, such se for whom	We not have h as n we did
	IRS managers are rating dimension f two ratings were r results presented performance evalu	for every en requested fr in the repor	ployee each om IRS for e t reflect onl	n year. To rev each employe y employees	view more ee in the sa who receiv	narratives, mple. The
	To determine the production, efficie various features o evaluations of a sa employee groups officers.	ency, and cu of the curren ample of 300	stomer serv t evaluation ) IRS emplo	vice and (2) s a process, we yees from the	supervisors reviewed t e 3 enforce	used the ment
Sample Design	To minimize disru this report that we <u>Administration: U</u> (GAO/GGD-99-11,	e drew for o se of Enford	ur report en cement Stati	ititled <u>IRS Pe</u>	ersonnel	-
	This appendix dis the extent to whice extent to which su system to monitor skills.	ch evaluation upervisors u	ns referred t sed various	to customer s features of t	service and he current	the evaluation

Total	19,096	300	
Revenue officers	5,433	135	
Revenue agents	11,796	135	
	1		

Source: IRS data and GAO sample.

Calculation of Survey Estimates	After weighting the responses to account for selection probabilities and nonresponse, we were able to make estimates of the percentage of IRS employees who received a narrative referring to customer service in at least one of their two most recent employee evaluations prepared for the period ending June 1998. In addition, we were able to make estimates of the percentage of employees whose files indicated they received field visits, case reviews, and midyear progress reviews referring to customer service, as well as the number of evaluations lacking narrative for one or more critical job elements.
Sampling Error	Because we reviewed a statistical sample of employee evaluations, each estimate developed from the sample has a measurable precision or sampling error. The sampling error is the maximum amount by which the estimate obtained from a statistical sample can be expected to differ from the true population value being estimated. Sampling errors are stated at a certain confidence level—in this case, 95 percent. This means that the chances are 19 out of 20 that if we reviewed evaluations for all IRS employees in the groups of interest, the true value obtained for a question on these evaluations would differ from the estimate obtained from our sample by less than the sampling error for that question. Because the confidence intervals for the different estimates vary in size, we report all of them in appendix IV.

### Criteria for Categorizing Narrative Statements and the Results of Our Analysis

This appendix discusses the criteria we used to categorize narrative statements in evaluations of enforcement employees and the results of our analysis of that data.

We reviewed the two latest evaluations for the period ending June 1998 for each employee in a statistically representative sample of 267 of 19,096 examination and collection enforcement employees. For each narrative describing performance in a critical job element, we documented comments on (1) revenue production, (2) efficiency, and (3) customer service. Comments about revenue production included statements discussing the dollars assessed or collected by the employee, the number of cases in which the taxpayer agreed with IRS' assessment, or the use of collection tools by the employee to secure payment from the taxpayer. Comments on efficiency included statements discussing timeliness and output, such as the number of overage cases, and the average number of hours needed to complete work on a return. Customer service comments were categorized as comments regarding (1) helping taxpayers understand and meet their tax responsibilities and (2) applying the tax laws with integrity and fairness. We also included a category for interpersonal skills because IRS has emphasized that quality interactions with taxpayers are an important component of customer service.

Comments on skills that we looked for in determining whether the narrative contained a customer service comment are listed below. IRS headquarters officials agreed that these behaviors were appropriate for the customer service critical job element.

The following are comments on the extent to which the employee helped taxpayers understand and meet their tax responsibilities:

- Employee asks questions to identify taxpayer needs.
- Employee explains the examination or collection process to taxpayer.
- Employee provides Publication 1 to taxpayer without explanation.
- Employee explains taxpayer rights to taxpayer.
- Employee checks taxpayer's understanding of issues involved, process involved, and what's expected by asking questions or soliciting a response from the taxpayer.
- Employee looks for ways to improve taxpayer's future compliance.

The following are comments on the extent to which the employee applied tax law with integrity and fairness:

• Employee applies law objectively.

- Employee considers a variety of actions to try to meet the taxpayer's need.
- Employee takes proactive action in favor of the taxpayer.
- Employee balances taxpayer interest with government interest.

The following are comments on the employee's customer service interpersonal skills:

- Employee treats taxpayer with respect.
- Employee treats taxpayer fairly.
- Employee is courteous and tactful in dealings with taxpayer.
- Employee is well prepared or organized for taxpayer contact.
- Employee responds quickly to taxpayer's inquiries or problems.
- Employee listens to the taxpayer.

We also documented additional comments about an employee's interaction with the taxpayer such as (1) the employee is firm with or demands payment from the taxpayer and (2) the employee sets time frames or limits for the taxpayer.

The critical job elements are different for revenue agents, tax auditors, and revenue officers. In order to discuss the narrative comments for all three employee types together, we grouped the critical job elements for each employee type into five skill groups, as shown in table IV.1. IRS Examination and Collection officials agreed with our grouping of the job elements into those skill groups.

Table IV.1: Grouping of Critical Job Elements for Each Employee	Critical job elements								
Classification Into Five Skill Groups	Skill group	Revenue agent	Tax auditor	Revenue officer					
	How well employees manage their time and workload	Workload management	Inventory management	Time and workload management					
	How well employees analyze cases and determine proper course of action	Issue identification; fact finding	Preexamination analysis; tax law interpretation and application	Case decisions					
	How well employees process or work a case	Application of accounting and auditing principles; application of tax law	Examination techniques	Investigation and analysis					
	How well employees document their actions and conclusions	Written product	Preparation of workpapers and reports	Accounts maintenance					
	How well employees interact with the taxpayer	Customer relations	Taxpayer relations	Customer relations					

Tables IV.2 through IV.12 present the results of our analysis of narrative comments made by supervisors in our sample of enforcement employees. We analyzed two evaluations for each employee. In table IV.3 and table IV.4, we combined the data from the two evaluations into one record for each employee.

#### Table IV.2: Estimated Frequency of Comments on Customer Service, Revenue Production, and Efficiency in Evaluations of Employee Technical Skills

	Comment							
	Customer	Revenue						
Technical skill	service	production	Efficiency	Total				
Manage time and workload	1,455	2,863	20,135	24,453				
	[750 to	[1,868 to	[18,245 to	[22,065 to				
	2,161]	3,858]	22,026]	26,842]				
Analyze cases/determine	6,187	17,040	7,539	30,766				
proper course of action	[4,791 to	[14,762 to	[5,487 to	[2,6971 to				
	,583]	19,317]	9,592]	34,561]				
Process or work case	8,923	12,789	6,786	28,497				
	[7,168 to	[10,555 to	[4,591 to	[24,462 to				
	10,678]	15,022]	8,980]	32,533]				
Document actions and	1,736	734	3,554	6,023				
conclusions	[882 to	[267 to	[2,358 to	[4,492 to				
	2,590]	1,200]	4,750]	7,554]				
Total	18,301	33,425	38,014	89,739				
	[15,377 to 21,226]	[28,959 to 37,890]	[32,251 to 43,777]	[80,358 to 99,122]				

Note 1: Confidence intervals are bracketed.

Source: GAO analysis of enforcement employee evaluations for the 2-year period ending June 1998.

# Table IV.3: Estimated Frequency ofComments Related to RevenueProduction and Efficiency and CustomerService

	Comments	
		Confidence
Critical element reviewed	Percent	interval
Customer service only		
Revenue production and efficiency comments	26	22 to 30
Customer service comments	74	70 to 78
All critical elements		
Revenue production and efficiency comments	67	65 to 69
Customer service comments	33	31 to 35

Source: GAO analysis of enforcement employee evaluations for the 2-year period ending June 1998.

Table IV.4: Estimated Frequency of	
Employees With Narratives Who Had at	
Least One Customer Service Comment	
in the Customer Service Critical Job	Cust
Element	Com
	_

		Employ	ees	
		Confidence		Confidence
Customer service narrative	Number <sup>ª</sup>	interval	Percent	interval
Comment present	14,291	13,229 to15,353	89	84 to94
Comment not present	1,742	1,009 to 2,475	11	6 to16
Total with narrative	16,033		100	

<sup>a</sup>Total number of employees is 19,096.

Source: GAO analysis of enforcement employee evaluations for the 2-year period ending June 1998.

Table IV.5: Estimated Frequency of Employees With at Least One Comment on One or Both Evaluations That Would Support One or Both of the Elements in IRS' New Mission Statement

	Employees			
		Confidence		Confidence
Customer service narrative	Number	interval	Percent	interval
Comment present	13,667	12,563 to 14,771	72	66 to 78
Comment not present	5,429	4,325 to 6,533	28	23 to 34
Total	19,096		100	

Source: GAO analysis of enforcement employee evaluations for the 2-year period ending June 1998.

Table IV.6: Estimated Frequency of Employees With Evaluations Having Comments That Indicated the Employee Helps Taxpayers Understand and Meet Their Tax Responsibilities

		Employ	ees	
		Confidence		Confidence
Evaluation comment	Number <sup>a</sup>	interval	Percent	interval
Explained examination or collection				
process to taxpayer	10,074	8,871 to 11,278	53	46 to 59
Provided Publication 1 to taxpayer				
without explanation	2,391	1,866 to 2,916	13	10 to 15
Employee explained appeals rights				
to taxpayer	2,076	1,425 to 2,728	11	7 to 14
Looked for ways to improve				
taxpayer's future compliance	1,302	701 to 1,903	7	4 to 10
Checked taxpayer's understanding				
by asking questions or soliciting				
responses	818	343 to 1,293	4	2 to 7
Asked questions to identify taxpayer				
needs	526	101 to 951	3	1 to 5

<sup>a</sup>Total number of employees is 19,096.

Source: GAO analysis of enforcement employee evaluations for the 2-year period ending June 1998.

Table IV.7: Estimated Frequency of Employees With Evaluations Having			Employ	yees	
Comments That Indicated That			Confidence		Confidence
Employee Applies Tax Law With	Evaluation comment	Number <sup>ª</sup>	interval	Percent	interva
Integrity and Fairness	Balanced taxpayer's interest with				
	government interest	5,861	4,739 to 6,984	31	25 to 37
	Applied law objectively	2,749	1,865 to 3,632	14	10 to 19
	Considered variety of actions to try to				
	meet taxpayer's needs	1,226	645 to 1,807	6	3 to 9
	Took proactive action in favor				
	of taxpayer	1,209	620 to 1,798	6	3 to 9
	<sup>a</sup> Total number of employees is 19,096.				
Table IV.8: Estimated Frequency of			Employ	yees	
Employees With Evaluations Having Comments That Described the			Confidence	,	Confidence
Interpersonal Skills of Employee	Evaluation comment	Number <sup>ª</sup>		Percent	interva
	Listened to the taxpayer	7,222	6,056 to 8,389	38	32 to 44
		6 020	4,956 to 7,121	32	26 to 3
	Was courteous or tactful with taxpayer	0,039	4,300 10 7,121	32	20 10 31
	Responded quickly to taxpayer inquiries	,	3,056 to 5,008	21	
		,	, ,		16 to 26
	Responded quickly to taxpayer inquiries	4,032	, ,		
	Responded quickly to taxpayer inquiries Was well prepared and/or organized for	4,032	3,056 to 5,008	21	16 to 26 12 to 27 9 to 17
	Responded quickly to taxpayer inquiries Was well prepared and/or organized for taxpayer contact	4,032	3,056 to 5,008 2,262 to 4,058	21 17	16 to 26
	Responded quickly to taxpayer inquiries Was well prepared and/or organized for taxpayer contact Treated taxpayer fairly	4,032 3,160 2,484	3,056 to 5,008 2,262 to 4,058 1,671 to 3,297	21 17 13	16 to 26 12 to 27 9 to 17
	Responded quickly to taxpayer inquiries Was well prepared and/or organized for taxpayer contact Treated taxpayer fairly Treated taxpayer with respect	4,032 3,160 2,484 1,021	3,056 to 5,008 2,262 to 4,058 1,671 to 3,297 458 to 1,584	21 17 13 5	16 to 20 12 to 2 9 to 1 2 to 8
	Responded quickly to taxpayer inquiries Was well prepared and/or organized for taxpayer contact Treated taxpayer fairly Treated taxpayer with respect *Total number of employees is 19,906.	4,032 3,160 2,484 1,021	3,056 to 5,008 2,262 to 4,058 1,671 to 3,297 458 to 1,584 ons for the 2-year	21 17 13 5 period endir	16 to 20 12 to 2 9 to 1 2 to 8
Employees With Other Evaluation	Responded quickly to taxpayer inquiries Was well prepared and/or organized for taxpayer contact Treated taxpayer fairly Treated taxpayer with respect *Total number of employees is 19,906.	4,032 3,160 2,484 1,021	3,056 to 5,008 2,262 to 4,058 1,671 to 3,297 458 to 1,584 ons for the 2-year Employ	21 17 13 5 period endir	16 to 26 <u>12 to 2</u> 9 to 17 2 to 8 ng June 1998.
Table IV.9: Estimated Frequency of Employees With Other Evaluation Comments on Employee Interaction With Taxpayer	Responded quickly to taxpayer inquiries Was well prepared and/or organized for taxpayer contact Treated taxpayer fairly Treated taxpayer with respect <sup>®</sup> Total number of employees is 19,906. Source: GAO analysis of enforcement employ	4,032 3,160 2,484 1,021	3,056 to 5,008 2,262 to 4,058 1,671 to 3,297 458 to 1,584 ons for the 2-year	21 17 13 5 period endir	16 to 2 12 to 2 9 to 1 2 to

6,022	4,958 to 7,085	32
4,647	3,840 to 5,454	24
	,	6,022 4,958 to 7,085 4,647 3,840 to 5,454

<sup>a</sup>Total number of employees is 19,096.

Source: GAO analysis of enforcement employee evaluations for the 2-year period ending June 1998.

26 to 37

20 to 28

Table IV.10: Estimated Frequency of					
Employees Whose Files Indicated They			Employ		<u> </u>
Did Not Receive Some Features of the	Features of the evaluation		Confidence		Confidence
Current Evaluation Process	process	Number		Percent	interval
	Did not receive any narrative	8,725	7,522 to 9,928		39 to 52
	Did not receive midyear reviews	12,460	11,344 to 13,576		59 to 71
	Did not receive case review	5,817	4,696 to 6,938	30	24 to 36
	Did not receive field visit	12,628	11,483 to 13,773	8 66	60 to 72
	Source: GAO analysis of employee evalua	tions for the	2-year period endin	g June 1998	
Table IV.11: Estimated Frequency of Employees With Some Discussion of			Employ	/ees	
Customer Service on Their Progress			Confidence		Confidence
Reviews, Field Visits, or Case Reviews	Features of the evaluation process	Number		Percent	interval
	Midyear progress review	2,380	1,581 to 3,179	36	26 to 46
	Review of completed cases	3,092	2,167 to 4,018	23	17 to 30
				-	
	Supervisor field visit Source: GAO analysis of employee evalua	1,146	546 to 1,746	18	9 to 26
Table IV.12: Estimated Frequency of	Supervisor field visit	1,146	546 to 1,746 2-year period endin	18 g June 1998	9 to 26
Employees With Missing or Duplicate	Supervisor field visit	1,146	546 to 1,746 2-year period endin Employ	18 g June 1998	9 to 26
Employees With Missing or Duplicate Narratives in at Least One of Their	Supervisor field visit Source: GAO analysis of employee evalua	1,146	546 to 1,746 2-year period endin	18 g June 1998	9 to 26
Employees With Missing or Duplicate Narratives in at Least One of Their	Supervisor field visit	1,146 tions for the	546 to 1,746 2-year period endin Employ Confidence interval	18 g June 1998 ees	9 to 26
Employees With Missing or Duplicate Narratives in at Least One of Their	Supervisor field visit Source: GAO analysis of employee evalua	1,146 tions for the Number	546 to 1,746 2-year period endin Employ Confidence	18 g June 1998 ees Percent	9 to 26 Confidence interval
Employees With Missing or Duplicate	Supervisor field visit Source: GAO analysis of employee evalua Condition of the narrative No narrative in either evaluation	1,146 tions for the Number	546 to 1,746 2-year period endin Employ Confidence interval	18 g June 1998 ees Percent	9 to 26 Confidence interval
Employees With Missing or Duplicate Narratives in at Least One of Their	Supervisor field visit Source: GAO analysis of employee evalua Condition of the narrative No narrative in either evaluation No narrative in at least one evaluation	1,146 tions for the Number 1,948	546 to 1,746 2-year period endin Employ Confidence interval 1,238 to 2,659	18 g June 1998 ees Percent 10	9 to 26 Confidence interval 6 to 14
Employees With Missing or Duplicate Narratives in at Least One of Their	Supervisor field visit Source: GAO analysis of employee evalua Condition of the narrative No narrative in either evaluation No narrative in at least one	1,146 tions for the Number 1,948	546 to 1,746 2-year period endin Employ Confidence interval 1,238 to 2,659	18 g June 1998 ees Percent 10	9 to 26 Confidence interval 6 to 14 29 to 42
Employees With Missing or Duplicate Narratives in at Least One of Their	Supervisor field visit Source: GAO analysis of employee evalua Condition of the narrative No narrative in either evaluation No narrative in at least one evaluation Duplicate narrative in both	1,146 tions for the <b>Number</b> 1,948 6,776	546 to 1,746 2-year period endin Employ Confidence interval 1,238 to 2,659 5,622 to 7,931	18 g June 1998 ees Percent 10 35	9 to 26 Confidence interval 6 to 14 29 to 42
Employees With Missing or Duplicate Narratives in at Least One of Their	Supervisor field visit Source: GAO analysis of employee evalua Condition of the narrative No narrative in either evaluation No narrative in at least one evaluation Duplicate narrative in both evaluations	1,146 tions for the <b>Number</b> 1,948 6,776	546 to 1,746 2-year period endin Employ Confidence interval 1,238 to 2,659 5,622 to 7,931	18 g June 1998 ees Percent 10 35	9 to 26 Confidence interval 6 to 14 29 to 42
Employees With Missing or Duplicate Narratives in at Least One of Their	Supervisor field visit Source: GAO analysis of employee evalua Condition of the narrative No narrative in either evaluation No narrative in at least one evaluation Duplicate narrative in both evaluations No narrative for at least one critical	1,146 tions for the <b>Number</b> 1,948 6,776	546 to 1,746 2-year period endin Employ Confidence interval 1,238 to 2,659 5,622 to 7,931	18 g June 1998 ees Percent 10 35	9 to 26
Employees With Missing or Duplicate Narratives in at Least One of Their	Supervisor field visit Source: GAO analysis of employee evalua Condition of the narrative No narrative in either evaluation No narrative in at least one evaluation Duplicate narrative in both evaluations No narrative for at least one critical job element in at least one	1,146 tions for the <b>Number</b> 1,948 6,776 2,304	546 to 1,746 2-year period endin Employ Confidence interval 1,238 to 2,659 5,622 to 7,931 1,514 to 3,094	18 g June 1998 ees Percent 10 35 12	9 to 26
Employees With Missing or Duplicate Narratives in at Least One of Their	Supervisor field visit Source: GAO analysis of employee evalua Condition of the narrative No narrative in either evaluation No narrative in at least one evaluation Duplicate narrative in both evaluations No narrative for at least one critical job element in at least one evaluation	1,146 tions for the <b>Number</b> 1,948 6,776 2,304	546 to 1,746 2-year period endin Employ Confidence interval 1,238 to 2,659 5,622 to 7,931 1,514 to 3,094	18 g June 1998 ees Percent 10 35 12	9 to 26 Confidence interval 6 to 14

Note: Percentage does not total to 100 due to rounding.

Source: GAO analysis of employee evaluations for the 2-year period ending June 1998.

## Examples of Supervisors' Comments From Employee Evaluations

	This appendix provides examples of written comments by supervisors from evaluations of the enforcement employees reviewed for this report. The comments are grouped in two categories: (1) comments on revenue production and efficiency that reflect IRS' old mission statement and (2) comments on customer service behaviors that reflect IRS' new mission statement. At the beginning of each excerpt from an employee evaluation, we note which of the critical job elements the statements are from.
Comments That Reflect Revenue	The following illustrate comments that would appear to encourage and support revenue production and efficiency.
Production and Efficiency	Critical Job Element Category: Analyze Cases to Determine Course of Action
Ū	"Time spent, both in terms of hours applied and months in process, was on the high end of an acceptable range. Decisions need to be made in a more timely manner and weighed against the ultimate tax potential of the issues being developed."
	"You do not hesitate to use the full array of collection tools to resolve a case or move it along. Summonses, prompt assessments, levies, and seizures have all been frequently used with great success throughout the rating period You have maintained a vigorous program of appropriate enforcement with many seizures resulting in full payment and some others going to Chapter 11. These have included restaurants, an attorney's office, a bakery, a social club and several vehicles."
	Critical Job Element Category: Managed Time and Workload
	"You set clear, reasonable deadlines and follow-up on them promptly, usually with an appropriate collection tool rather than a phone call. Your success in that regard is referenced above. During the selection of cases for one entity review it was noted that 84% of your inventory was less than 5 months old. On another it was noted that only 4 of your cases had been assigned for longer than six months."
	Critical Job Element Category: How Well Employee Processed Case
	"On another case, she found that the taxpayers had no mortgage on their home, she dealt with the taxpayers and convinced them that they needed to take out a mortgage. They took out that mortgage and fullpayed the liability."
	Critical Job Element Category: Interaction With Taxpayers
	"Your case files show that you consistently demand full payment, warn T/Ps [taxpayers] of enforcement and document Publication 1. receipt. Taxpayers' rights are fully observed with respect to lien filing and final notice issuance before levy. During the year you have had frequent enforcement activity with BMF [Business Master File] cases The fact that so many of these led to full payment is indicative of your proper direction and refusal to

accept less. With many of these types of cases, effective customer relations means standing firmly behind your correct decisions and you have done that very well."

"[Employee name] does a very good job in developing pertinent information through the interview process. On several cases [employee name] was able to pick up subsequent and related returns, get agreement, collect deficiency and close returns out in a short time frame."

"Your attention to the aspects of this element has remained high. You continue to observe the rights of taxpayers by professionally demanding full payment and/or delinquent returns. You also continue to consistently explain and warn of enforcement actions, which you also document fully. You conduct yourself in a very businesslike way and demonstrate an industrious manner."

"Your personal contacts and discussions are conducted in a firm business-like and professional manner. The customer relation aspects of the -A- and -B- case examinations are significant. The examinations were conducted in a timely manner with documented efforts to maintain the forward momentum of the examinations. You applied good time saving techniques, conducted the majority of the audit at the taxpayer's place of business and, in general, conducted the examinations in a prompt and efficient manner. In both instances, you proposed significant adjustments as a result of your audit efforts, and secured the taxpayer's agreement and checks in full settlement of the resulting tax, which, again, was significant. Not only did you save the taxpayer from additional charges by collecting the tax on the spot, but you also supported the Servicewide objective of maintaining a high collectibility rate, thereby reducing costs of collecting taxes due."

### Comments That Reflect Customer Service

In contrast to the above comments that appear to support revenue production and efficiency, the following comments appear to support the type of customer service that is more reflective of IRS' new mission statement.

• Critical Job Element Category: Analyze Cases to Determine Course of Action

"You approach your audits in an objective manner and always consider the taxpayer's position on issues that are unagreed. You generally cite the tax law for each adjustment you make ....You document the taxpayer's position on unagreed issues and explain to them your position and the tax law's applications."

"You make a point to explain all the facts, apply the proper code section, regulations, and include numerous cases to support your position and conclusion. You are able to identify factual differences between your issues and those in court cases and rulings. You ensure taxpayer is in agreement as to the facts and the only disagreement is the question of the law."

#### • Critical Job Element Category: Interaction With Taxpayers

"You are open minded when dealing with your customers and willing to listen to their point of view as well as other information they may provide prior to making case decisions. Overall the case decisions you have made as well as the information you share have been presented in a professional and understandable manner."

"You have a difficult inventory, inhabited by difficult taxpayers and even more difficult exasperating representatives. In spite of this, you handled all of your customers well. You were extremely fair and did an excellent job in balancing the rights of your taxpayers with the protection of the interests and revenue of the Service . . . . You projected an excellent image of the Service."

"You have displayed a very helpful and courteous attitude towards taxpayers and have demonstrated that you are willing to take every step possible to ensure that the Service is represented to the public in the best possible light. You treat everyone you come into contact with both within the Service and outside of the Service, in a respectful manner, which not only enhances agreed cases but also contributes in a significant way to positive customer relations. Overall you are very good at securing cooperation during the course of examinations, thus facilitating case closings and demonstrating skill in explaining findings and conclusions with technical competence, while also effectively listening and considering the taxpayer's point of view . . . In your discussions with taxpayers or their representatives, you will always disclose all facts and will never misrepresent the Service policies or interpretations of case law. You carefully listen to the opposing view and will tell the taxpayer that you need to research further and will get back to him in an expeditious manner. You employ a tactful manner in discussions of controversial tax issues while at the same time demonstrating your technical knowledge, always in attempting to resolve cases at the lowest possible level."

### Data on Field Visits, Case Reviews, and **Midyear Progress Reviews**

This appendix provides the results of our review of IRS enforcement employee evaluations to determine how often supervisors used various features of the evaluation process to support their written evaluations and the extent to which supervisors addressed customer service when using them.

Table VI.1: Estimated Frequency of Summary category **Evaluation Files Supported by Field** Employees with customer Visits, Case Reviews, and Midyear **Employees with evaluations** service discussions **Progress Reviews and the Number of** supported by the feature Field Visits, Case Reviews, and Midyear Features used to documented by the feature Number Percent **Progress Reviews Discussing Customer** support evaluations Number Service 6,468 34 Field visits or sit-ins 35 Midyear progress reviews 6,636 Case reviews 13,279 70

Source: GAO analysis of enforcement employee evaluations for the 2-year period ending June 1998.

Percent

82

65

77

5,321

4,256

10,186

## Results of Survey to Determine How IRS Supervisors Allocate Their Time

This appendix provides data on the results of our survey of 30 supervisors selected by IRS in 3 district offices (see table VII.1) and examination and collection division chiefs in all 33 IRS district offices (see table VII.2). As shown in the tables, both supervisors and division chiefs agree that supervisors, the immediate managers of frontline enforcement employees, spend little time on field visits and a significant amount of time on clerical, administrative, and collateral duties.

#### Table VII.1: Information Received From Supervisors on Their Time Allocation During a Typical Month

Activity	Average percent of time spent in an average month
Performance evaluation activities	
Field visits	5
Case reviews	12
Employee evaluations (annual, midyear progress reviews)	8
Subtotal	25
Clerical and administrative activities	
Clerical activities	9
Other administrative and collateral duties	20
Subtotal	29
Other activities	
Workload/inventory reviews	7
Review of employee time charges	2
Responding to employee questions	14
Group meetings	3
Closing conferences	2
Taxpayer meetings	4
Continuing education for group manager	2
Training provided to employees	4
Leave	8
Subtotal	46
Total	100

Source: Interviews with 30 supervisors from the Northern California, Kansas-Missouri, and Georgia District Offices.

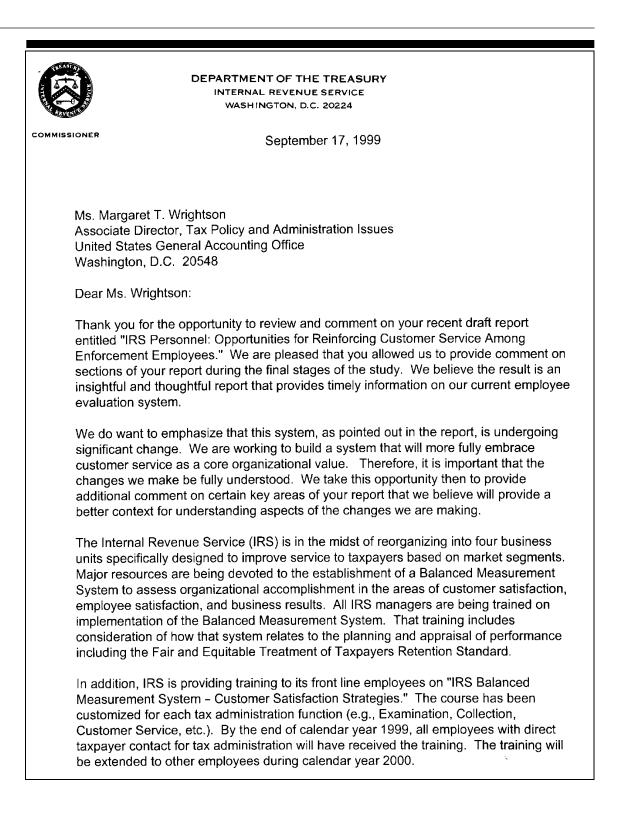
# Table VII.2: Information Received FromDistrict Offices on Supervisors' TimeAllocation During a Typical Month

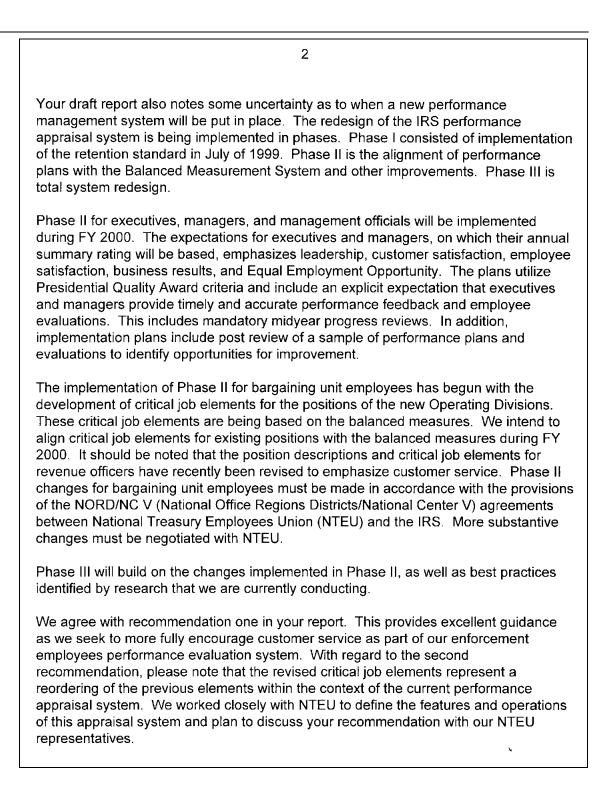
	Average percent of time
Activity	spent in an average month
Performance evaluation activities	
Field visits	7
Case reviews	12
Employee evaluations (annual, midyear progress reviews)	9
Subtotal	28
Clerical and administrative activities	
Clerical activities	6
Other administrative and collateral duties	12
Subtotal	18
Other Activities	
Workload/inventory reviews	11
Review of employee time charges	3
Responding to employee questions	14
Group meetings	5
Closing conferences	3
Taxpayer meetings	5
Continuing education for group manager	2
Training provided to employees	4
Leave	8
Subtotal	55
Total	101

Note: Percentages do not sum to 100 due to rounding.

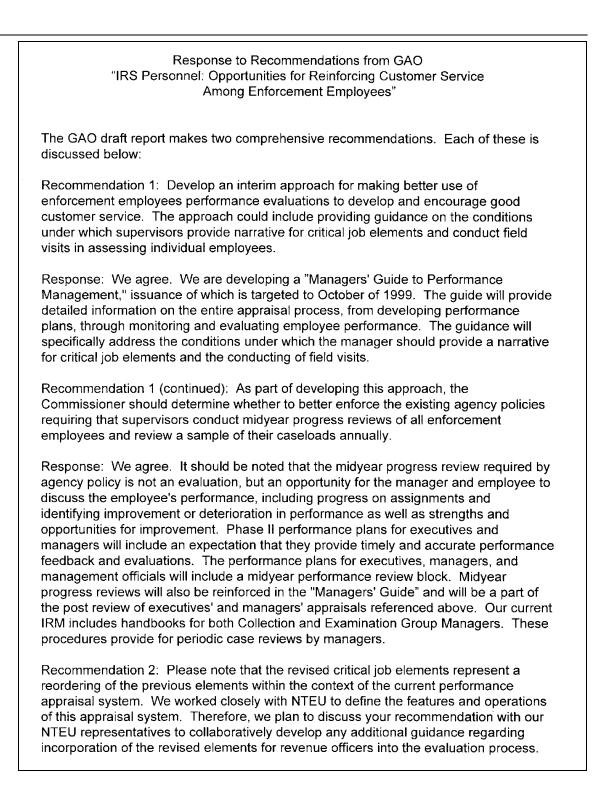
Source: Survey sent to the Examination and Collection division chiefs in all 33 IRS district offices.

## **Comments From the Internal Revenue Service**





3 We are committed to the changes taking place here at the IRS. They are historical, and, we have no doubt, involve many challenges. But, as our Mission Statement declares, we will provide America's taxpayers top quality service. As we have pointed out, everything from our new organizational structure to our balanced measures will be customer focused. This includes the assurance that our evaluation process for enforcement employees, managers, and executives fully reflects this customer focus. Sincerely, Charles Rossolti Enclosure



2 Also, all managers and employees will receive requisite training on the implementation of the Balanced Measurement System. This Balanced Measurement System is to assess organizational accomplishments in the areas of customer satisfaction, employee satisfaction, and business results.

## GAO Contacts and Staff Acknowledgments

GAO Contacts	Margaret T. Wrightson (202) 512-3516 Ralph T. Block (415) 904-2000
Acknowledgments	In addition to those named above, Wendy Ahmed, Robert V. Arcenia, Benjamin Douglas, Suzy Foster, Ronald J. Heisterkamp, Sidney H. Schwartz, Sam Scrutchins, Jonda Van Pelt, and John N. Zugar made key contributions to this report.

#### **Ordering Information**

The first copy of each GAO report and testimony is free. Additional copies are \$2 each. Orders should be sent to the following address, accompanied by a check or money order made out to the Superintendent of Documents, when necessary. VISA and MasterCard credit cards are accepted, also. Orders for 100 or more copies to be mailed to a single address are discounted 25 percent.

Order by mail:

U.S. General Accounting Office P.O. Box 37050 Washington, DC 20013

or visit:

Room 1100 700 4<sup>th</sup> St. NW (corner of 4<sup>th</sup> and G Sts. NW) U.S. General Accounting Office Washington, DC

Orders may also be placed by calling (202) 512-6000 or by using fax number (202) 512-6061, or TDD (202) 512-2537.

Each day, GAO issues a list of newly available reports and testimony. To receive facsimile copies of the daily list or any list from the past 30 days, please call (202) 512-6000 using a touchtone phone. A recorded menu will provide information on how to obtain these lists.

For information on how to access GAO reports on the INTERNET, send e-mail message with "info" in the body to:

info@www.gao.gov

or visit GAO's World Wide Web Home Page at:

http://www.gao.gov



### United States General Accounting Office Washington, D.C. 20548-0001

Official Business Penalty for Private Use \$300

**Address Correction Requested** 

Bulk Rate Postage & Fees Paid GAO Permit No. G100

